# Senate Committee on Education Interim Charge

## **Committee Requests**

## I. Definition of Multiple Disabilities

## Code of Federal Regulations (CFR) §300.8 Child with a disability

- (c) *Definitions of disability terms.* The terms used in this definition of a child with a disability are defined as follows:
  - (7) Multiple disabilities means concomitant impairments (such as mental retardation-blindness or mental retardation-orthopedic impairment), the combination of which causes such severe educational needs that they cannot be accommodated in special education programs solely for one of the impairments. Multiple disabilities does not include deaf-blindness.

### Texas Administrative Code §89.1040 Eligibility Criteria

- (c) Eligibility definitions.
  - (6) Multiple disabilities.
    - (A) A student with multiple disabilities is one who has been determined to meet the criteria for multiple disabilities as stated in 34 CFR, §300.8(c)(7). In meeting the criteria stated in 34 CFR, §300.8(c)(7), a student with multiple disabilities is one who has a combination of disabilities defined in this section and who meets all of the following conditions:
      - (i) the student's disability is expected to continue indefinitely; and
      - (ii) the disabilities severely impair performance in two or more of the following areas:
        - (I) psychomotor skills;
        - (II) self-care skills;
        - (III) communication;
        - (IV) social and emotional development; or
        - (V) cognition.
    - (B) Students who have more than one of the disabilities defined in this section but who do not meet the criteria in subparagraph (A) of this paragraph shall not be classified or reported as having multiple disabilities.

# II. Number of Students Meeting Mental Retardation Eligibility Criteria

- Primary disability: 28,283 (5.94% of all students with disabilities)
- Secondary disability: 4,783
- Tertiary disability: 906

Source: 2007-08 Public Education Information Management System Fall Snapshot

## **III.** Students Residing in Nursing Homes

The following data reflect the number of children (under age 22) residing in a nursing facility at the end of each fiscal year (and mid year for fiscal year 08). These are aggregate data for the state:

Year	Data collection date	# of students
FY 02	Aug 02 data	234
FY 03	Aug 03 data	216
FY 04	Aug 04 data	215
FY 05	Aug 05 data	207
FY 06	Aug 06 data	168
FY 07	Aug 07 data	131
	Feb 08 data /ear data (Aug 07 – Feb 08)	112*

Source: data supplied by the Health and Human Services Commission/Department of Aging and Disability Service; a downward trend in data is noteworthy; annual data specifically regarding children no longer residing in nursing homes is unavailable.

## IV. Number of Students with or without disabilities sent to Alternative Education Program (AEP)

# (See attachment IV)

The data in the attachment reflects the number of incidents and is a duplicative count.

# V. Discipline Support Services Description and Number of Students with and without disabilities in mandatory verses discretionary placement

# (See Attachment V)

The data in the attachment reflects the number of incidents and is a duplicative count.

Under the Individuals with Disabilities Education Act (IDEA 2004), a free appropriate public education (FAPE) must be made available to all children with disabilities between the ages of 3 and 21, inclusive, including children who have been suspended or expelled from school, as provided in 34 CFR §300.530(d). Therefore, students with disabilities removed from their current placements through suspension or expulsion must continue to receive educational services so as to enable them to continue to participate in the general education curriculum, although in another setting, and to progress toward meeting their Individualized Education Program (IEP) goals.

# **Discipline Procedures**

# §300.530 Authority of school personnel.

- (d) Services.
  - (1) A child with a disability who is removed from the child's current placement pursuant to paragraphs (c), or (g) of this section must—
    - (i) Continue to receive educational services, as provided in § 300.101(a), so as to enable the child to continue to participate in the general education curriculum, although in another setting, and to progress toward meeting the goals set out in the child's IEP; and
    - (ii) Receive, as appropriate, a functional behavioral assessment, and behavioral intervention services and modifications, that are designed to address the behavior violation so that it does not recur.
  - (2) The services required by paragraph (d)(1), (d)(3), (d)(4), and (d)(5) of this section may be provided in an interim alternative educational setting.
  - (3) A public agency is only required to provide services during periods of removal to a child with a disability who has been removed from his or her current placement for 10 school days or less in that school year, if it provides services to a child without disabilities who is similarly removed.
  - (4) After a child with a disability has been removed from his or her current placement for 10 school days in the same school year, if the current removal is for not more than 10 consecutive school days and is not a change of placement under § 300.536, school personnel, in consultation with at least one of the child's teachers, determine the extent to which services are needed, as provided in § 300.101(a), so as to enable the child to continue to

participate in the general education curriculum, although in another setting, and to progress toward meeting the goals set out in the child's IEP.

(5) If the removal is a change of placement under § 300.536, the child's IEP Team determines appropriate services under paragraph (d)(1) of this section

## §37.004. Placement of Students with Disabilities

- (a) The placement of a student with a disability who receives special education services may be made only by a duly constituted admission, review, and dismissal committee.
- (b) Any disciplinary action regarding a student with a disability who receives special education services that would constitute a change in placement under federal law may be taken only after the student's admission, review, and dismissal committee conducts a manifestation determination review under 20 U.S.C. Section 1415(k)(4) and its subsequent amendments. Any disciplinary action regarding the student shall be determined in accordance with federal law and regulations, including laws or regulations requiring the provision of:
  - (1) functional behavioral assessments;
  - (2) positive behavioral interventions, strategies, and supports;
  - (3) behavioral intervention plans; and
  - (4) the manifestation determination review.
- (c) A student with a disability who receives special education services may not be placed in alternative education programs solely for educational purposes.
- (d) A teacher in an alternative education program under Section 37.008 who has a special education assignment must hold an appropriate certificate or permit for that assignment.

# VI. Special Education by Instructional Arrangement

## (See Attachment VI)

# VII. Special Education Students Population by District Type

## (See Attachment VII)

## **District Type Classifications 2006-07**

**Major Urban** (10). A district is classified as major urban if: (a) it is located in a county with a population of at least 725,000; (b) its enrollment is the largest in the county or at least 75 percent of the largest district enrollment in the county; and (c) at least 35 percent of enrolled students are economically disadvantaged. A student is reported as economically disadvantaged if he or she is:

- eligible for free or reduced-price meals under the National School Lunch and Child Nutrition Program;
- from a family with annual income at or below the federal poverty line;
- eligible for Temporary Assistance to Needy Families or other public assistance;
- a recipient of a Pell Grant or comparable state program of need-based financial assistance;
- eligible for programs assisted under Title II of the Job Training Partnership Act; or
- eligible for benefits under the Food Stamp Act of 1977.

Austin ISD (227901) is in Travis County, which has a population of 943,726. Austin ISD's enrollment of 81,917 students is the largest enrollment in the county, and at least 35 percent of the enrolled students are economically disadvantaged.

**Major Suburban** (78). A district is classified as major suburban if: (a) it does not meet the criteria for classification as major urban; (b) it is contiguous to a major urban district; and (c) its enrollment is at least three percent that of the contiguous major urban district or at least 4,500 students. A district also is classified as major suburban if: (a) it does not meet the criteria for classification as major urban; (b) it is not contiguous to a major urban district; and (d) its enrollment is at least 15 percent that of the nearest major urban district in the county or at least 4,500 students.

Castleberry ISD (220917) is in Tarrant County, which has a population of 1,690,517, but it does not meet the criteria for classification as major urban. Castleberry ISD is contiguous to Fort Worth ISD, a major urban district, and its enrollment of 3,322 students is greater than 3 percent that of Fort Worth ISD.

Goose Creek CISD (101911) is in Harris County, which has a population of 3,899,122 and contains at least one district classified as major urban. Goose Creek

CISD does not meet the criteria for classification as major urban, nor is it contiguous to a major urban district. Although Goose Creek CISD's enrollment of 20,157 students is less than 15 percent that of Houston ISD, the nearest major urban district in Harris County, it exceeds 4,500 students.

**Other Central City** (40). A district is classified as other central city if: (a) it does not meet the criteria for classification in either of the previous subcategories; (b) it is not contiguous to a major urban district; (c) it is located in a county with a population of between 100,000 and 724,999; and (d) its enrollment is the largest in the county or at least 75 percent of the largest district enrollment in the county.

Brownsville ISD (031901) is in Cameron County, which has a population of 395,161. Brownsville ISD does not meet the criteria for classification in either of the previous subcategories, and it is not contiguous to a major urban district. Brownsville ISD's enrollment of 48,284 students is the largest in the county.

McAllen ISD (108906) is in Hidalgo County, which has a population of 723,433. McAllen ISD does not meet the criteria for classification in either of the previous subcategories, and it is not contiguous to a major urban district. Although McAllen ISD's enrollment of 24,558 students is not the largest in the county, it is greater than 75 percent of the largest district enrollment in the county.

**Other Central City Suburban** (152). A district is classified as other central city suburban if: (a) it does not meet the criteria for classification in any of the previous subcategories; (b) it is located in a county with a population of between 100,000 and 724,999; and (c) its enrollment is at least 15 percent of the largest district enrollment in the county. A district also is other central city suburban if: (a) it does not meet the criteria for classification in any of the previous subcategories; (b) it is contiguous to an other central city district; (c) its enrollment is greater than three percent that of the contiguous other central city district; and (d) its enrollment exceeds the median district enrollment of 743 students for the state.

Harlingen CISD (031903) is in Cameron County, which has a population of 395,161. Harlingen CISD does not meet the criteria for classification in any of the previous subcategories. Its enrollment of 17,608 students is greater than 15 percent of the largest district enrollment in the county.

Port Arthur ISD (123907) is in Jefferson County, which has a population of 245,277. Port Arthur ISD does not meet the criteria for classification in any of the previous subcategories. Port Arthur ISD is contiguous to Beaumont ISD, an other central city district that also is the largest district in the county. Port Arthur ISD's enrollment of 9,263 students is greater than 3 percent that of Beaumont ISD and exceeds the median district enrollment for the state of 743 students.

**Independent Town** (70). A district is classified as independent town if: (a) it does not meet the criteria for classification in any of the previous subcategories; (b) it is located in a county with a population of 25,000 to 99,999; and (c) its enrollment is the largest in the county or greater than 75 percent of the largest district enrollment in the county.

Victoria ISD (235902) is in Victoria County, which has a population of 86,756. Victoria ISD does not meet the criteria for classification in any of the previous subcategories. Its enrollment of 13,745 students is the largest in the county.

Winnsboro ISD (250907) is in Wood County, which has a population of 42,559. Winnsboro ISD does not meet the criteria for classification in any of the previous subcategories. Its enrollment of 1,443 students is greater than 75 percent of the largest district enrollment in the county

**Non-Metropolitan: Fast Growing** (22). A district is classified as non-metropolitan: fast growing if: (a) it does not meet the criteria for classification in any of the previous subcategories; (b) it has an enrollment of at least 300 students; and (c) its enrollment has increased by at least 20 percent over the past five years.

China Spring ISD (161920) is in McLennan County, which has a population of 225,027. China Spring ISD does not meet the criteria for classification in any of the previous subcategories. China Spring ISD has an enrollment of 2,068 students, and its enrollment has increased by more than 20 percent over the past five years.

**Non-Metropolitan: Stable** (229). A district is classified as non-metropolitan: stable if: (a) it does not meet the criteria for classification in any of the previous subcategories; and (b) its enrollment exceeds the median district enrollment for the state.

Snyder ISD (208902) is in Scurry County, which has a population of 15,886. Snyder ISD does not meet the criteria for classification in any of the previous subcategories. Its enrollment of 2,590 students exceeds the median district enrollment for the state of 743 students.

**Rural** (430). A district is classified as rural if it does not meet the criteria for classification in any of the previous subcategories. A rural district has either: (a) an enrollment of between 300 and the median district enrollment for the state and an enrollment growth rate over the past five years of less than 20 percent; or (b) an enrollment of less than 300 students.

Valley View ISD (049903) is in Cooke County, which has a population of 40,372. Valley View ISD has an enrollment of 669 students and an enrollment growth rate over the past five years of less than 20 percent.

Dew ISD (081906) is in Freestone County, which has a population of 19,551. Although Dew ISD has an enrollment growth rate over the past five years of more than 20 percent, its current enrollment is only 157 students.

**Charter School Districts** (191). Charter school districts are open-enrollment school districts chartered by the State Board of Education. Established by the Texas Legislature in 1995 to promote local initiative, charter school districts are subject to fewer regulations than other public school districts. Generally, charter school districts are subject to laws and rules that ensure fiscal and academic accountability but that do not unduly regulate instructional methods or pedagogical innovation. Like other public school districts, charter school districts are monitored and accredited under the statewide testing and accountability system. George I.

Sanchez Charter School (101804) is in Harris County, which has a population of 3,899,122, and the charter district has an enrollment of 590 students

## VIII. Dispute Resolution Data by State, Senatorial District, and School District

## (See Attachment VIII)

The Texas Education Agency provides three dispute resolution services to resolve conflicts between parents or third parties and local education agencies (LEAs). The following tables provide information for formal complaints, mediation sessions, and due process hearings that were filed and completed in Texas during the fiscal year 2006-07. The data are aggregated at the state level and then disaggregated by senatorial district and LEA.

Some LEAs are located geographically in more than one senatorial district. In order to provide accurate data for each senatorial district, these LEAs appear in each senatorial district in which they at least partially reside. In the state-level totals, however, each LEA is counted only once. LEAs having no state-level, dispute resolution data for FY 2006-07 are omitted from the respective senatorial district data.

Complaints resolution data are compiled in the table below highlighted in yellow. The mediation session data are compiled in the table highlighted in green, and the due process hearing data are highlighted in blue. The state and senatorial district totals are included at the bottom of each table for reference.

Column 1(a) represents the total number of written special education complaints filed by parents or third parties against LEAs during FY 2006-07. Percentages are provided for comparison to state and senatorial district totals. Columns 1(b) and 1(c) are based on the total number of complaints filed [1(a)]. In the complaints table, columns 1(e), 1(f), 1(h), and 1(i) percentages are based on the complaints that were investigated [1(d)]. Percentages in columns 1(d) and 1(g) are based on the total number of complaints that met federal requirements and thus, were eligible to investigate [1(c)]. Column 1(g) is the total number of eligible complaints that were placed in abeyance pending due process hearings or federal guidance. Column 2(a) represents the total number of requests for special education mediations by parents and LEAs during the FY 2006-07. The percentage of sessions held [2(b)] is based on the total sessions held [2(b)].

Column 3(a) represents the total requests for special education due process hearings (DPH) filed during the FY 2006-07. The percentage in column 3(b) is based on the total DPH requests filed [3(a)] and represents the total requests that were either dismissed without merit or due to resolution agreement. Column 3(c) represents the total number of hearings that were completed with a decision by the hearing officer. The percentage in column 3(c) is based on the total number of hearing requests filed [3(a)]. Column 3(d) represents the total number of decisions ordered against the LEA and the percentage in this column is based on the total hearings adjudicated [3(c)]. Percentages in columns 3(e) and 3(f) are both based on the total number of hearings adjudicated [3(c)]

The data source for 2006-2007 dispute resolution tables is the Texas Education Agency's Special Education Correspondence and Dispute Resolution Management System (CDRMS).

## IX. Post School Results

The importance of measuring post school outcomes has been a priority in Texas for several years. In 1990, the TEA began a Special Education Effectiveness Study. The coordination of this project was decentralized to Education Service Center (ESC) Region 11 in 1995.

The following data were taken from the survey conducted by ESC 11 in the spring of 2008. A random stratified sample of students with disabilities who graduated in 2006 were identified to respond to the survey.

The % of youth who had IEPs and were no longer in secondary school, and had been competitively employed or enrolled in postsecondary school or both, within one year of leaving high school: 82%.

Enrolled & Employed	536	39%
Enrolled	206	15%
Employed	389	28%
Neither	250	18%
Total	1381	100%

Since leaving high school, most respondents (39%) have been both enrolled in post secondary training, technical school, community college or university and been competitively employed. The second most common situation, representing 28% of respondents, includes not being enrolled but being employed. Eighteen percent reported they were neither enrolled nor employed and 15% reported they were enrolled but not employed. It is clear that more respondents have been employed (67%), regardless of their enrollment status. Fifty-four percent have been enrolled in postsecondary training, technical school, community college or university, regardless of their employment status.

Of the respondents that worked/work, the overwhelming majority report being employed by the community. Most respondents who have been employed worked/work at least 35 hours a week and were/are paid minimum wage. When the respondents who were/are not employed were asked why they have not been or are not employed, 83% reported, "Don't know."

After high school, the majority of respondents who enrolled in school entered a 2year community college and were/are enrolled full-time. Just over 26% of respondents contacted the disability services department. Seventeen percent of respondents contacted an adult service agency, the most common being the Department of Assistive and Rehabilitative Services. Eighty-three percent of respondents live with their parents or guardian and 12% live in an apartment or house alone. Sixty percent report having health insurance or having a driver's license – each being exclusive of the other. Nearly two-thirds of respondents are actively using bank services. The most common activities include spending time with friends, watching TV, using the computer, or exercising.

# X. Assistive Technology (AT): Requirements to Allow Students to Take Equipment Home

The ARD committee must consider whether the student needs AT in the home as part of the IEP. (Refer to CFR §300.105 below)

Districts should have guidelines in place regarding information for parents that addresses the following:

- parent responsibilities for proper use and maintenance of AT;
- how parents report problems and concerns; and
- how parents use AT to support instruction

Challenges/Concerns for districts

- Training parents in proper care and use of equipment;
- Supervision when using equipment at home;
- Parents request different technology applications for home use;
- Liability for loss/damage; and
- Timely delivery of accessible instructional material

## §300.105 Assistive Technology.

- (a) Each public agency must ensure that assistive technology devices or assistive technology services, or both, as those terms are defined in §§300.5 and 300.6, respectively, are made available to a child with a disability if required as a part of the child's—
  - (1) Special education under § 300.36;
  - (2) Related services under § 300.34; or
  - (3) Supplementary aids and services under §§ 300.38 and 300.114(a)(2)(ii).
- (b) On a case-by-case basis, the use of school-purchased assistive technology devices in a child's home or in other settings is required if the child's IEP Team determines that the child needs access to those devices in order to receive FAPE.

Region	District	Disc Action		SE#	NSE#
19	CANUTILLO ISD (071907)	DAEP PLACEMENT		15	72
			Total for CANUTILLO ISD (071907)	15	72
	CLINT ISD (071901)	DAEP PLACEMENT		19	107
		EXPULSION TO A DAEP		0	*
		EXPULSION TO A JJAEP		0	*
			Total for CLINT ISD (071901)	19	110
	EL PASO ISD (071902)	DAEP PLACEMENT		357	2,250
		EXPULSION TO A DAEP		*	*
		EXPULSION TO A JJAEP		*	*
			Total for EL PASO ISD (071902)	377	2,321
	FABENS ISD (071903)	DAEP PLACEMENT		8	12
			Total for FABENS ISD (071903)	8	12
	SAN ELIZARIO ISD (071904)	DAEP PLACEMENT		11	*
		EXPULSION TO A JJAEP		0	*
			Total for SAN ELIZARIO ISD (071904)	11	125
	SOCORRO ISD (071909)	DAEP PLACEMENT		103	554
		EXPULSION TO A DAEP		*	*
		EXPULSION TO A JJAEP		*	*
			Total for SOCORRO ISD (071909)	107	571
	TORNILLO ISD (071908)	DAEP PLACEMENT		6	21
		-	Total for TORNILLO ISD (071908)	6	21
	YSLETA ISD (071905)	DAEP PLACEMENT		93	*
	, ,	EXPULSION TO A DAEP		0	*
	·	·	Total for YSLETA ISD (071905)	93	430
			Total for 19	636	3,662
Grand Tot	al			636	3,662

Region	District	Disc Action	SE#	NSE#
18	ALPINE ISD (022901)	DAEP PLACEMENT	20	48
		Total for ALPINE ISD (022901)	20	48
	ANDREWS ISD (002901)	DAEP PLACEMENT	20	52
		Total for ANDREWS ISD (002901)	20	52
	BALMORHEA ISD (195902)	DAEP PLACEMENT	0	*
		Total for BALMORHEA ISD (195902)	0	*
	BIG SPRING ISD (114901)	DAEP PLACEMENT	28	112
		Total for BIG SPRING ISD (114901)	28	112
	COAHOMA ISD (114902)	DAEP PLACEMENT	*	12
		Total for COAHOMA ISD (114902)	*	12
	CRANE ISD (052901)	DAEP PLACEMENT	0	5
		Total for CRANE ISD (052901)	0	5
	CULBERSON COUNTY-ALLAMOORE ISD (055901)	DAEP PLACEMENT	*	9
		Total for CULBERSON COUNTY-ALLAMOORE ISD (055901)	*	9
	ECTOR COUNTY ISD (068901)	DAEP PLACEMENT	164	629
		EXPULSION TO A DAEP	9	6
		Total for ECTOR COUNTY ISD (068901)	173	635
	FORSAN ISD (114904)	DAEP PLACEMENT	7	14
		Total for FORSAN ISD (114904)	7	14
	FORT STOCKTON ISD (186902)	DAEP PLACEMENT	5	31
		Total for FORT STOCKTON ISD (186902)	5	31
	FT DAVIS ISD (122901)	DAEP PLACEMENT	*	*
		Total for FT DAVIS ISD (122901)	*	*
	GLASSCOCK COUNTY ISD (087901)	DAEP PLACEMENT	0	*
		Total for GLASSCOCK COUNTY ISD (087901)	0	*
	GREENWOOD ISD (165902)	DAEP PLACEMENT	*	10
		Total for GREENWOOD ISD (165902)	*	10
	IRAAN-SHEFFIELD ISD (186903)	DAEP PLACEMENT	*	5
		EXPULSION TO A DAEP	*	0
		Total for IRAAN-SHEFFIELD ISD (186903)	*	5
	KERMIT ISD (248901)	DAEP PLACEMENT	6	17
		Total for KERMIT ISD (248901)	6	17
	MARFA ISD (189901)	DAEP PLACEMENT	*	9
		Total for MARFA ISD (189901)	*	9
	MCCAMEY ISD (231901)	DAEP PLACEMENT	*	*
		Total for MCCAMEY ISD (231901)	*	*
	MIDLAND ISD (165901)	DAEP PLACEMENT	255	2,299
		EXPULSION TO A DAEP	16	53

#### Total for MIDLAND ISD (165901) 271 2,352

Dogion	District	Disc Action	SE#	NSE#
Region			SE#	NSE#
18	MONAHANS-WICKETT-PYOTE ISD (238902)	DAEP PLACEMENT	6	*
		EXPULSION TO A DAEP	0	*
		Total for MONAHANS-WICKETT-PYOTE ISD (238902)	6	11
	PECOS-BARSTOW-TOYAH ISD (195901)	DAEP PLACEMENT	25	80
		Total for PECOS-BARSTOW-TOYAH ISD (195901)	25	80
	PRESIDIO ISD (189902)	DAEP PLACEMENT	*	9
		EXPULSION TO A DAEP	*	0
		Total for PRESIDIO ISD (189902)	*	9
	RANKIN ISD (231902)	DAEP PLACEMENT	*	0
		Total for RANKIN ISD (231902)	*	0
	REAGAN COUNTY ISD (192901)	DAEP PLACEMENT	0	*
		Total for REAGAN COUNTY ISD (192901)	0	*
	STANTON ISD (156902)	DAEP PLACEMENT	0	*
		Total for STANTON ISD (156902)	0	*
	TERLINGUA CSD (022004)	DAEP PLACEMENT	*	8
		Total for TERLINGUA CSD (022004)	*	8
	TERRELL COUNTY ISD (222901)	DAEP PLACEMENT	0	*
		Total for TERRELL COUNTY ISD (222901)	0	*
		Total for 18	578	3,433
Grand To	tal		578	3,433
				2,.30

Region	District	Disc Action		SE#	NSE#
17	ABERNATHY ISD (095901)	DAEP PLACEMENT		0	12
			Total for ABERNATHY ISD (095901)	0	12
	AMHERST ISD (140901)	DAEP PLACEMENT		0	10
			Total for AMHERST ISD (140901)	0	10
	ANTON ISD (110901)	DAEP PLACEMENT		*	*
			Total for ANTON ISD (110901)	*	*
	BROWNFIELD ISD (223901)	DAEP PLACEMENT		21	58
			Total for BROWNFIELD ISD (223901)	21	58
	COTTON CENTER ISD (095902)	DAEP PLACEMENT		*	*
			Total for COTTON CENTER ISD (095902)	*	*
	CROSBYTON CISD (054901)	DAEP PLACEMENT		*	*
			Total for CROSBYTON CISD (054901)	*	*
	DENVER CITY ISD (251901)	DAEP PLACEMENT		9	57
			Total for DENVER CITY ISD (251901)	9	57
	FLOYDADA ISD (077901)	DAEP PLACEMENT		6	32
			Total for FLOYDADA ISD (077901)	6	32
	FRENSHIP ISD (152907)	DAEP PLACEMENT		*	*
		EXPULSION TO A JJAEP		*	*
			Total for FRENSHIP ISD (152907)	59	123
	HALE CENTER ISD (095903)	DAEP PLACEMENT		*	*
			Total for HALE CENTER ISD (095903)	*	*
	IDALOU ISD (152910)	DAEP PLACEMENT		*	*
		EXPULSION TO A JJAEP		*	*
			Total for IDALOU ISD (152910)	*	6
	JAYTON-GIRARD ISD (132902)	DAEP PLACEMENT		*	*
		EXPULSION TO A DAEP		*	*
			Total for JAYTON-GIRARD ISD (132902)	*	*
	KLONDIKE ISD (058905)	DAEP PLACEMENT		0	*
	1		Total for KLONDIKE ISD (058905)	0	*
	LAMESA ISD (058906)	DAEP PLACEMENT		26	87
	1		Total for LAMESA ISD (058906)	26	87
	LEVELLAND ISD (110902)	DAEP PLACEMENT		*	*
		EXPULSION TO A DAEP		*	*
	1		Total for LEVELLAND ISD (110902)	23	54
	LITTLEFIELD ISD (140904)	DAEP PLACEMENT		20	67
	1		Total for LITTLEFIELD ISD (140904)	20	67
	LOCKNEY ISD (077902)	DAEP PLACEMENT		*	*
			Total for LOCKNEY ISD (077902)	*	*

Region	District	Disc Action	SE#	NSE#
17	LORENZO ISD (054902)	DAEP PLACEMENT	*	*
	· · · ·	Total for LORENZO ISD (054902)	*	*
	LUBBOCK ISD (152901)	DAEP PLACEMENT	274	648
	, , , , , , , , , , , , , , , , , , ,	EXPULSION TO A JJAEP	17	44
	÷	Total for LUBBOCK ISD (152901)	291	692
	LUBBOCK-COOPER ISD (152906)	DAEP PLACEMENT	*	45
		EXPULSION TO A JJAEP	*	6
		Total for LUBBOCK-COOPER ISD (152906)	41	51
	MORTON ISD (040901)	DAEP PLACEMENT	12	19
		Total for MORTON ISD (040901)	12	19
	MOTLEY COUNTY ISD (173901)	DAEP PLACEMENT	0	*
		Total for MOTLEY COUNTY ISD (173901)	0	*
	MULESHOE ISD (009901)	DAEP PLACEMENT	21	78
		Total for MULESHOE ISD (009901)	21	78
	NEW DEAL ISD (152902)	DAEP PLACEMENT	*	*
		Total for NEW DEAL ISD (152902)	*	*
	NEW HOME ISD (153905)	DAEP PLACEMENT	*	0
		Total for NEW HOME ISD (153905)	*	ů 0
	O'DONNELL ISD (153903)	DAEP PLACEMENT	0	*
		Total for O'DONNELL ISD (153903)	0	*
	OLTON ISD (140905)	DAEP PLACEMENT	*	6
		Total for OLTON ISD (140905)	*	6
	PADUCAH ISD (051901)	DAEP PLACEMENT	*	9
		Total for PADUCAH ISD (051901)	*	9
	PETERSBURG ISD (095904)	DAEP PLACEMENT	*	12
	TETEROBORO ISD (035304)	Total for PETERSBURG ISD (095904)	*	12
	PLAINVIEW ISD (095905)	DAEP PLACEMENT	*	*
		EXPULSION TO A JJAEP	*	*
		Total for PLAINVIEW ISD (095905)	156	386
	POST ISD (085902)	DAEP PLACEMENT	5	13
	1 651 150 (003902)	Total for POST ISD (085902)	5	13
	RALLS ISD (054903)	DAEP PLACEMENT	*	*
	INALES ISD (034903)	Total for RALLS ISD (054903)	*	*
	ROOSEVELT ISD (152908)	DAEP PLACEMENT	11	*
	1003EVEET 13D (132308)	EXPULSION TO A JJAEP	0	*
		Total for ROOSEVELT ISD (152908)	11	26
<b>├</b> ──	ROPES ISD (110905)	DAEP PLACEMENT	0	<b>20</b> *
		Total for ROPES ISD (110905)	0	*
	SANDS CISD (058909)	DAEP PLACEMENT	*	*
I	(606909) ACIO (02030)			

Total for SANDS CISD (058909)

\*

\*

Region	District	Disc Action	SE#	NSE#
17	SEAGRAVES ISD (083901)	DAEP PLACEMENT	*	8
		Total for SEAGRAVES ISD (083901)	*	8
	SEMINOLE ISD (083903)	DAEP PLACEMENT	15	40
		Total for SEMINOLE ISD (083903)	15	40
	SHALLOWATER ISD (152909)	DAEP PLACEMENT	*	**
		EXPULSION TO A JJAEP	*	ť
		Total for SHALLOWATER ISD (152909)	*	20
	SLATON ISD (152903)	DAEP PLACEMENT	31	41
		EXPULSION TO A DAEP	*	*
		EXPULSION TO A JJAEP	*	*
		Total for SLATON ISD (152903)	32	45
	SMYER ISD (110906)	DAEP PLACEMENT	*	13
		Total for SMYER ISD (110906)	*	13
	SOUTHLAND ISD (085903)	DAEP PLACEMENT	*	0
		Total for SOUTHLAND ISD (085903)	*	0
	SPRINGLAKE-EARTH ISD (140907)	DAEP PLACEMENT	*	*
		Total for SPRINGLAKE-EARTH ISD (140907)	*	*
	SPUR ISD (063903)	DAEP PLACEMENT	*	7
		Total for SPUR ISD (063903)	*	7
	SUNDOWN ISD (110907)	DAEP PLACEMENT	*	10
		Total for SUNDOWN ISD (110907)	*	10
	WELLMAN-UNION CISD (223904)	DAEP PLACEMENT	*	0
		Total for WELLMAN-UNION CISD (223904)	*	0
	WHITEFACE CISD (040902)	DAEP PLACEMENT	0	*
		Total for WHITEFACE CISD (040902)	0	*
	WILSON ISD (153907)	DAEP PLACEMENT	*	<del>ر</del>
		Total for WILSON ISD (153907)	*	*
		Total for 17	799	1,983
Grand To	tal		799	1,983

NSE#	SE#		ct Disc Action	legion
	*		RILLO ISD (188901) DAEP PLACEMENT	6
	*		EXPULSION TO A DAEP	
641	245	Total for AMARILLO ISD (188901)		
	0		XER ISD (148901) DAEP PLACEMENT	
	0	Total for BOOKER ISD (148901)		
64	41		GER ISD (117901) DAEP PLACEMENT	
64	41	Total for BORGER ISD (117901)		
13	8		RANCH ISD (180901) DAEP PLACEMENT	
13	8	Total for BOYS RANCH ISD (180901)		
	0		LAND ISD (188904) DAEP PLACEMENT	
	0	Total for BUSHLAND ISD (188904)		
153	*		ON ISD (191901) DAEP PLACEMENT	
(	*		EXPULSION TO A DAEP	
153	45	Total for CANYON ISD (191901)		
14	13		DRESS ISD (038901) DAEP PLACEMENT	
14	13	Total for CHILDRESS ISD (038901)		
	*		ENDON ISD (065901) DAEP PLACEMENT	
	*		EXPULSION TO A DAEP	
7	*	Total for CLARENDON ISD (065901)		
	0		DE ISD (006902) DAEP PLACEMENT	
	0	Total for CLAUDE ISD (006902)		
19	7		ART ISD (056901) DAEP PLACEMENT	
19	7	Total for DALHART ISD (056901)		
42	14		ITT ISD (035901) DAEP PLACEMENT	
42	14	Total for DIMMITT ISD (035901)		
109	29		AS ISD (171901) DAEP PLACEMENT	
109	29	Total for DUMAS ISD (171901)		
ç	*		NA ISD (185903) DAEP PLACEMENT	
ę	*	Total for FRIONA ISD (185903)		
	0		Y ISD (219901) DAEP PLACEMENT	
	0	Total for HAPPY ISD (219901)		
147	44		FORD ISD (059901) DAEP PLACEMENT	
147	44	Total for HEREFORD ISD (059901)		
Ę	5		LAND PARK ISD (188903) DAEP PLACEMENT	
ę	5	Total for HIGHLAND PARK ISD (188903)		
	0	, , , , , , , , , , , , , , , , , , , ,	S ISD (219905) DAEP PLACEMENT	
	0	Total for KRESS ISD (219905)	·	

Region	District	Disc Action	SE#	NSE#
16	MEMPHIS ISD (096904)	DAEP PLACEMENT	*	*
		EXPULSION TO A DAEP	*	*
		Total for MEMPHIS ISD (096904)	*	*
	NAZARETH ISD (035903)	DAEP PLACEMENT	*	*
		Total for NAZARETH ISD (035903)	*	*
	PAMPA ISD (090904)	DAEP PLACEMENT	7	20
		Total for PAMPA ISD (090904)	7	20
	PERRYTON ISD (179901)	DAEP PLACEMENT	10	*
		EXPULSION TO A DAEP	0	*
		Total for PERRYTON ISD (179901)	10	38
	RIVER ROAD ISD (188902)	DAEP PLACEMENT	*	12
		Total for RIVER ROAD ISD (188902)	*	12
	SANFORD-FRITCH ISD (117903)	DAEP PLACEMENT	*	*
		Total for SANFORD-FRITCH ISD (117903)	*	*
	SHAMROCK ISD (242902)	DAEP PLACEMENT	0	*
		Total for SHAMROCK ISD (242902)	0	*
	SPEARMAN ISD (098904)	DAEP PLACEMENT	*	*
		Total for SPEARMAN ISD (098904)	*	*
	STRATFORD ISD (211902)	DAEP PLACEMENT	0	*
		Total for STRATFORD ISD (211902)	0	*
	TEXLINE ISD (056902)	DAEP PLACEMENT	0	*
		EXPULSION TO A DAEP	0	*
		Total for TEXLINE ISD (056902)	0	*
	TULIA ISD (219903)	DAEP PLACEMENT	*	*
		EXPULSION TO A DAEP	*	*
		Total for TULIA ISD (219903)	13	22
	WELLINGTON ISD (044902)	DAEP PLACEMENT	0	*
		Total for WELLINGTON ISD (044902)	0	*
	WHEELER ISD (242903)	DAEP PLACEMENT	*	19
		Total for WHEELER ISD (242903)	*	19
	WHITE DEER ISD (033904)	DAEP PLACEMENT	*	*
	· · · · · · · · · · · · · · · · · · ·	Total for WHITE DEER ISD (033904)	*	*
		Total for 16	490	1,365
Grand Tot	al		490	1,365
				.,

Region	District	Disc Action		SE#	NSE#
15	BALLINGER ISD (200901)	DAEP PLACEMENT		11	37
			Total for BALLINGER ISD (200901)	11	37
	BANGS ISD (025901)	DAEP PLACEMENT		15	*
		EXPULSION TO A DAEP		0	*
			Total for BANGS ISD (025901)	15	14
	BLANKET ISD (025904)	DAEP PLACEMENT		*	*
			Total for BLANKET ISD (025904)	*	*
	BRADY ISD (160901)	DAEP PLACEMENT		14	13
			Total for BRADY ISD (160901)	14	13
	BRONTE ISD (041901)	DAEP PLACEMENT		*	*
		·	Total for BRONTE ISD (041901)	*	*
	BROOKESMITH ISD (025908)	DAEP PLACEMENT		*	0
		·	Total for BROOKESMITH ISD (025908)	*	0
	BROWNWOOD ISD (025902)	DAEP PLACEMENT		*	*
		EXPULSION TO A DAEP		*	*
	·	•	Total for BROWNWOOD ISD (025902)	8	151
	CHEROKEE ISD (206903)	DAEP PLACEMENT		*	*
			Total for CHEROKEE ISD (206903)	*	*
	CHRISTOVAL ISD (226901)	DAEP PLACEMENT		8	8
			Total for CHRISTOVAL ISD (226901)	8	8
	COLEMAN ISD (042901)	DAEP PLACEMENT		8	17
			Total for COLEMAN ISD (042901)	8	17
	CROCKETT COUNTY CONSOLIDATED CSD (053001)	DAEP PLACEMENT		*	*
		EXPULSION TO A DAEP		*	*
			OCKETT COUNTY CONSOLIDATED CSD (053001)	*	*
	EARLY ISD (025909)	DAEP PLACEMENT		8	5
			Total for EARLY ISD (025909)	8	5
	EDEN CISD (048901)	DAEP PLACEMENT		*	*
			Total for EDEN CISD (048901)	*	*
	GRAPE CREEK ISD (226907)	DAEP PLACEMENT		7	19
	SIGNE SIGERIOD (220307)	BAEFFERGEMENT	Total for GRAPE CREEK ISD (226907)	7	19
	IRION COUNTY ISD (118902)	DAEP PLACEMENT		*	*
		BAEFFERGEMENT	Total for IRION COUNTY ISD (118902)	*	5
	JUNCTION ISD (134901)	DAEP PLACEMENT		*	5
	30NOTION IOD (134301)	DALI I LAGEMENT	Total for JUNCTION ISD (134901)	*	*
	LOHN ISD (160905)	DAEP PLACEMENT		*	*
			Total for LOHN ISD (160905)	*	*
	MASON ISD (157901)	DAEP PLACEMENT	Total for EOHN 13D (100903)	*	10
	INIAOUN (197901)			*	10 10
			Total for MASON ISD (157901)		10

15         IMAY ISD (025905)         EXPULSION TO A DAEP           Total for MAY ISD (025905)           MILES ISD (200902)         DAEP PLACEMENT         Total for MAY ISD (025905)           INOVICE ISD (042906)         DAEP PLACEMENT         Total for NOVICE ISD (042906)           INUECES CANYON CISD (069902)         DAEP PLACEMENT         Total for NOVICE ISD (042906)           INUECES CANYON CISD (069902)         DAEP PLACEMENT         Total for NUECES CANYON CISD (069902)           IPAINT ROCK ISD (048903)         DAEP PLACEMENT         Total for ROLES CANYON CISD (069902)           IRICHLAND SPRINGS ISD (206902)         DAEP PLACEMENT         Total for ROLES CANYON CISD (049903)           ROBERT LEE ISD (041902)         DAEP PLACEMENT         Total for ROBERT LEE ISD (041902)           ROCHELLE ISD (160904)         DAEP PLACEMENT         Total for ROCKSPRINGS ISD (069901)           ROCKSPRINGS ISD (069901)         DAEP PLACEMENT         Total for ROCKSPRINGS ISD (069901)           SAN ANGELO ISD (226903)         DAEP PLACEMENT         Total for SAN ANGELO ISD (226903)           SAN ANGELO ISD (226903)         DAEP PLACEMENT         Total for SAN ANGELO ISD (226903)           SAN ANGELO ISD (226903)         DAEP PLACEMENT         Total for SAN ANGELO ISD (226903)           SAN ANGELO ISD (226903)         DAEP PLACEMENT         Total for SAN ANGELO ISD (226906)	SE#	NSE#
MILES ISD (200902)         DAEP PLACEMENT         Total for MILES ISD (200902)           NOVICE ISD (042906)         DAEP PLACEMENT         Total for NOVICE ISD (042906)           NUECES CANYON CISD (069902)         DAEP PLACEMENT         Total for NOVICE ISD (069902)           PAINT ROCK ISD (048903)         DAEP PLACEMENT         Total for NUECES CANYON CISD (069902)           PAINT ROCK ISD (048903)         DAEP PLACEMENT         Total for RAINT ROCK ISD (048903)           RICHLAND SPRINGS ISD (206902)         DAEP PLACEMENT         Total for RICHLAND SPRINGS ISD (206902)           ROBERT LEE ISD (041902)         DAEP PLACEMENT         Total for ROBERT LEE ISD (041902)           ROCHELLE ISD (160904)         DAEP PLACEMENT         Total for ROBERT LEE ISD (041902)           ROCKSPRINGS ISD (266901)         DAEP PLACEMENT         Total for ROCKSPRINGS ISD (069901)           SAN ANGELO ISD (226903)         DAEP PLACEMENT         Total for ROCKSPRINGS ISD (069901)           SAN ANGELO ISD (226903)         DAEP PLACEMENT         Total for SAN ANGELO ISD (226903)           SAN FELIPE-DEL RIO CISD (233901)         DAEP PLACEMENT         Total for SAN ANGELO ISD (233901)           SAN FELIPE-DEL RIO CISD (233901)         DAEP PLACEMENT         Total for SAN SABA ISD (206901)           SAN FELIPE-DEL RIO CISD (233901)         DAEP PLACEMENT         Total for SAN SABA ISD (206901) <td< th=""><th>0</th><th>*</th></td<>	0	*
Total for MILES ISD (200902)           NOVICE ISD (042906)         DAEP PLACEMENT           Total for NOVICE ISD (069902)         DAEP PLACEMENT           Total for NUECES CANYON CISD (069902)         DAEP PLACEMENT           Total for NUECES CANYON CISD (069902)         DAEP PLACEMENT           Total for NUECES CANYON CISD (069902)         DAEP PLACEMENT           Total for RICHLAND SPRINGS ISD (206902)         DAEP PLACEMENT           Total for RICHLAND SPRINGS ISD (206902)         DAEP PLACEMENT           Total for ROBERT LEE ISD (041902)         DAEP PLACEMENT           ROCHELLE ISD (160904)         DAEP PLACEMENT           ROCHELLE ISD (160904)         DAEP PLACEMENT           Total for ROCHELLE ISD (160904)         DAEP PLACEMENT           ROCKSPRINGS ISD (266901)         DAEP PLACEMENT           SAN ANGELO ISD (226903)         DAEP PLACEMENT           SAN ANGELO ISD (226903)         DAEP PLACEMENT           Total for SAN ANGELO ISD (226903)         DAEP PLACEMENT           SAN ANGELO ISD (233901)         DAEP PLACEMENT           Total for SAN ANGELO ISD (233901)         DAEP PLACEMENT           SAN FELIPE-DEL RIO CISD (233901)         DAEP PLACEMENT           SAN SABA ISD (206901)         DAEP PLACEMENT           SANTA ANNA ISD (042903)         DAEP PLACEMENT	0	*
INDUCE ISD (042906)       DAEP PLACEMENT         Total for NOVICE ISD (042906)         INUECES CANYON CISD (069902)       DAEP PLACEMENT         Total for NUECES CANYON CISD (069902)         PAINT ROCK ISD (048903)       DAEP PLACEMENT         Total for RUECES CANYON CISD (069902)         PAINT ROCK ISD (048903)       DAEP PLACEMENT         Total for ROCHLAND SPRINGS ISD (206902)         ROBERT LEE ISD (041902)       DAEP PLACEMENT         Total for ROBERT LEE ISD (041902)         ROCHELLE ISD (160904)       DAEP PLACEMENT         Total for ROCHELLE ISD (160904)         ROCKSPRINGS ISD (069901)       DAEP PLACEMENT         Total for ROCKSPRINGS ISD (069901)         SAN ANGELO ISD (226903)       DAEP PLACEMENT         Total for SOCKSPRINGS ISD (069901)         SAN ANGELO ISD (226903)       DAEP PLACEMENT         Total for SAN ANGELO ISD (226903)         SAN FELIPE-DEL RIO CISD (233901)       DAEP PLACEMENT         Total for SAN FELIPE-DEL RIO CISD (233901)	*	15
Total for NOVICE ISD (042906)         NUECES CANYON CISD (069902)         Total for NUECES CANYON CISD (069902)         PAINT ROCK ISD (048903)         DAEP PLACEMENT         Total for NUECES CANYON CISD (069902)         RICHLAND SPRINGS ISD (206902)         DAEP PLACEMENT         Total for RICHLAND SPRINGS ISD (206902)         ROBERT LEE ISD (041902)         DAEP PLACEMENT         Total for ROCHELLE ISD (041902)         ROCHELLE ISD (041902)         Total for ROCKSPRINGS ISD (069901)         DAEP PLACEMENT         Total for SAN ANGELO ISD (226903)         DAEP PLACEMENT         Total for SAN ANGELO ISD (233901)         SAN FELIPE-DEL RIO CISD (233901)         SAN SABA ISD (206901)	*	15
INUECES CANYON CISD (069902)       DAEP PLACEMENT       Total for NUECES CANYON CISD (069902)         IPAINT ROCK ISD (048903)       DAEP PLACEMENT       Total for PAINT ROCK ISD (048903)         IRICHLAND SPRINGS ISD (206902)       DAEP PLACEMENT       Total for RICHLAND SPRINGS ISD (206902)         IROBERT LEE ISD (041902)       DAEP PLACEMENT       Total for RICHLAND SPRINGS ISD (206902)         IROCHELLE ISD (041902)       DAEP PLACEMENT       Total for ROBERT LEE ISD (041902)         IROCHELLE ISD (160904)       DAEP PLACEMENT       Total for ROCHELLE ISD (160904)         IROCKSPRINGS ISD (069901)       DAEP PLACEMENT       Total for ROCKSPRINGS ISD (069901)         ISAN ANGELO ISD (226903)       DAEP PLACEMENT       Total for SAN ANGELO ISD (226903)         ISAN FELIPE-DEL RIO CISD (233901)       DAEP PLACEMENT       Total for SAN ANGELO ISD (226903)         ISAN FELIPE-DEL RIO CISD (233901)       DAEP PLACEMENT       Total for SAN ANGELO ISD (233901)         ISAN SABA ISD (206901)       DAEP PLACEMENT       Total for SAN SABA ISD (206901)         ISAN ANNA ISD (042903)       DAEP PLACEMENT       Total for SAN SABA ISD (206901)         ISANTA ANNA ISD (042903)       DAEP PLACEMENT       Total for SANTA ANNA ISD (042903)         ISCHLEICHER ISD (207901)       DAEP PLACEMENT       Total for SANTA ANNA ISD (042903)         ISCHLEICHER ISD (207901)       DAEP PLACEM	*	*
Total for NUECES CANYON CISD (069902)         PAINT ROCK ISD (048903)         DAEP PLACEMENT         Total for PAINT ROCK ISD (048903)         RICHLAND SPRINGS ISD (206902)         DAEP PLACEMENT         Total for RICHLAND SPRINGS ISD (206902)         ROBERT LEE ISD (041902)         DAEP PLACEMENT         Total for ROCHELLE ISD (041902)         ROCHELLE ISD (160904)         DAEP PLACEMENT         Total for ROCHELLE ISD (160904)         ROCKSPRINGS ISD (069901)         DAEP PLACEMENT         Total for ROCKSPRINGS ISD (069901)         SAN ANGELO ISD (226903)         DAEP PLACEMENT         Total for SAN ANGELO ISD (226903)         DAEP PLACEMENT         Total for SAN ANGELO ISD (226903)         SAN FELIPE-DEL RIO CISD (233901)         DAEP PLACEMENT         Total for SAN ANGELO ISD (226903)         SAN FELIPE-DEL RIO CISD (233901)         DAEP PLACEMENT         Total for SAN ANGELO ISD (226901)         SAN FELIPE-DEL RIO CISD (233901)         DAEP PLACEMENT         Total for SAN SABA ISD (206901)         SAN FELIPE-DEL RIO CISD (233901)         DAEP PLACEMENT         Total for SAN SABA ISD (206901)         SCHLEICHER ISD (207901) <td>*</td> <td>*</td>	*	*
PAINT ROCK ISD (048903)       DAEP PLACEMENT         Total for PAINT ROCK ISD (048903)         RICHLAND SPRINGS ISD (206902)       DAEP PLACEMENT         Total for RICHLAND SPRINGS ISD (206902)         ROBERT LEE ISD (041902)       DAEP PLACEMENT         Total for ROBERT LEE ISD (041902)         ROCHELLE ISD (160904)       DAEP PLACEMENT         Total for ROCHELLE ISD (041902)         ROCKSPRINGS ISD (069901)       DAEP PLACEMENT         Total for ROCKSPRINGS ISD (069901)         SAN ANGELO ISD (226903)       DAEP PLACEMENT         Total for SAN ANGELO ISD (226903)         SAN ANGELO ISD (226903)       DAEP PLACEMENT         Total for SAN ANGELO ISD (226903)         SAN FELIPE-DEL RIO CISD (233901)       DAEP PLACEMENT         Total for SAN ANGELO ISD (226903)         SAN FELIPE-DEL RIO CISD (233901)       DAEP PLACEMENT         Total for SAN ANGELO ISD (226903)         SAN SABA ISD (206901)       DAEP PLACEMENT         Total for SAN ANGELO ISD (233901)         SAN FELIPE-DEL RIO CISD (233901)         SAN SABA ISD (206901)         SAN FELIPE-DEL RIO CISD (233901)         SAN SABA ISD (206901)         SAN	*	5
Total for PAINT ROCK ISD (048903)           RICHLAND SPRINGS ISD (206902)         DAEP PLACEMENT           Total for RICHLAND SPRINGS ISD (206902)           ROBERT LEE ISD (041902)         DAEP PLACEMENT           Total for ROBERT LEE ISD (041902)         DAEP PLACEMENT           ROCHELLE ISD (160904)         DAEP PLACEMENT           ROCKSPRINGS ISD (069901)         DAEP PLACEMENT           Total for ROCKSPRINGS ISD (069901)         DAEP PLACEMENT           SAN ANGELO ISD (226903)         DAEP PLACEMENT           SAN SABA ISD (206901)         DAEP PLACEMENT           SCHLEICHER ISD (207901)         DAEP PLACEMENT           SONORA ISD (218901)         DAEP PLACEMENT           SONORA ISD (218901)         DAEP PLACEMENT           Total for SONORA ISD (218901)         DAEP PLACEMENT           SONORA ISD (218901)         DAEP PLACEMENT           SONORA ISD (218901)	*	5
RICHLAND SPRINGS ISD (206902)       DAEP PLACEMENT         Total for RICHLAND SPRINGS ISD (206902)         ROBERT LEE ISD (041902)       DAEP PLACEMENT         Total for ROBERT LEE ISD (041902)         ROCHELLE ISD (160904)       DAEP PLACEMENT         Total for ROBERT LEE ISD (041902)         ROCKSPRINGS ISD (069901)       DAEP PLACEMENT         Total for ROCHELLE ISD (160904)         ROCKSPRINGS ISD (069901)       DAEP PLACEMENT         Total for ROCKSPRINGS ISD (069901)         SAN ANGELO ISD (226903)       DAEP PLACEMENT         Total for SAN ANGELO ISD (226903)         SAN FELIPE-DEL RIO CISD (233901)       DAEP PLACEMENT         Total for SAN ANGELO ISD (226903)         SAN FELIPE-DEL RIO CISD (233901)       DAEP PLACEMENT         Total for SAN ANGELO ISD (226903)         SAN SABA ISD (206901)       DAEP PLACEMENT         Total for SAN ANGELO ISD (233901)         SANTA ANNA ISD (042903)       DAEP PLACEMENT         Total for SANTA ANNA ISD (042903)         SCHLEICHER ISD (207901)         SCHLEICHER ISD (207901)         SCHLEICHER ISD (207901)         DAEP PLACEMENT         Total for SONORA ISD (218	*	6
Total for RICHLAND SPRINGS ISD (206902)           ROBERT LEE ISD (041902)         DAEP PLACEMENT           Total for ROBERT LEE ISD (041902)           ROCHELLE ISD (160904)         DAEP PLACEMENT           Total for ROCHELLE ISD (160904)         DAEP PLACEMENT           ROCKSPRINGS ISD (069901)         DAEP PLACEMENT           Total for ROCKSPRINGS ISD (069901)         DAEP PLACEMENT           SAN ANGELO ISD (226903)         DAEP PLACEMENT           SAN ANGELO ISD (226903)         DAEP PLACEMENT           SAN FELIPE-DEL RIO CISD (233901)         DAEP PLACEMENT           SAN FELIPE-DEL RIO CISD (233901)         DAEP PLACEMENT           SAN SABA ISD (206901)         DAEP PLACEMENT           SANTA ANNA ISD (042903)         DAEP PLACEMENT           SCHLEICHER ISD (207901)         DAEP PLACEMENT           SONORA ISD (218901)         DAEP PLACEMENT           STERLING CITY ISD (216901)         DAEP PLACEMENT           STERLING CITY ISD (216901)         DAEP PLACEMENT           Total for STERLING CITY ISD (216901)         DAEP PLACEMENT	*	6
ROBERT LEE ISD (041902)       DAEP PLACEMENT         Total for ROBERT LEE ISD (041902)         ROCHELLE ISD (160904)       DAEP PLACEMENT         Total for ROCHELLE ISD (160904)       DAEP PLACEMENT         Total for ROCHELLE ISD (160904)         ROCKSPRINGS ISD (069901)       DAEP PLACEMENT         Total for ROCKSPRINGS ISD (069901)         SAN ANGELO ISD (226903)       DAEP PLACEMENT         SAN ANGELO ISD (226903)         SAN FELIPE-DEL RIO CISD (233901)         SAN SABA ISD (206901)         SANTA ANNA ISD (042903)         SANTA ANNA ISD (042903)         SANTA ANNA ISD (042903)         SCHLEICHER ISD (207901)         SONORA ISD (218901)         SONORA ISD (218901)         STOTAL for SONORA ISD (218901)         STOTAL for SONORA ISD (216901)         STOTAL for SONORA ISD (21	*	*
Total for ROBERT LEE ISD (041902)           IROCHELLE ISD (160904)         DAEP PLACEMENT           Total for ROCHELLE ISD (069901)         DAEP PLACEMENT           IROCKSPRINGS ISD (069901)         DAEP PLACEMENT           Total for ROCKSPRINGS ISD (069901)         DAEP PLACEMENT           ISAN ANGELO ISD (226903)         DAEP PLACEMENT           ISAN ANGELO ISD (226903)         DAEP PLACEMENT           ISAN FELIPE-DEL RIO CISD (233901)         DAEP PLACEMENT           ISAN FELIPE-DEL RIO CISD (233901)         DAEP PLACEMENT           ISAN SABA ISD (206901)         DAEP PLACEMENT           ISANTA ANNA ISD (042903)         DAEP PLACEMENT           ISCHLEICHER ISD (207901)         DAEP PLACEMENT           ISONORA ISD (218901)         DAEP PLACEMENT           ISONORA ISD (218901)         DAEP PLACEMENT           ISTERLING CITY ISD (216901)         DAEP PLACEMENT           ISONORA ISD (216901)         DAEP PLACEMENT           ISONORA ISD (216901)         DAEP PLACEMENT	*	*
ROCHELLE ISD (160904)       DAEP PLACEMENT         Total for ROCHELLE ISD (160904)         ROCKSPRINGS ISD (069901)       DAEP PLACEMENT         Total for ROCKSPRINGS ISD (069901)         SAN ANGELO ISD (226903)       DAEP PLACEMENT         Total for ROCKSPRINGS ISD (069901)         SAN ANGELO ISD (226903)       DAEP PLACEMENT         Total for SAN ANGELO ISD (226903)         SAN FELIPE-DEL RIO CISD (233901)       DAEP PLACEMENT         Total for SAN ANGELO ISD (226903)         SAN SABA ISD (206901)       DAEP PLACEMENT         Total for SAN FELIPE-DEL RIO CISD (233901)         SAN SABA ISD (206901)       DAEP PLACEMENT         Total for SAN SABA ISD (206901)         SANTA ANNA ISD (042903)       DAEP PLACEMENT         Total for SANTA ANNA ISD (042903)         SCHLEICHER ISD (207901)         SCHLEICHER ISD (207901)       DAEP PLACEMENT         Total for SCHLEICHER ISD (207901)         SONORA ISD (218901)       DAEP PLACEMENT         Total for SONORA ISD (218901)         STERLING CITY ISD (216901)       DAEP PLACEMENT         Total for STERLING CITY ISD (216901)         VERIBEST ISD (226908)	*	*
Total for ROCHELLE ISD (160904)         ROCKSPRINGS ISD (069901)       DAEP PLACEMENT         Total for ROCKSPRINGS ISD (069901)         SAN ANGELO ISD (226903)       DAEP PLACEMENT         EXPULSION TO A DAEP         Total for SAN ANGELO ISD (233901)       DAEP PLACEMENT         SAN FELIPE-DEL RIO CISD (233901)       DAEP PLACEMENT         SAN SABA ISD (206901)       DAEP PLACEMENT         SAN SABA ISD (206901)       DAEP PLACEMENT         SANTA ANNA ISD (042903)       DAEP PLACEMENT         SCHLEICHER ISD (207901)       DAEP PLACEMENT         SCHLEICHER ISD (207901)       DAEP PLACEMENT         SONORA ISD (218901)       DAEP PLACEMENT         STERLING CITY ISD (216901)       DAEP PLACEMENT         VERIBEST ISD (226908)       DAEP PLACEMENT	*	*
ROCKSPRINGS ISD (069901)       DAEP PLACEMENT         Total for ROCKSPRINGS ISD (069901)         SAN ANGELO ISD (226903)       DAEP PLACEMENT         EXPULSION TO A DAEP       Total for SAN ANGELO ISD (226903)         SAN FELIPE-DEL RIO CISD (233901)       DAEP PLACEMENT         SAN SABA ISD (206901)       DAEP PLACEMENT         SANTA ANNA ISD (042903)       DAEP PLACEMENT         SCHLEICHER ISD (207901)       DAEP PLACEMENT         SONORA ISD (218901)       DAEP PLACEMENT         SETERLING CITY ISD (216901)       DAEP PLACEMENT         Total for SONORA ISD (216901)       DAEP PLACEMENT         Total for SONORA ISD (216901)       DAEP PLACEMENT         Total for SONORA ISD (216901)       DAEP PLACEMENT         Total for STERLING CITY ISD (216901)       DAEP PLACEMENT         VERIBEST ISD (226908)       DAEP PLACEMENT	*	0
Total for ROCKSPRINGS ISD (069901)         SAN ANGELO ISD (226903)       DAEP PLACEMENT         EXPULSION TO A DAEP       Total for SAN ANGELO ISD (226903)         SAN FELIPE-DEL RIO CISD (233901)       DAEP PLACEMENT         Total for SAN FELIPE-DEL RIO CISD (233901)         SAN FELIPE-DEL RIO CISD (233901)       DAEP PLACEMENT         Total for SAN FELIPE-DEL RIO CISD (233901)         SAN SABA ISD (206901)       DAEP PLACEMENT         Total for SAN SABA ISD (206901)         SANTA ANNA ISD (042903)       DAEP PLACEMENT         Total for SANTA ANNA ISD (042903)         SCHLEICHER ISD (207901)       DAEP PLACEMENT         Total for SCHLEICHER ISD (207901)         SCHLEICHER ISD (218901)       DAEP PLACEMENT         Total for SCHLEICHER ISD (207901)         SONORA ISD (218901)       DAEP PLACEMENT         Total for SONORA ISD (218901)         STERLING CITY ISD (216901)       DAEP PLACEMENT         Total for STERLING CITY ISD (216901)         VERIBEST ISD (226908)	*	0
SAN ANGELO ISD (226903)       DAEP PLACEMENT         EXPULSION TO A DAEP       Total for SAN ANGELO ISD (226903)         SAN FELIPE-DEL RIO CISD (233901)       DAEP PLACEMENT         Total for SAN FELIPE-DEL RIO CISD (233901)         SAN SABA ISD (206901)       DAEP PLACEMENT         SAN SABA ISD (206901)         SAN SABA ISD (206901)       DAEP PLACEMENT         Total for SAN SABA ISD (206901)         SANTA ANNA ISD (042903)       DAEP PLACEMENT         Total for SANTA ANNA ISD (042903)         SCHLEICHER ISD (207901)       DAEP PLACEMENT         Total for SCHLEICHER ISD (207901)         SCHLEICHER ISD (218901)       DAEP PLACEMENT         Total for SCHLEICHER ISD (207901)         SONORA ISD (218901)       DAEP PLACEMENT         Total for SONORA ISD (218901)         STERLING CITY ISD (216901)       DAEP PLACEMENT         Total for STERLING CITY ISD (216901)         VERIBEST ISD (226908)       DAEP PLACEMENT	*	*
EXPULSION TO A DAEP           Total for SAN ANGELO ISD (226903)           SAN FELIPE-DEL RIO CISD (233901)         DAEP PLACEMENT           Total for SAN FELIPE-DEL RIO CISD (233901)         DAEP PLACEMENT           SAN SABA ISD (206901)         DAEP PLACEMENT           Total for SAN SABA ISD (206901)         DAEP PLACEMENT           SANTA ANNA ISD (042903)         DAEP PLACEMENT           SCHLEICHER ISD (207901)         DAEP PLACEMENT           SONORA ISD (218901)         DAEP PLACEMENT           STERLING CITY ISD (216901)         DAEP PLACEMENT           STERLING CITY ISD (216901)         DAEP PLACEMENT           Total for SONORA ISD (216901)         DAEP PLACEMENT           VERIBEST ISD (226908)         DAEP PLACEMENT	*	*
Total for SAN ANGELO ISD (226903)           SAN FELIPE-DEL RIO CISD (233901)         DAEP PLACEMENT           Total for SAN FELIPE-DEL RIO CISD (233901)           SAN SABA ISD (206901)         DAEP PLACEMENT           Total for SAN SABA ISD (206901)         DAEP PLACEMENT           SANTA ANNA ISD (042903)         DAEP PLACEMENT           SCHLEICHER ISD (207901)         DAEP PLACEMENT           SCHLEICHER ISD (207901)         DAEP PLACEMENT           SONORA ISD (218901)         DAEP PLACEMENT           STERLING CITY ISD (216901)         DAEP PLACEMENT           VERIBEST ISD (226908)         DAEP PLACEMENT	*	1,115
SAN FELIPE-DEL RIO CISD (233901)         DAEP PLACEMENT           Total for SAN FELIPE-DEL RIO CISD (233901)           SAN SABA ISD (206901)         DAEP PLACEMENT           Total for SAN SABA ISD (042903)         DAEP PLACEMENT           SANTA ANNA ISD (042903)         DAEP PLACEMENT           SCHLEICHER ISD (207901)         DAEP PLACEMENT           SONORA ISD (218901)         DAEP PLACEMENT           STERLING CITY ISD (216901)         DAEP PLACEMENT           VERIBEST ISD (226908)         DAEP PLACEMENT	*	0
Total for SAN FELIPE-DEL RIO CISD (233901)           SAN SABA ISD (206901)         DAEP PLACEMENT           Total for SAN SABA ISD (042903)         DAEP PLACEMENT           SANTA ANNA ISD (042903)         DAEP PLACEMENT           SCHLEICHER ISD (207901)         DAEP PLACEMENT           SONORA ISD (218901)         DAEP PLACEMENT           STERLING CITY ISD (216901)         DAEP PLACEMENT           VERIBEST ISD (226908)         DAEP PLACEMENT	451	1,115
SAN SABA ISD (206901)         DAEP PLACEMENT           Total for SAN SABA ISD (206901)           SANTA ANNA ISD (042903)         DAEP PLACEMENT           Total for SANTA ANNA ISD (042903)         DAEP PLACEMENT           SCHLEICHER ISD (207901)         DAEP PLACEMENT           SONORA ISD (218901)         DAEP PLACEMENT           STERLING CITY ISD (216901)         DAEP PLACEMENT           VERIBEST ISD (226908)         DAEP PLACEMENT	34	114
Total for SAN SABA ISD (206901)           SANTA ANNA ISD (042903)         DAEP PLACEMENT           Total for SANTA ANNA ISD (042903)           SCHLEICHER ISD (207901)         DAEP PLACEMENT           Total for SCHLEICHER ISD (207901)           SONORA ISD (218901)         DAEP PLACEMENT           Total for SONORA ISD (218901)         DAEP PLACEMENT           STERLING CITY ISD (216901)         DAEP PLACEMENT           VERIBEST ISD (226908)         DAEP PLACEMENT	34	114
SANTA ANNA ISD (042903)         DAEP PLACEMENT           Total for SANTA ANNA ISD (042903)           SCHLEICHER ISD (207901)         DAEP PLACEMENT           Total for SCHLEICHER ISD (207901)           SONORA ISD (218901)         DAEP PLACEMENT           Total for SONORA ISD (218901)           STERLING CITY ISD (216901)         DAEP PLACEMENT           Total for SONORA ISD (216901)           VERIBEST ISD (226908)         DAEP PLACEMENT	5	*
Total for SANTA ANNA ISD (042903)           SCHLEICHER ISD (207901)         DAEP PLACEMENT           Total for SCHLEICHER ISD (207901)           SONORA ISD (218901)         DAEP PLACEMENT           Total for SONORA ISD (216901)         DAEP PLACEMENT           STERLING CITY ISD (216901)         DAEP PLACEMENT           VERIBEST ISD (226908)         DAEP PLACEMENT	5	*
SCHLEICHER ISD (207901)         DAEP PLACEMENT           Total for SCHLEICHER ISD (207901)         DAEP PLACEMENT           SONORA ISD (218901)         DAEP PLACEMENT           Total for SONORA ISD (216901)         DAEP PLACEMENT           STERLING CITY ISD (216901)         DAEP PLACEMENT           VERIBEST ISD (226908)         DAEP PLACEMENT	*	*
Total for SCHLEICHER ISD (207901)           SONORA ISD (218901)         DAEP PLACEMENT           Total for SONORA ISD (218901)         DAEP PLACEMENT           STERLING CITY ISD (216901)         DAEP PLACEMENT           VERIBEST ISD (226908)         DAEP PLACEMENT	*	*
SONORA ISD (218901)         DAEP PLACEMENT           Total for SONORA ISD (218901)         DAEP PLACEMENT           STERLING CITY ISD (216901)         DAEP PLACEMENT           VERIBEST ISD (226908)         DAEP PLACEMENT	*	7
Total for SONORA ISD (218901)           STERLING CITY ISD (216901)         DAEP PLACEMENT           Total for STERLING CITY ISD (216908)         DAEP PLACEMENT	*	7
STERLING CITY ISD (216901)         DAEP PLACEMENT           Total for STERLING CITY ISD (216901)           VERIBEST ISD (226908)         DAEP PLACEMENT	*	8
Total for STERLING CITY ISD (216901)           VERIBEST ISD (226908)         DAEP PLACEMENT	*	8
VERIBEST ISD (226908) DAEP PLACEMENT	*	5
	*	5
	0	*
	0	*
WALL ISD (226906) DAEP PLACEMENT	*	*
Total for WALL ISD (226906)	*	*
WATER VALLEY ISD (226905) DAEP PLACEMENT	*	5
Total for WATER VALLEY ISD (226905)	*	5
WINTERS ISD (200904) DAEP PLACEMENT	*	*
Total for WINTERS ISD (200904)	*	*
Total for 15	608	1,594
Grand Total	608	1,594

Region	District	Disc Action	SE#	NSE#
14	ABILENE ISD (221901)	DAEP PLACEMENT	476	949
		EXPULSION TO A JJAEP	24	40
		Total for ABILENE ISD (221901)	500	989
	ALBANY ISD (209901)	DAEP PLACEMENT	*	8
		Total for ALBANY ISD (209901)	*	8
	ANSON ISD (127901)	DAEP PLACEMENT	11	7
	1	Total for ANSON ISD (127901)	11	7
	ASPERMONT ISD (217901)	DAEP PLACEMENT	0	*
	1	Total for ASPERMONT ISD (217901)	0	*
	BAIRD ISD (030903)	DAEP PLACEMENT	0	*
		Total for BAIRD ISD (030903)	0	*
	BLACKWELL CISD (177903)		0	*
		Total for BLACKWELL CISD (177903)	0	*
	BRECKENRIDGE ISD (215901)		9	53
		Total for BRECKENRIDGE ISD (215901)	9	53
	CISCO ISD (067902)		5	9
		Total for CISCO ISD (067902)	5	9
	CLYDE CISD (030902)	DAEP PLACEMENT	14	29
		Total for CLYDE CISD (030902)	14	29
	COLORADO ISD (168901)		23	35 <b>35</b> 15
		Total for COLORADO ISD (168901)	23	35
	COMANCHE ISD (047901)	DAEP PLACEMENT	*	15 <b>15</b>
		Total for COMANCHE ISD (047901)	*	15
	CROSS PLAINS ISD (030901)	DAEP PLACEMENT Total for CROSS PLAINS ISD (030901)	*	*
	DE LEON ISD (047902)	DAEP PLACEMENT	*	16
	DE LEON ISD (047902)	Total for DE LEON ISD (047902)	*	16
	EASTLAND ISD (067903)	DAEP PLACEMENT	*	5
	EASTLAND ISD (007903)	Total for EASTLAND ISD (067903)	*	5
	EULA ISD (030906)	DAEP PLACEMENT	0	7
	EULA ISD (030900)	Total for EULA ISD (030906)	0	7
	GORMAN ISD (067904)	DAEP PLACEMENT	*	0
	GORMAN ISD (007904)	Total for GORMAN ISD (067904)	*	0
	HAMLIN ISD (127903)	DAEP PLACEMENT	*	30
		Total for HAMLIN ISD (127903)	*	30 30
	HASKELL CISD (104901)	DAEP PLACEMENT	*	10
		Total for HASKELL CISD (104901)	*	10
	HAWLEY ISD (127904)	DAEP PLACEMENT	*	*

			Total for HAWLEY ISD (127904)	*	*
	istrict	Disc Action		SE#	NSE
HE	ERMLEIGH ISD (208901)	DAEP PLACEMENT		*	
			Total for HERMLEIGH ISD (208901)	*	
JIN	M NED CISD (221911)	DAEP PLACEMENT		*	
		EXPULSION TO A JJAEP		*	
			Total for JIM NED CISD (221911)	*	
LC	ORAINE ISD (168902)	DAEP PLACEMENT		*	
			Total for LORAINE ISD (168902)	*	
LU	JEDERS-AVOCA ISD (127905)	DAEP PLACEMENT		*	
			Total for LUEDERS-AVOCA ISD (127905)	*	
M	ERKEL ISD (221904)	DAEP PLACEMENT		*	
		EXPULSION TO A JJAEP		*	
			Total for MERKEL ISD (221904)	12	1
M	ORAN ISD (209902)	DAEP PLACEMENT		*	
			Total for MORAN ISD (209902)	*	
RA	ANGER ISD (067907)	DAEP PLACEMENT		14	1
			Total for RANGER ISD (067907)	14	1
RC	OSCOE ISD (177901)	DAEP PLACEMENT		0	
			Total for ROSCOE ISD (177901)	0	
RC	OTAN ISD (076904)	DAEP PLACEMENT		0	
			Total for ROTAN ISD (076904)	0	
Rι	ULE ISD (104903)	DAEP PLACEMENT		0	
			Total for RULE ISD (104903)	0	
SN	NYDER ISD (208902)	DAEP PLACEMENT		*	
		EXPULSION TO A DAEP		*	
			Total for SNYDER ISD (208902)	32	8
ST	TAMFORD ISD (127906)	DAEP PLACEMENT		7	2
			Total for STAMFORD ISD (127906)	7	2
S٧	WEETWATER ISD (177902)	DAEP PLACEMENT		18	7
			Total for SWEETWATER ISD (177902)	18	7
W	/YLIE ISD (221912)	DAEP PLACEMENT		*	
		EXPULSION TO A JJAEP		*	
			Total for WYLIE ISD (221912)	*	
			Total for 14	664	1,45
tal	l			664	1,45

Region	District	Disc Action		SE#	NSE#
13	AUSTIN ISD (227901)	DAEP PLACEMENT		662	1,499
		EXPULSION TO A DAEP		6	16
		EXPULSION TO A JJAEP		16	65
			Total for AUSTIN ISD (227901)	684	1,580
	BASTROP ISD (011901)	DAEP PLACEMENT		105	265
			Total for BASTROP ISD (011901)	105	265
	BLANCO ISD (016902)	DAEP PLACEMENT		*	21
			Total for BLANCO ISD (016902)	*	21
	BURNET CISD (027903)	DAEP PLACEMENT		28	41
	-		Total for BURNET CISD (027903)	28	41
	COMAL ISD (046902)	DAEP PLACEMENT		92	288
			Total for COMAL ISD (046902)	92	288
	COMFORT ISD (130902)	DAEP PLACEMENT		*	35
			Total for COMFORT ISD (130902)	*	35
	DEL VALLE ISD (227910)	DAEP PLACEMENT		97	439
	-		Total for DEL VALLE ISD (227910)	97	439
	DIME BOX ISD (144903)	DAEP PLACEMENT		*	*
			Total for DIME BOX ISD (144903)	*	*
	DRIPPING SPRINGS ISD (105904)	DAEP PLACEMENT		25	72
			Total for DRIPPING SPRINGS ISD (105904)	25	72
	EANES ISD (227909)	DAEP PLACEMENT		20	74
	-		Total for EANES ISD (227909)	20	74
	ELGIN ISD (011902)	DAEP PLACEMENT		56	156
			Total for ELGIN ISD (011902)	56	156
	FLATONIA ISD (075901)	DAEP PLACEMENT		*	*
			Total for FLATONIA ISD (075901)	*	*
	FLORENCE ISD (246902)	DAEP PLACEMENT		9	30
			Total for FLORENCE ISD (246902)	9	30
	FREDERICKSBURG ISD (086901)	DAEP PLACEMENT		15	*
		EXPULSION TO A DAEP		0	*
			Total for FREDERICKSBURG ISD (086901)	15	56
	GEORGETOWN ISD (246904)	DAEP PLACEMENT		28	122
		EXPULSION TO A JJAEP		6	23
			Total for GEORGETOWN ISD (246904)	34	145
	GIDDINGS ISD (144901)	DAEP PLACEMENT		7	21
	-		Total for GIDDINGS ISD (144901)	7	21
	GONZALES ISD (089901)	DAEP PLACEMENT		7	42
			Total for GONZALES ISD (089901)	7	42

Region	District	Disc Action	SE#	NSE#
13	GRANGER ISD (246905)	EXPULSION TO A JJAEP	*	*
		Total for GRANGER ISD (246905)	*	*
	HARPER ISD (086902)	DAEP PLACEMENT	*	5
		Total for HARPER ISD (086902)	*	5
	HAYS CISD (105906)	DAEP PLACEMENT	96	317
		EXPULSION TO A DAEP	*	*
		EXPULSION TO A JJAEP	*	*
		Total for HAYS CISD (105906)	103	342
	HUTTO ISD (246906)	DAEP PLACEMENT	*	55
		EXPULSION TO A DAEP	*	0
		Total for HUTTO ISD (246906)	9	55
	JARRELL ISD (246907)	DAEP PLACEMENT	*	*
	, í	EXPULSION TO A JJAEP	*	*
		Total for JARRELL ISD (246907)	5	20
	JOHNSON CITY ISD (016901)	DAEP PLACEMENT	*	*
		EXPULSION TO A DAEP	*	*
		Total for JOHNSON CITY ISD (016901)	*	15
	KATHERINE ANNE PORTER SCHOOL (105801)	DAEP PLACEMENT	*	*
		Total for KATHERINE ANNE PORTER SCHOOL (105801)	*	*
	LA GRANGE ISD (075902)	DAEP PLACEMENT	17	*
		EXPULSION TO A DAEP	0	*
		Total for LA GRANGE ISD (075902)	17	44
	LAGO VISTA ISD (227912)	DAEP PLACEMENT	*	20
		Total for LAGO VISTA ISD (227912)	*	20
	LAKE TRAVIS ISD (227913)	DAEP PLACEMENT	*	*
		EXPULSION TO A JJAEP	*	*
		Total for LAKE TRAVIS ISD (227913)	47	109
	LEANDER ISD (246913)	DAEP PLACEMENT	167	459
		EXPULSION TO A DAEP	27	87
		EXPULSION TO A JJAEP	6	20
		Total for LEANDER ISD (246913)	200	566
	LEXINGTON ISD (144902)	DAEP PLACEMENT	*	6
		Total for LEXINGTON ISD (144902)	*	6
	LIBERTY HILL ISD (246908)	DAEP PLACEMENT	*	14
		Total for LIBERTY HILL ISD (246908)	*	14
	LLANO ISD (150901)	DAEP PLACEMENT	*	74
		EXPULSION TO A DAEP	*	0
		Total for LLANO ISD (150901)	34	74

NSE#	SE#		District
142	*		LOCKHART ISD (028902)
0	*	AEP	
142	59	Total for LOCKHART ISD (028902)	
34	9		LULING ISD (028903)
34	9	Total for LULING ISD (028903)	
38	12		MANOR ISD (227907)
38	12	Total for MANOR ISD (227907)	
77	43		MARBLE FALLS ISD (027904)
77	43	Total for MARBLE FALLS ISD (027904)	
21	9		MARION ISD (094904)
21	9	Total for MARION ISD (094904)	
*	*		NAVARRO ISD (094903)
*	*	AEP	
17	*	Total for NAVARRO ISD (094903)	
*	*		NEW BRAUNFELS ISD (046901)
*	*	AEP	
91	35	Total for NEW BRAUNFELS ISD (046901)	
55	7		NIXON-SMILEY CISD (089903)
5	0	AEP	
60	7	Total for NIXON-SMILEY CISD (089903)	
411	*		PFLUGERVILLE ISD (227904)
8	*	AEP	
419	104	Total for PFLUGERVILLE ISD (227904)	
5	*		PRAIRIE LEA ISD (028906)
5	*	Total for PRAIRIE LEA ISD (028906)	
761	174		ROUND ROCK ISD (246909)
*	*	AEP	
*	*	AEP	
784	177	Total for ROUND ROCK ISD (246909)	
*	*		SAN MARCOS CISD (105902)
*	*	AEP	
193	25	Total for SAN MARCOS CISD (105902)	
104	39	(`````	SCHERTZ-CIBOLO-U CITY ISD (094902)
*	*	AEP	
*	*	AEP	
109	41	Total for SCHERTZ-CIBOLO-U CITY ISD (094902)	
6	6		SCHULENBURG ISD (075903)
6	6	Total for SCHULENBURG ISD (075903)	
317	107		SEGUIN ISD (094901)
35	107	AEP	

Total for SEGUIN ISD (094901) 118 352

Region	District	Disc Action	SE#	NSE#
13	SMITHVILLE ISD (011904)	DAEP PLACEMENT	*	*
		EXPULSION TO A DAEP	*	*
		Total for SMITHVILLE ISD (011904)	11	30
	TAYLOR ISD (246911)	DAEP PLACEMENT	*	*
		EXPULSION TO A JJAEP	*	*
		Total for TAYLOR ISD (246911)	43	131
	TEXAS SCH FOR THE DEAF (227906)	DAEP PLACEMENT	45	0
		Total for TEXAS SCH FOR THE DEAF (227906)	45	0
	THORNDALE ISD (166905)	DAEP PLACEMENT	*	5
		Total for THORNDALE ISD (166905)	*	5
	THRALL ISD (246912)	DAEP PLACEMENT	*	6
		Total for THRALL ISD (246912)	*	6
	WAELDER ISD (089905)	DAEP PLACEMENT	*	9
		Total for WAELDER ISD (089905)	*	9
	WIMBERLEY ISD (105905)	DAEP PLACEMENT	13	47
		Total for WIMBERLEY ISD (105905)	13	47
		Total for 13	2,390	7,120
Grand Tot	al		2,390	7,120

Region	District	Disc Action		SE#	NSE#
12	ABBOTT ISD (109901)	DAEP PLACEMENT		*	ł
			Total for ABBOTT ISD (109901)	*	ł
	ACADEMY ISD (014901)	DAEP PLACEMENT		8	18
			Total for ACADEMY ISD (014901)	8	18
	AXTELL ISD (161918)	DAEP PLACEMENT		*	ł
	, í	EXPULSION TO A JJAEP		*	*
			Total for AXTELL ISD (161918)	*	*
	BARTLETT ISD (014902)	DAEP PLACEMENT		*	ÿ
		EXPULSION TO A DAEP		*	ł
			Total for BARTLETT ISD (014902)	*	10
	BELTON ISD (014903)	DAEP PLACEMENT		33	94
		EXPULSION TO A DAEP		*	*
		EXPULSION TO A JJAEP		*	ł
			Total for BELTON ISD (014903)	47	118
	BLOOMING GROVE ISD (175902)	DAEP PLACEMENT		*	5
			Total for BLOOMING GROVE ISD (175902)	*	5
	BLUM ISD (109913)	DAEP PLACEMENT		*	*
		EXPULSION TO A JJAEP		*	*
			Total for BLUM ISD (109913)	*	*
	BOSQUEVILLE ISD (161923)	DAEP PLACEMENT		*	9
			Total for BOSQUEVILLE ISD (161923)	*	9
	BRUCEVILLE-EDDY ISD (161919)	DAEP PLACEMENT		10	*
		EXPULSION TO A JJAEP		0	*
			Total for BRUCEVILLE-EDDY ISD (161919)	10	15
	BYNUM ISD (109902)	DAEP PLACEMENT		*	,
			Total for BYNUM ISD (109902)	*	ł
	CHILTON ISD (073901)	DAEP PLACEMENT		*	ł
		BREFFERGEMENT	Total for CHILTON ISD (073901)	*	ł
	CHINA SPRING ISD (161920)	DAEP PLACEMENT		6	18
		BAETTEROEMENT	Total for CHINA SPRING ISD (161920)	6	18
	CLIFTON ISD (018901)	DAEP PLACEMENT		*	22
		DALI I LAGEMENT	Total for CLIFTON ISD (018901)	*	22
	CONNALLY ISD (161921)	DAEP PLACEMENT		27	50
	CONNALL FISD (101921)	DAEF PLACEMENT	Total for CONNALLY ISD (161921)	27	50 50
		DAEP PLACEMENT	TOTAL TOT CONNALL FISD (101921)		<u> </u>
	COOLIDGE ISD (147901)		Total for COOLIDGE ISD (147901)	5 5	
					400
	COPPERAS COVE ISD (050910)	DAEP PLACEMENT		41	123
			Total for COPPERAS COVE ISD (050910)	41	123

NSE#	SE#		Disc Action	District	Region
*	*		DAEP PLACEMENT	CORSICANA ISD (175903)	12
*	*		EXPULSION TO A DAEP		
147	49	Total for CORSICANA ISD (175903)			
*	*		DAEP PLACEMENT	COVINGTON ISD (109903)	
*	*	Total for COVINGTON ISD (109903)			
*	*		DAEP PLACEMENT	CRANFILLS GAP ISD (018908)	
*	*	Total for CRANFILLS GAP ISD (018908)			
*	*		DAEP PLACEMENT	CRAWFORD ISD (161901)	
*	*	Total for CRAWFORD ISD (161901)		· · · · ·	
6	*		DAEP PLACEMENT	DAWSON ISD (175904)	
6	*	Total for DAWSON ISD (175904)		• • • •	
*	*		DAEP PLACEMENT	EVANT ISD (050901)	
*	*	Total for EVANT ISD (050901)			
37	15		DAEP PLACEMENT	FAIRFIELD ISD (081902)	
37	15	Total for FAIRFIELD ISD (081902)			
*	*		DAEP PLACEMENT	FROST ISD (175905)	
*	*	Total for FROST ISD (175905)			
54	22		DAEP PLACEMENT	GATESVILLE ISD (050902)	
54	22	Total for GATESVILLE ISD (050902)			
19	6		DAEP PLACEMENT	GOLDTHWAITE ISD (167901)	
19	6	Total for GOLDTHWAITE ISD (167901)			
*	27		DAEP PLACEMENT	GROESBECK ISD (147902)	
*	0		EXPULSION TO A DAEP	(	
50	27	Total for GROESBECK ISD (147902)			
23	5		DAEP PLACEMENT	HAMILTON ISD (097902)	
23	5	Total for HAMILTON ISD (097902)			
12	10	(	DAEP PLACEMENT	HICO ISD (097903)	
12	10	Total for HICO ISD (097903)			
*	7		DAEP PLACEMENT	HILLSBORO ISD (109904)	
*	0		EXPULSION TO A JJAEP		
26	7	Total for HILLSBORO ISD (109904)			
*	*		DAEP PLACEMENT	HOLLAND ISD (014905)	
*	*		EXPULSION TO A JJAEP		
*	*	Total for HOLLAND ISD (014905)			
*	*		DAEP PLACEMENT	HUBBARD ISD (109905)	
*	*	Total for HUBBARD ISD (109905)	Differ i El Cemerri		
*	*		DAEP PLACEMENT	IREDELL ISD (018906)	
*	*	Total for IREDELL ISD (018906)			
20	15		DAEP PLACEMENT	ITASCA ISD (109907)	

EXPULSION TO A JJAEP

Total for ITASCA ISD (109907)

5 **25** 

7

22

Region	District	Disc Action	SE#	NSE#
12	KERENS ISD (175907)	DAEP PLACEMENT	*	*
		Total for KERENS ISD (175907)	*	*
	KILLEEN ISD (014906)	DAEP PLACEMENT	348	1,191
		EXPULSION TO A DAEP	*	*
		EXPULSION TO A JJAEP	45	147
		Total for KILLEEN ISD (014906)	394	1,340
	KOPPERL ISD (018907)	EXPULSION TO A DAEP	0	*
		Total for KOPPERL ISD (018907)	0	*
	LA VEGA ISD (161906)	DAEP PLACEMENT	*	102
		EXPULSION TO A JJAEP	*	10
		Total for LA VEGA ISD (161906)	18	112
	LAMPASAS ISD (141901)	DAEP PLACEMENT	19	44
		Total for LAMPASAS ISD (141901)	19	44
	LORENA ISD (161907)	DAEP PLACEMENT	14	*
		EXPULSION TO A JJAEP	0	*
		Total for LORENA ISD (161907)	14	43
	MARLIN ISD (073903)	DAEP PLACEMENT	84	100
	· · · ·	Total for MARLIN ISD (073903)	84	100
	MART ISD (161908)	DAEP PLACEMENT	5	*
		Total for MART ISD (161908)	5	*
	MCGREGOR ISD (161909)	DAEP PLACEMENT	16	*
		EXPULSION TO A JJAEP	0	*
		Total for MCGREGOR ISD (161909)	16	27
	MERIDIAN ISD (018902)	DAEP PLACEMENT	*	10
		Total for MERIDIAN ISD (018902)	*	10
	MEXIA ISD (147903)	DAEP PLACEMENT	* * 348 * 348 * 45 394 0 0 * * 18 19 19 14 0 14 84 84 84 5 5 5 16 0 0	86
		Total for MEXIA ISD (147903)	21	86
	MIDWAY ISD (161903)	DAEP PLACEMENT	*	91
		EXPULSION TO A JJAEP	* * * 348 * 45 394 0 0 0 * * 18 19 19 19 14 0 14 84 84 84 5 5 5 16 0 16 0 16 * * * 21 21 * * * 34 23	18
		Total for MIDWAY ISD (161903)		109
	MILDRED ISD (175910)	DAEP PLACEMENT	23	32
		Total for MILDRED ISD (175910)	23	32
	MOODY ISD (161910)	DAEP PLACEMENT	*	*
	· · · ·	Total for MOODY ISD (161910)	*	*
	MULLIN ISD (167902)	DAEP PLACEMENT	*	*
		Total for MULLIN ISD (167902)	*	*
	OGLESBY ISD (050904)	DAEP PLACEMENT	*	*
		Total for OGLESBY ISD (050904)	*	*
	PENELOPE ISD (109914)	DAEP PLACEMENT	*	*
8	/ /			

Total for PENELOPE ISD (109914)

\*

\*

Region	District	Disc Action	SE#	NSE#
12	RICE ISD (175911)	DAEP PLACEMENT	*	11
		Total for RICE ISD (175911)	*	11
	RIESEL ISD (161912)	DAEP PLACEMENT	*	*
		EXPULSION TO A JJAEP	*	*
		Total for RIESEL ISD (161912)	*	*
	ROBINSON ISD (161922)	DAEP PLACEMENT	*	15
		EXPULSION TO A JJAEP	*	5
		Total for ROBINSON ISD (161922)	16	20
	ROGERS ISD (014907)	DAEP PLACEMENT	5	16
		Total for ROGERS ISD (014907)	5	16
	ROSEBUD-LOTT ISD (073905)	DAEP PLACEMENT	5	16
		Total for ROSEBUD-LOTT ISD (073905)	5	16
	SALADO ISD (014908)	DAEP PLACEMENT	*	*
		EXPULSION TO A JJAEP	*	*
		Total for SALADO ISD (014908)	5	20
	TEAGUE ISD (081904)	DAEP PLACEMENT	17	26
		Total for TEAGUE ISD (081904)	17	26
	TEMPLE ISD (014909)	DAEP PLACEMENT	158	339
		EXPULSION TO A DAEP	*	*
		EXPULSION TO A JJAEP	*	*
		Total for TEMPLE ISD (014909)	193	398
	TROY ISD (014910)	DAEP PLACEMENT	*	14
		EXPULSION TO A JJAEP	*	0
		Total for TROY ISD (014910)	9	14
	VALLEY MILLS ISD (018904)	DAEP PLACEMENT	*	*
		EXPULSION TO A DAEP	*	*
		Total for VALLEY MILLS ISD (018904)	5	*
	WACO ISD (161914)	DAEP PLACEMENT	276	867
		EXPULSION TO A DAEP	*	*
		EXPULSION TO A JJAEP	*	*
		Total for WACO ISD (161914)	332	1,103
	WALNUT SPRINGS ISD (018905)	DAEP PLACEMENT	*	*
	WALNUT SPRINGS ISD (018903)	Total for WALNUT SPRINGS ISD (018905)	*	*
	WEST ISD (161916)	DAEP PLACEMENT	*	*
	WEST ISD (101910)	EXPULSION TO A JJAEP	*	*
		Total for WEST ISD (161916)	10	25
			5	<b>23</b> 14
	WHITNEY ISD (109911)	DAEP PLACEMENT EXPULSION TO A DAEP	C *	
		EXPULSION TO A JJAEP	*	*
			10	24
		Total for WHITNEY ISD (109911)	10	24

Region	District	Disc Action	SE#	NSE#
12	WORTHAM ISD (081905)	DAEP PLACEMENT	7	*
		EXPULSION TO A DAEP	0	*
		Total for WORTHAM ISD (081905)	7	24
		Total for 12	1,595	4,445
Grand Tot	al		1,595	4,445

Region	District	Disc Action	SE#	NSE#
11	ALEDO ISD (184907)	DAEP PLACEMENT	21	*
		EXPULSION TO A DAEP	0	*
		Total for ALEDO ISD (184907)	21	54
	ALVARADO ISD (126901)	DAEP PLACEMENT	*	63
		EXPULSION TO A JJAEP	*	5
		Total for ALVARADO ISD (126901)	10	68
	ALVORD ISD (249901)	DAEP PLACEMENT	*	*
		EXPULSION TO A DAEP	*	*
		Total for ALVORD ISD (249901)	*	9
	ARGYLE ISD (061910)	DAEP PLACEMENT	*	10
		Total for ARGYLE ISD (061910)	*	10
	ARLINGTON ISD (220901)	DAEP PLACEMENT	559	1,668
		EXPULSION TO A JJAEP	10	76
	+	Total for ARLINGTON ISD (220901)	569	1,744
	AUBREY ISD (061907)	DAEP PLACEMENT	*	*
		EXPULSION TO A JJAEP	*	*
		Total for AUBREY ISD (061907)	*	15
	AZLE ISD (220915)	DAEP PLACEMENT	*	200
		EXPULSION TO A JJAEP	*	5
		Total for AZLE ISD (220915)	92	205
	BIRDVILLE ISD (220902)	DAEP PLACEMENT	150	521
		EXPULSION TO A DAEP	*	*
		EXPULSION TO A JJAEP	*	*
		Total for BIRDVILLE ISD (220902)	152	524
	BOYD ISD (249902)	DAEP PLACEMENT	13	20
		Total for BOYD ISD (249902)	13	20
	BRIDGEPORT ISD (249903)	DAEP PLACEMENT	10	22
		Total for BRIDGEPORT ISD (249903)	10	22
	BROCK ISD (184909)	DAEP PLACEMENT	*	*
		EXPULSION TO A DAEP	*	*
		Total for BROCK ISD (184909)	*	*
	BURLESON ISD (126902)	DAEP PLACEMENT	40	155
	BOREESON ISD (120302)	EXPULSION TO A DAEP	40	*
		EXPULSION TO A JJAEP	7	*
		Total for BURLESON ISD (126902)	47	172
	CALLISBURG ISD (049905)	DAEP PLACEMENT	47 7	22
		Total for CALLISBURG ISD (049905)	7	22
		Total for CALLISBURG ISD (049905)	1	22

Region	District	Disc Action	SE#	NSE#
11	CARROLL ISD (220919)	DAEP PLACEMENT	8	26
		EXPULSION TO A DAEP	*	*
		EXPULSION TO A JJAEP	*	*
		Total for CARROLL ISD (220919)	9	29
	CASTLEBERRY ISD (220917)	DAEP PLACEMENT	12	*
		EXPULSION TO A JJAEP	0	*
		Total for CASTLEBERRY ISD (220917)	12	51
	CHICO ISD (249904)	DAEP PLACEMENT	*	15
		Total for CHICO ISD (249904)	*	15
	CLEBURNE ISD (126903)	DAEP PLACEMENT	71	215
		EXPULSION TO A JJAEP	5	12
		Total for CLEBURNE ISD (126903)	76	227
	CROWLEY ISD (220912)	DAEP PLACEMENT	*	294
		EXPULSION TO A JJAEP	*	5
	÷	Total for CROWLEY ISD (220912)	95	299
	DECATUR ISD (249905)	DAEP PLACEMENT	8	37
		Total for DECATUR ISD (249905)	8	37
	DENTON ISD (061901)	DAEP PLACEMENT	*	*
		EXPULSION TO A JJAEP	*	*
		Total for DENTON ISD (061901)	76	316
	DUBLIN ISD (072902)	DAEP PLACEMENT	*	9
	· · · · · · · · · · · · · · · · · · ·	Total for DUBLIN ISD (072902)	*	9
	EAGLE MT-SAGINAW ISD (220918)	DAEP PLACEMENT	69	218
		EXPULSION TO A DAEP	*	*
		EXPULSION TO A JJAEP	*	*
		Total for EAGLE MT-SAGINAW ISD (220918)	74	230
	ERA ISD (049906)	EXPULSION TO A DAEP	*	*
		Total for ERA ISD (049906)	*	*
	EVERMAN ISD (220904)	DAEP PLACEMENT	30	122
		Total for EVERMAN ISD (220904)	30	122
	FORT WORTH ISD (220905)	DAEP PLACEMENT	710	2,786
		EXPULSION TO A DAEP	48	184
		EXPULSION TO A JJAEP	16	76
		Total for FORT WORTH ISD (220905)	774	3,046
	GAINESVILLE ISD (049901)	DAEP PLACEMENT	16	55
		Total for GAINESVILLE ISD (049901)	16	55
	GARNER ISD (184911)	DAEP PLACEMENT	*	*
		Total for GARNER ISD (184911)	*	*
	GLEN ROSE ISD (213901)	DAEP PLACEMENT	*	6
		Total for GLEN ROSE ISD (213901)	*	6
				0

NSE#	SE#	Disc Action	District	Region
*	*	DAEP PLACEMENT	GODLEY ISD (126911)	11
*	*	EXPULSION TO A JJAEP		
27	*	Total for GODLEY ISD (126911)		
*	*	DAEP PLACEMENT	GORDON ISD (182901)	
*	*	Total for GORDON ISD (182901)	· · · ·	
*	*	DAEP PLACEMENT	GRAFORD ISD (182902)	
*	*	Total for GRAFORD ISD (182902)		
101	23	DAEP PLACEMENT	GRANBURY ISD (111901)	
6	0	EXPULSION TO A DAEP		
107	23	Total for GRANBURY ISD (111901)		
*	*	DAEP PLACEMENT	GRANDVIEW ISD (126904)	
*	*	EXPULSION TO A JJAEP		
18	*	Total for GRANDVIEW ISD (126904)		
96	31	DAEP PLACEMENT	GRAPEVINE-COLLEYVILLE ISD (220906)	
17	5	EXPULSION TO A JJAEP		
113	36	Total for GRAPEVINE-COLLEYVILLE ISD (220906)		
6	*	DAEP PLACEMENT	HUCKABAY ISD (072908)	
6	*	Total for HUCKABAY ISD (072908)		
187	64	DAEP PLACEMENT	HURST-EULESS-BEDFORD ISD (220916)	
12	6	EXPULSION TO A JJAEP		
199	70	Total for HURST-EULESS-BEDFORD ISD (220916)		
85	23	DAEP PLACEMENT	JOSHUA ISD (126905)	
14	*	EXPULSION TO A DAEP		
10	*	EXPULSION TO A JJAEP		
109	27	Total for JOSHUA ISD (126905)		
17	6	DAEP PLACEMENT	KEENE ISD (126906)	
17	6	Total for KEENE ISD (126906)		
470	*	DAEP PLACEMENT	KELLER ISD (220907)	
5	*	EXPULSION TO A JJAEP		
475	72	Total for KELLER ISD (220907)		
61	23	DAEP PLACEMENT	KENNEDALE ISD (220914)	
*	0	EXPULSION TO A DAEP		
*	0	EXPULSION TO A JJAEP		
65	23	Total for KENNEDALE ISD (220914)		
*	*	DAEP PLACEMENT	KRUM ISD (061905)	
*	*	EXPULSION TO A JJAEP		
21	13	Total for KRUM ISD (061905)	I	
*	*	DAEP PLACEMENT	LAKE DALLAS ISD (061912)	
*	*	EXPULSION TO A JJAEP		
82	34	Total for LAKE DALLAS ISD (061912)		

NSE#	SE#		Disc Action	District	Region
51	16		DAEP PLACEMENT	LAKE WORTH ISD (220910)	11
*	*		EXPULSION TO A DAEP		
*	*		EXPULSION TO A JJAEP		
53	17	Total for LAKE WORTH ISD (220910)			
636	277		DAEP PLACEMENT	LEWISVILLE ISD (061902)	
147	59		EXPULSION TO A JJAEP		
783	336	Total for LEWISVILLE ISD (061902)			
*	*		DAEP PLACEMENT	LINGLEVILLE ISD (072909)	
*	*		EXPULSION TO A DAEP		
*	*	Total for LINGLEVILLE ISD (072909)	·	•	
*	*		DAEP PLACEMENT	LIPAN ISD (111902)	
*	*	Total for LIPAN ISD (111902)			
149	*		DAEP PLACEMENT	LITTLE ELM ISD (061914)	
0	*		EXPULSION TO A JJAEP		
149	23	Total for LITTLE ELM ISD (061914)			
518	115		DAEP PLACEMENT	MANSFIELD ISD (220908)	
*	*		EXPULSION TO A DAEP		
*	*		EXPULSION TO A JJAEP		
527	117	Total for MANSFIELD ISD (220908)			
*	*		DAEP PLACEMENT	MILLSAP ISD (184904)	
*	*	Total for MILLSAP ISD (184904)			
119	*		DAEP PLACEMENT	MINERAL WELLS ISD (182903)	
7	*		EXPULSION TO A DAEP		
126	39	Total for MINERAL WELLS ISD (182903)	I		
*	*		DAEP PLACEMENT	MUENSTER ISD (049902)	
*	*	Total for MUENSTER ISD (049902)			
*	*		DAEP PLACEMENT	NORTHWEST ISD (061911)	
*	*		EXPULSION TO A JJAEP		
158	38	Total for NORTHWEST ISD (061911)			
*	*		DAEP PLACEMENT	PALO PINTO ISD (182906)	
*	*	Total for PALO PINTO ISD (182906)			
13	8		DAEP PLACEMENT	PARADISE ISD (249906)	
13	8	Total for PARADISE ISD (249906)			
5	0		DAEP PLACEMENT	PEASTER ISD (184908)	
5	0	Total for PEASTER ISD (184908)			
J *	8		DAEP PLACEMENT	PILOT POINT ISD (061903)	
*	0		EXPULSION TO A JJAEP		
11	8	Total for PILOT POINT ISD (061903)		<u> </u>	

gion	District	Disc Action		SE#	NSE#
	PONDER ISD (061906)	DAEP PLACEMENT		*	*
		EXPULSION TO A JJAEP		*	*
			Total for PONDER ISD (061906)	*	*
	POOLVILLE ISD (184901)	DAEP PLACEMENT		6	5
			Total for POOLVILLE ISD (184901)	6	5
	RIO VISTA ISD (126907)	DAEP PLACEMENT		0	*
		EXPULSION TO A JJAEP		0	*
			Total for RIO VISTA ISD (126907)	0	7
	SANGER ISD (061908)	DAEP PLACEMENT		20	*
		EXPULSION TO A JJAEP		0	*
			Total for SANGER ISD (061908)	20	33
	SANTO ISD (182904)	DAEP PLACEMENT		*	7
			Total for SANTO ISD (182904)	*	7
	SIVELLS BEND ISD (049909)	DAEP PLACEMENT		*	*
			Total for SIVELLS BEND ISD (049909)	*	*
	SLIDELL ISD (249908)	DAEP PLACEMENT		*	*
			Total for SLIDELL ISD (249908)	*	*
	SPRINGTOWN ISD (184902)	DAEP PLACEMENT		25	86
			Total for SPRINGTOWN ISD (184902)	25	86
	STEPHENVILLE (072903)	DAEP PLACEMENT		17	45
			Total for STEPHENVILLE (072903)	17	45
	STRAWN ISD (182905)	EXPULSION TO A DAEP		*	*
	· · · ·		Total for STRAWN ISD (182905)	*	*
	VALLEY VIEW ISD (049903)	DAEP PLACEMENT		*	*
		EXPULSION TO A DAEP		*	*
			Total for VALLEY VIEW ISD (049903)	*	7
	VENUS ISD (126908)	DAEP PLACEMENT		18	61
		EXPULSION TO A JJAEP		0	5
			Total for VENUS ISD (126908)	18	66
	WEATHERFORD ISD (184903)	DAEP PLACEMENT		29	116
			Total for WEATHERFORD ISD (184903)	29	116
	WHITE SETTLEMENT ISD (220920)	DAEP PLACEMENT		*	*
		EXPULSION TO A JJAEP		*	*
			Total for WHITE SETTLEMENT ISD (220920)	29	104
			Total for 11	3,162	10,879
and To	otal			3,162	10,879

Region	District	Disc Action	SE#	NSE#
10	ALLEN ISD (043901)	DAEP PLACEMENT	*	122
		EXPULSION TO A JJAEP	*	11
		Total for ALLEN ISD (043901)	44	133
	ANNA ISD (043902)	DAEP PLACEMENT	0	*
		EXPULSION TO A JJAEP	0	*
		Total for ANNA ISD (043902)	0	11
	AVALON ISD (070901)	DAEP PLACEMENT	*	*
		Total for AVALON ISD (070901)	*	*
	BELLS ISD (091901)	DAEP PLACEMENT	0	*
	r	Total for BELLS ISD (091901)	0	*
	BLAND ISD (116915)	DAEP PLACEMENT	*	6
		Total for BLAND ISD (116915)	*	6
	BLUE RIDGE ISD (043917)	DAEP PLACEMENT	*	10
		EXPULSION TO A JJAEP	*	0
		Total for BLUE RIDGE ISD (043917)	6	10
	BOLES ISD (116916)	DAEP PLACEMENT	0	6
		Total for BOLES ISD (116916)	0	6
	BONHAM ISD (074903)		10	39
		Total for BONHAM ISD (074903)	10	39
	CADDO MILLS ISD (116901)		12	48
		Total for CADDO MILLS ISD (116901)	12	48
	CANTON ISD (234902)	DAEP PLACEMENT EXPULSION TO A DAEP	*	*
		Total for CANTON ISD (234902)	*	10
	CARROLLTON-FARMERS BRANCH ISD (057903)	DAEP PLACEMENT	142	597
	CARROLLTON-FARMERS BRANCH ISD (057903)	EXPULSION TO A JJAEP	142	597
		Total for CARROLLTON-FARMERS BRANCH ISD (057903)	157	648
	CEDAR HILL ISD (057904)	DAEP PLACEMENT	*	286
		EXPULSION TO A JJAEP	*	37
		Total for CEDAR HILL ISD (057904)	58	323
	CELESTE ISD (116902)	DAEP PLACEMENT	8	9
		Total for CELESTE ISD (116902)	8	9
	CELINA ISD (043903)	DAEP PLACEMENT	*	*
		EXPULSION TO A JJAEP	*	*
	1	Total for CELINA ISD (043903)	*	5
	COLLINSVILLE ISD (091902)	DAEP PLACEMENT	*	10
		Total for COLLINSVILLE ISD (091902)	*	10
	COMMERCE ISD (116903)	DAEP PLACEMENT	23	52

Total for COMMERCE ISD (116903) 23 52

		Total for COMMERCE ISD (116903)	23	52
egion	District	Disc Action	SE#	NSE#
)	COMMUNITY ISD (043918)	DAEP PLACEMENT	*	ŕ
		EXPULSION TO A JJAEP	*	*
		Total for COMMUNITY ISD (043918)	*	16
	COPPELL ISD (057922)	DAEP PLACEMENT	*	*
		EXPULSION TO A JJAEP	*	*
	·	Total for COPPELL ISD (057922)	16	75
	CRANDALL ISD (129901)	DAEP PLACEMENT	8	22
	· · · ·	Total for CRANDALL ISD (129901)	8	22
	DALLAS ISD (057905)	DAEP PLACEMENT	563	2,511
		EXPULSION TO A JJAEP	28	431
	·	Total for DALLAS ISD (057905)	591	2,942
	DENISON ISD (091903)	DAEP PLACEMENT	40	60
		Total for DENISON ISD (091903)	40	60
	DESOTO ISD (057906)	DAEP PLACEMENT	76	221
		EXPULSION TO A JJAEP	7	24
		Total for DESOTO ISD (057906)	83	245
	DUNCANVILLE ISD (057907)	DAEP PLACEMENT	176	790
		EXPULSION TO A JJAEP	13	37
		Total for DUNCANVILLE ISD (057907)	189	827
	ECTOR ISD (074905)	DAEP PLACEMENT	0	7
		Total for ECTOR ISD (074905)	0	7
	ENNIS ISD (070903)	DAEP PLACEMENT	108	237
	[	Total for ENNIS ISD (070903)	108	237
	FARMERSVILLE ISD (043904)	DAEP PLACEMENT	*	35
		EXPULSION TO A JJAEP	*	6
		Total for FARMERSVILLE ISD (043904)	12	41
	FERRIS ISD (070905)	DAEP PLACEMENT	44	86
		Total for FERRIS ISD (070905)	44	86
	FORNEY ISD (129902)	DAEP PLACEMENT	14	79
		Total for FORNEY ISD (129902)	14	79
	FRISCO ISD (043905)	DAEP PLACEMENT	*	177
		EXPULSION TO A JJAEP	*	17
		Total for FRISCO ISD (043905)	45	194
	GARLAND ISD (057909)	DAEP PLACEMENT	147	713
		EXPULSION TO A JJAEP	7	51
	1	Total for GARLAND ISD (057909)	154	764
	GRAND PRAIRIE ISD (057910)	DAEP PLACEMENT	318	1,285
		EXPULSION TO A DAEP	*	1,200
		EXPUESION TO A DAEP EXPUESION TO A JAEP	*	*

Total for GRAND PRAIRIE ISD (057910) 330 1,340

Region	District	Disc Action	SE#	NSE#
10	GREENVILLE ISD (116905)	DAEP PLACEMENT	50	197
		Total for GREENVILLE ISD (116905)	50	197
	GUNTER ISD (091917)	DAEP PLACEMENT	16	*
		EXPULSION TO A DAEP	0	*
		Total for GUNTER ISD (091917)	16	9
	HIGHLAND PARK ISD (057911)	DAEP PLACEMENT	9	39
		EXPULSION TO A DAEP	*	*
		EXPULSION TO A JJAEP	*	*
		Total for HIGHLAND PARK ISD (057911)	11	43
	HONEY GROVE ISD (074907)	DAEP PLACEMENT	0	*
	· · · ·	Total for HONEY GROVE ISD (074907)	0	*
	HOWE ISD (091905)	DAEP PLACEMENT	*	22
	· · · ·	Total for HOWE ISD (091905)	*	22
	IRVING ISD (057912)	DAEP PLACEMENT	*	1,033
		EXPULSION TO A JJAEP	*	45
		Total for IRVING ISD (057912)	173	1,078
	ITALY ISD (070907)	DAEP PLACEMENT	*	. 11
		Total for ITALY ISD (070907)	*	11
	KAUFMAN ISD (129903)	DAEP PLACEMENT	26	77
		Total for KAUFMAN ISD (129903)	26	77
	KEMP ISD (129904)	DAEP PLACEMENT	10	30
		Total for KEMP ISD (129904)	10	30
	LANCASTER ISD (057913)	DAEP PLACEMENT	*	34
		EXPULSION TO A DAEP	*	*
		EXPULSION TO A JJAEP	*	*
		Total for LANCASTER ISD (057913)	*	44
	LONE OAK ISD (116906)	DAEP PLACEMENT	*	*
		Total for LONE OAK ISD (116906)	*	*
	LOVEJOY ISD (043919)	DAEP PLACEMENT	*	5
		Total for LOVEJOY ISD (043919)	*	5
	MABANK ISD (129905)	DAEP PLACEMENT	35	60
		Total for MABANK ISD (129905)	35	60
	MAYPEARL ISD (070915)	DAEP PLACEMENT	*	*
		Total for MAYPEARL ISD (070915)	*	*
	MCKINNEY ISD (043907)	DAEP PLACEMENT	48	178
		EXPULSION TO A JJAEP	7	24
		Total for MCKINNEY ISD (043907)	55	202
	MELISSA ISD (043908)	DAEP PLACEMENT	*	*
i		EXPULSION TO A JJAEP	*	*

Total for MELISSA ISD (043908) \*

13

NSE#	SE#	Disc Action	District
1,852	840	DAEP PLACEMENT	MESQUITE ISD (057914)
59	14	EXPULSION TO A JJAEP	
1,911	854	Total for MESQUITE ISD (057914)	
153	59	DAEP PLACEMENT	MIDLOTHIAN ISD (070908)
153	59	Total for MIDLOTHIAN ISD (070908)	
*	*	DAEP PLACEMENT	MILFORD ISD (070909)
*	*	Total for MILFORD ISD (070909)	
24	24	DAEP PLACEMENT	PALMER ISD (070910)
24	24	Total for PALMER ISD (070910)	
379	123	DAEP PLACEMENT	PLANO ISD (043910)
32	12	EXPULSION TO A JJAEP	
411	135	Total for PLANO ISD (043910)	
34	14	DAEP PLACEMENT	POTTSBORO ISD (091913)
8	0	EXPULSION TO A DAEP	
42	14	Total for POTTSBORO ISD (091913)	
40	*	DAEP PLACEMENT	PRINCETON ISD (043911)
0	*	EXPULSION TO A JJAEP	
40	17	Total for PRINCETON ISD (043911)	
*	*	DAEP PLACEMENT	PROSPER ISD (043912)
*	*	EXPULSION TO A JJAEP	
11	*	Total for PROSPER ISD (043912)	
92	27	DAEP PLACEMENT	QUINLAN ISD (116908)
92	27	Total for QUINLAN ISD (116908)	
179	91	DAEP PLACEMENT	RED OAK ISD (070911)
179	91	Total for RED OAK ISD (070911)	
364	*	DAEP PLACEMENT	RICHARDSON ISD (057916)
14	*	EXPULSION TO A JJAEP	
378	146	Total for RICHARDSON ISD (057916)	
*	47	DAEP PLACEMENT	ROCKWALL ISD (199901)
*	0	EXPULSION TO A DAEP	
146	47	Total for ROCKWALL ISD (199901)	
70	23	DAEP PLACEMENT	ROYSE CITY ISD (199902)
70	23	Total for ROYSE CITY ISD (199902)	· · · ·
7	6	DAEP PLACEMENT	S AND S CISD (091914)
7	6	Total for S AND S CISD (091914)	
10	6	DAEP PLACEMENT	SCURRY-ROSSER ISD (129910)
10	6	Total for SCURRY-ROSSER ISD (129910)	
113	61	DAEP PLACEMENT	SHERMAN ISD (091906)
16	13	EXPULSION TO A DAEP	- (

Total for SHERMAN ISD (091906)

74

129

Region	District	Disc Action	SE#	NSE#
10	TERRELL ISD (129906)	DAEP PLACEMENT	91	186
		Total for TERRELL ISD (129906)	91	186
	TOM BEAN ISD (091918)	DAEP PLACEMENT	*	*
		Total for TOM BEAN ISD (091918)	*	*
	TRENTON ISD (074912)	DAEP PLACEMENT	*	*
		Total for TRENTON ISD (074912)	*	*
	VAN ALSTYNE ISD (091908)	DAEP PLACEMENT	*	*
		EXPULSION TO A DAEP	*	*
		Total for VAN ALSTYNE ISD (091908)	*	*
	WAXAHACHIE ISD (070912)	DAEP PLACEMENT	*	*
		EXPULSION TO A DAEP	*	*
		Total for WAXAHACHIE ISD (070912)	103	207
	WHITESBORO ISD (091909)	DAEP PLACEMENT	21	50
		Total for WHITESBORO ISD (091909)	21	50
	WHITEWRIGHT ISD (091910)	DAEP PLACEMENT	6	*
		Total for WHITEWRIGHT ISD (091910)	6	*
	WILLS POINT ISD (234907)	DAEP PLACEMENT	10	*
		EXPULSION TO A DAEP	0	*
		Total for WILLS POINT ISD (234907)	10	20
	WOLFE CITY ISD (116909)	DAEP PLACEMENT	*	*
		Total for WOLFE CITY ISD (116909)	*	*
	WYLIE ISD (043914)	DAEP PLACEMENT	32	86
		EXPULSION TO A JJAEP	0	7
		Total for WYLIE ISD (043914)	32	93
		Total for 10	4,152	14,222
Grand To	otal		4,152	14,222

Region	District	Disc Action	SE#	NSE#
9	ARCHER CITY ISD (005901)	DAEP PLACEMENT	*	14
		Total for ARCHER CITY ISD (005901)	*	14
	BELLEVUE ISD (039904)	DAEP PLACEMENT	*	*
		Total for BELLEVUE ISD (039904)	*	*
	BOWIE ISD (169901)	DAEP PLACEMENT	11	57
		Total for BOWIE ISD (169901)	11	57
	BURKBURNETT ISD (243901)	DAEP PLACEMENT	15	*
		EXPULSION TO A JJAEP	0	*
		Total for BURKBURNETT ISD (243901)	15	60
	CHILLICOTHE ISD (099902)	DAEP PLACEMENT	*	5
		Total for CHILLICOTHE ISD (099902)	*	5
	CITY VIEW ISD (243906)	DAEP PLACEMENT	7	*
		EXPULSION TO A JJAEP	0	*
	1	Total for CITY VIEW ISD (243906)	7	33
	CROWELL ISD (078901)	DAEP PLACEMENT	*	0
		Total for CROWELL ISD (078901)	*	0
	ELECTRA ISD (243902)	DAEP PLACEMENT	*	6
	1	Total for ELECTRA ISD (243902)	*	6
	FORESTBURG ISD (169910)	DAEP PLACEMENT	0	*
		Total for FORESTBURG ISD (169910)	0	*
	GOLD BURG ISD (169906)	DAEP PLACEMENT	0	*
	1	Total for GOLD BURG ISD (169906)	0	*
	GRAHAM ISD (252901)	DAEP PLACEMENT	9	61
		Total for GRAHAM ISD (252901)	9	61
	HARROLD ISD (244901)	DAEP PLACEMENT	0	*
		Total for HARROLD ISD (244901)	0	*
	HENRIETTA ISD (039902)	DAEP PLACEMENT	13	39
		Total for HENRIETTA ISD (039902)	13	39
	HOLLIDAY ISD (005902)	DAEP PLACEMENT	8	*
	1	Total for HOLLIDAY ISD (005902)	8	*
	IOWA PARK CISD (243903)	DAEP PLACEMENT	7	35
		Total for IOWA PARK CISD (243903)	7	35
	JACKSBORO ISD (119902)	DAEP PLACEMENT	14	32
	1	Total for JACKSBORO ISD (119902)	14	32
	KNOX CITY-O'BRIEN CISD (138902)	DAEP PLACEMENT	*	6
	1	Total for KNOX CITY-O'BRIEN CISD (138902)	*	6
	MUNDAY CISD (138903)	DAEP PLACEMENT	13	*
		EXPULSION TO A DAEP	0	*

Total for MUNDAY CISD (13	38903) 13	63
	,0	00

M	IUNDAY CISD (1389	<del>)</del> 03)	13	6
			SE#	NSE
			*	
			*	
W	VCASTLE ISD (2529	<del>)</del> 02)	*	
			*	
r١	NOCONA ISD (1699	<del>)</del> 02)	*	
			6	
fo	or OLNEY ISD (2529	<del>)</del> 03)	6	
			0	
N	I-WHITT CISD (1199	<del>)</del> 03)	0	
			*	
PE	ETROLIA ISD (0399	<del>)</del> 03)	*	
			0	
r (	QUANAH ISD (0999	<del>)</del> 03)	0	
			0	
r S	SAINT JO ISD (1699	<del>)</del> 11)	) 6 ) 6 0 ) 0 * ) * * 0 ) * * 0 ) 0 0 ) 0 0 ) 0 0 ) 0 * * 18 18 * * * * * * * * * * * * *	
			*	
SE	EYMOUR ISD (0129	<del>)</del> 01)	*	
			18	4
r١	VERNON ISD (2449	<del>)</del> 03)	18	4
			*	56
			*	1
IT.	TA FALLS ISD (2439	<del>)</del> 05)	254	57
			*	
NC	OODSON ISD (2249	<del>)</del> 02)	*	
	Total for	r 09	390	1,06
			390	1,06

Region	District	Disc Action		SE#	NSE#
8	ATLANTA ISD (034901)	DAEP PLACEMENT		25	56
			Total for ATLANTA ISD (034901)	25	56
	AVERY ISD (194902)	DAEP PLACEMENT		*	7
			Total for AVERY ISD (194902)	*	7
	BLOOMBURG ISD (034909)	DAEP PLACEMENT		8	9
			Total for BLOOMBURG ISD (034909)	8	9
	CHAPEL HILL ISD (225906)	DAEP PLACEMENT		*	*
		EXPULSION TO A DAEP		*	*
	1		Total for CHAPEL HILL ISD (225906)	*	20
	CHISUM ISD (139905)	DAEP PLACEMENT		*	6
	1		Total for CHISUM ISD (139905)	*	6
	CLARKSVILLE ISD (194904)	DAEP PLACEMENT		18	25
			Total for CLARKSVILLE ISD (194904)	18	25
	COMO-PICKTON CISD (112908)	DAEP PLACEMENT		*	*
			Total for COMO-PICKTON CISD (112908)	*	*
	COOPER ISD (060902)	DAEP PLACEMENT		7	14
			Total for COOPER ISD (060902)	7	14
	DAINGERFIELD-LONE STAR ISD (172902)	DAEP PLACEMENT		*	*
		EXPULSION TO A DAEP		*	*
			Total for DAINGERFIELD-LONE STAR ISD (172902)	-	
	DEKALB ISD (019901)	DAEP PLACEMENT		5 5	20 20
			Total for DEKALB ISD (019901)	Э *	15
-	DETROIT ISD (194905)	DAEP PLACEMENT	Total for DETROIT ISD (194905)	*	15
	FANNINDEL ISD (060914)	DAEP PLACEMENT	Total for DETROIT ISD (194905)	*	10
	[FAMMINDEL ISD (000914)	DAEF FLACEMENT	Total for FANNINDEL ISD (060914)	*	*
	HARTS BLUFF ISD (225907)	DAEP PLACEMENT		*	*
	TIARTS BEOTT ISD (223907)	DALFFLAGEMENT	Total for HARTS BLUFF ISD (225907)	*	*
	HOOKS ISD (019902)	DAEP PLACEMENT		*	9
		BAETTERGEMENT	Total for HOOKS ISD (019902)	*	9
	HUGHES SPRINGS ISD (034903)	DAEP PLACEMENT		*	10
		BALL PERCENTENT	Total for HUGHES SPRINGS ISD (034903)	*	10
	JEFFERSON ISD (155901)	DAEP PLACEMENT		35	108
			Total for JEFFERSON ISD (155901)	35	108
	LIBERTY-EYLAU ISD (019908)	DAEP PLACEMENT		42	83
			Total for LIBERTY-EYLAU ISD (019908)	42	83
	LINDEN-KILDARE CISD (034905)	DAEP PLACEMENT		5	9
		•	Total for LINDEN-KILDARE CISD (034905)	5	9

Region	District	Disc Action		SE#	NSE#
8	MALTA ISD (019910)	DAEP PLACEMENT		*	*
			Total for MALTA ISD (019910)	*	*
	MAUD ISD (019903)	DAEP PLACEMENT		*	*
			Total for MAUD ISD (019903)	*	*
	MCLEOD ISD (034906)	DAEP PLACEMENT		*	*
	· · · ·		Total for MCLEOD ISD (034906)	*	*
	MILLER GROVE ISD (112907)	DAEP PLACEMENT		*	6
			Total for MILLER GROVE ISD (112907)	*	6
	MOUNT PLEASANT ISD (225902)	DAEP PLACEMENT		18	78
			Total for MOUNT PLEASANT ISD (225902)	18	78
	MOUNT VERNON ISD (080901)	DAEP PLACEMENT		7	20
			Total for MOUNT VERNON ISD (080901)	7	20
	NEW BOSTON ISD (019905)	DAEP PLACEMENT		19	30
			Total for NEW BOSTON ISD (019905)	19	30
	NORTH LAMAR ISD (139911)	DAEP PLACEMENT		17	38
			Total for NORTH LAMAR ISD (139911)	17	38
	PARIS ISD (139909)	DAEP PLACEMENT		*	168
		EXPULSION TO A DAEP		*	11
			Total for PARIS ISD (139909)	56	179
	PEWITT CISD (172905)	DAEP PLACEMENT		*	18
			Total for PEWITT CISD (172905)	*	18
	PITTSBURG ISD (032902)	DAEP PLACEMENT		29	76
			Total for PITTSBURG ISD (032902)	29	76
	PLEASANT GROVE ISD (019912)	DAEP PLACEMENT		6	27
			Total for PLEASANT GROVE ISD (019912)	6	27
	PRAIRILAND ISD (139912)	DAEP PLACEMENT		*	9
			Total for PRAIRILAND ISD (139912)	*	9
	QUEEN CITY ISD (034907)	DAEP PLACEMENT		30	57
			Total for QUEEN CITY ISD (034907)	30	57
	RED LICK ISD (019911)	DAEP PLACEMENT		*	0
			Total for RED LICK ISD (019911)	*	0
	REDWATER ISD (019906)	DAEP PLACEMENT		8	13
			Total for REDWATER ISD (019906)	8	13
	RIVERCREST ISD (194903)	DAEP PLACEMENT		*	7
	F		Total for RIVERCREST ISD (194903)	*	7
	ROXTON ISD (139908)	DAEP PLACEMENT		*	*
	F		Total for ROXTON ISD (139908)	*	*
	SALTILLO ISD (112909)	DAEP PLACEMENT		*	0
			Total for SALTILLO ISD (112909)	*	0

Region	District	Disc Action	SE#	NSE#
8	SIMMS ISD (019909)	DAEP PLACEMENT	5	*
		Total for SIMMS ISD (019909)	5	*
	SULPHUR BLUFF ISD (112910)	DAEP PLACEMENT	0	*
		Total for SULPHUR BLUFF ISD (112910)	0	*
	SULPHUR SPRINGS ISD (112901)	DAEP PLACEMENT	*	65
		EXPULSION TO A DAEP	*	21
		Total for SULPHUR SPRINGS ISD (112901)	26	86
	TEXARKANA ISD (019907)	DAEP PLACEMENT	74	118
		EXPULSION TO A DAEP	*	*
		EXPULSION TO A JJAEP	*	*
		Total for TEXARKANA ISD (019907)	77	127
		Total for 08	477	1,220
Grand To	otal		477	1,220

Region	District	Disc Action		SE#	NSE#
7	ALBA-GOLDEN ISD (250906)	DAEP PLACEMENT		*	*
			Total for ALBA-GOLDEN ISD (250906)	*	*
	ALTO ISD (037901)	DAEP PLACEMENT		*	8
	· · ·	· · · · · · · · · · · · · · · · · · ·	Total for ALTO ISD (037901)	*	8
	ARP ISD (212901)	DAEP PLACEMENT		*	*
		EXPULSION TO A JJAEP		*	*
			Total for ARP ISD (212901)	5	19
	ATHENS ISD (107901)	DAEP PLACEMENT		10	*
		EXPULSION TO A DAEP		0	*
			Total for ATHENS ISD (107901)	10	46
	BECKVILLE ISD (183901)	DAEP PLACEMENT		6	*
			Total for BECKVILLE ISD (183901)	6	*
	BIG SANDY ISD (230901)	DAEP PLACEMENT		*	15
			Total for BIG SANDY ISD (230901)	*	15
	BROADDUS ISD (203902)	DAEP PLACEMENT		*	*
			Total for BROADDUS ISD (203902)	*	*
	BROWNSBORO ISD (107902)	DAEP PLACEMENT		21	58
			Total for BROWNSBORO ISD (107902)	21	58
	BULLARD ISD (212902)	DAEP PLACEMENT		12	16
		EXPULSION TO A DAEP		*	*
		EXPULSION TO A JJAEP		*	*
			Total for BULLARD ISD (212902)	15	18
	CARLISLE ISD (201913)	DAEP PLACEMENT		*	17
			Total for CARLISLE ISD (201913)	*	17
	CARTHAGE ISD (183902)	DAEP PLACEMENT		51	121
			Total for CARTHAGE ISD (183902)	51	121
	CAYUGA ISD (001902)	DAEP PLACEMENT		*	*
		EXPULSION TO A DAEP		*	*
			Total for CAYUGA ISD (001902)	*	*
	CENTER ISD (210901)	DAEP PLACEMENT		23	78
			Total for CENTER ISD (210901)	23	78
	CENTRAL HEIGHTS ISD (174908)	DAEP PLACEMENT		5	5
			Total for CENTRAL HEIGHTS ISD (174908)	5	5
	CENTRAL ISD (003907)	DAEP PLACEMENT		9	17
			Total for CENTRAL ISD (003907)	9	17
	CHAPEL HILL ISD (212909)	DAEP PLACEMENT		11	*
		EXPULSION TO A JJAEP		0	*
			Total for CHAPEL HILL ISD (212909)	11	54

Region	District	Disc Action		SE#	NSE#
7	CHIRENO ISD (174901)	DAEP PLACEMENT		*	*
	· · · ·	· · · · · · · · · · · · · · · · · · ·	Total for CHIRENO ISD (174901)	*	*
	CROSS ROADS ISD (107904)	DAEP PLACEMENT		*	15
			Total for CROSS ROADS ISD (107904)	*	15
	CUSHING ISD (174902)	DAEP PLACEMENT		*	*
			Total for CUSHING ISD (174902)	*	*
	DIBOLL ISD (003905)	DAEP PLACEMENT		*	59
		EXPULSION TO A DAEP		*	0
			Total for DIBOLL ISD (003905)	5	59
	DOUGLASS ISD (174911)	DAEP PLACEMENT		*	8
			Total for DOUGLASS ISD (174911)	*	8
	EDGEWOOD ISD (234903)	DAEP PLACEMENT		5	8
			Total for EDGEWOOD ISD (234903)	5	8
	ELKHART ISD (001903)	DAEP PLACEMENT		12	8
			Total for ELKHART ISD (001903)	12	8
	ELYSIAN FIELDS ISD (102906)	DAEP PLACEMENT		*	15
			Total for ELYSIAN FIELDS ISD (102906)	*	15
	EUSTACE ISD (107905)	DAEP PLACEMENT		6	22
			Total for EUSTACE ISD (107905)	6	22
	FRANKSTON ISD (001904)	DAEP PLACEMENT		*	6
			Total for FRANKSTON ISD (001904)	*	6
	FRUITVALE ISD (234909)	DAEP PLACEMENT		*	*
			Total for FRUITVALE ISD (234909)	*	*
	GARRISON ISD (174903)	DAEP PLACEMENT		*	*
		EXPULSION TO A DAEP		*	*
			Total for GARRISON ISD (174903)	5	*
	GARY ISD (183904)	DAEP PLACEMENT		*	*
			Total for GARY ISD (183904)	*	*
	GILMER ISD (230902)	DAEP PLACEMENT		12	*
		EXPULSION TO A DAEP		0	*
	- 1	F	Total for GILMER ISD (230902)	12	43
	GLADEWATER ISD (092901)	DAEP PLACEMENT		8	46
	- 1	F	Total for GLADEWATER ISD (092901)	8	46
	GRAND SALINE ISD (234904)	DAEP PLACEMENT		11	11
			Total for GRAND SALINE ISD (234904)	11	11
	HALLSVILLE ISD (102904)	DAEP PLACEMENT		*	*
		EXPULSION TO A DAEP		*	*
			Total for HALLSVILLE ISD (102904)	*	31
	HARLETON ISD (102905)	DAEP PLACEMENT		*	8
			Total for HARLETON ISD (102905)	*	8

Region	District	Disc Action		SE#	NSE#
7	HARMONY ISD (230905)	DAEP PLACEMENT		*	*
			Total for HARMONY ISD (230905)	*	*
	HAWKINS ISD (250902)	DAEP PLACEMENT		*	*
			Total for HAWKINS ISD (250902)	*	*
	HEMPHILL ISD (202903)	DAEP PLACEMENT		*	*
			Total for HEMPHILL ISD (202903)	*	*
	HENDERSON ISD (201902)	DAEP PLACEMENT		51	89
			Total for HENDERSON ISD (201902)	51	89
	HUDSON ISD (003902)	DAEP PLACEMENT		14	72
			Total for HUDSON ISD (003902)	14	72
	HUNTINGTON ISD (003904)	DAEP PLACEMENT		12	17
			Total for HUNTINGTON ISD (003904)	12	17
	JACKSONVILLE ISD (037904)	DAEP PLACEMENT EXPULSION TO A DAEP		*	
		EXPOLSION TO A DAEP	Total for JACKSONVILLE ISD (037904)	14	106
	JOAQUIN ISD (210902)	DAEP PLACEMENT	TOTAL TOF JACKSONVILLE ISD (03/904)	14	15
	JOAQUIN ISD (210902)	EXPULSION TO A DAEP		*	13 0
		EXPOSSION TO A DAEP	Total for JOAQUIN ISD (210902)	8	15
	KARNACK ISD (102901)	DAEP PLACEMENT	Total 101 50AQ014 13D (210902)	*	
	KARNACK ISD (102901)	DAEF FLACEMENT	Total for KARNACK ISD (102901)	*	,
	KILGORE ISD (092902)	DAEP PLACEMENT		19	*
	REGORE 13D (092902)	EXPULSION TO A DAEP		0	
		EXI DEGION TO A DAEL	Total for KILGORE ISD (092902)	19	55
	LANEVILLE ISD (201903)	DAEP PLACEMENT		*	
		BREFFERGEMENT	Total for LANEVILLE ISD (201903)	*	*
	LAPOYNOR ISD (107910)	DAEP PLACEMENT		*	*
			Total for LAPOYNOR ISD (107910)	*	,
	LEVERETTS CHAPEL ISD (201904)	DAEP PLACEMENT		*	*
			Total for LEVERETTS CHAPEL ISD (201904)	*	k
	LINDALE ISD (212903)	DAEP PLACEMENT		34	73
			Total for LINDALE ISD (212903)	34	73
	LONGVIEW ISD (092903)	DAEP PLACEMENT		94	166
	· · ·	<u>.</u>	Total for LONGVIEW ISD (092903)	94	166
	LUFKIN ISD (003903)	DAEP PLACEMENT		99	269
			Total for LUFKIN ISD (003903)	99	269
	MALAKOFF ISD (107906)	DAEP PLACEMENT		21	37
			Total for MALAKOFF ISD (107906)	21	37
	MARSHALL ISD (102902)	DAEP PLACEMENT		67	212
			Total for MARSHALL ISD (102902)	67	212
	MARTINS MILL ISD (234905)	DAEP PLACEMENT		*	,
			Total for MARTINS MILL ISD (234905)	*	*
	MARTINSVILLE ISD (174909)	DAEP PLACEMENT		*	*
			Total for MARTINSVILLE ISD (174909)	*	*
	MINEOLA ISD (250903)	DAEP PLACEMENT		5	14
			Total for MINEOLA ISD (250903)	5	14

MOUNT ENTERPRISE ISD (201907)	DAEP PLACEMENT		*	*
		Total for MOUNT ENTERPRISE ISD (201907)	*	*

NSE#	SE#		Disc Action	District	Region
*	80		DAEP PLACEMENT	NACOGDOCHES ISD (174904)	7
*	0		EXPULSION TO A DAEP		
422	80	Total for NACOGDOCHES ISD (174904)			
*	*		DAEP PLACEMENT	NECHES ISD (001906)	
*	*	Total for NECHES ISD (001906)			
7	9		DAEP PLACEMENT	NEW DIANA ISD (230906)	
7	9	Total for NEW DIANA ISD (230906)			
6	*		DAEP PLACEMENT	NEW SUMMERFIELD ISD (037908)	
6	*	Total for NEW SUMMERFIELD ISD (037908)			
*	*		DAEP PLACEMENT	ORE CITY ISD (230903)	
*	*	Total for ORE CITY ISD (230903)			
7	*		DAEP PLACEMENT	OVERTON ISD (201908)	
7	*	Total for OVERTON ISD (201908)			
76	39		DAEP PLACEMENT	PALESTINE ISD (001907)	
76	39	Total for PALESTINE ISD (001907)			
78	20		DAEP PLACEMENT	PINE TREE ISD (092904)	
5	0		EXPULSION TO A DAEP		
83	20	Total for PINE TREE ISD (092904)			
9	*		DAEP PLACEMENT	QUITMAN ISD (250904)	
9	*	Total for QUITMAN ISD (250904)			
19	14		DAEP PLACEMENT	RAINS ISD (190903)	
19	14	Total for RAINS ISD (190903)			
30	12		DAEP PLACEMENT	RUSK ISD (037907)	
30	12	Total for RUSK ISD (037907)			
10	0		DAEP PLACEMENT	SABINE ISD (092906)	
10	0	Total for SABINE ISD (092906)			
*	0		DAEP PLACEMENT	SAN AUGUSTINE ISD (203901)	
*	0		EXPULSION TO A DAEP		
15	0	Total for SAN AUGUSTINE ISD (203901)			
13	*		DAEP PLACEMENT	SHELBYVILLE ISD (210903)	
13	*	Total for SHELBYVILLE ISD (210903)			
*	*		DAEP PLACEMENT	SLOCUM ISD (001909)	
*	*	Total for SLOCUM ISD (001909)			
*	0		EXPULSION TO A DAEP	SPRING HILL ISD (092907)	
*	0	Total for SPRING HILL ISD (092907)			
6	0		DAEP PLACEMENT	TENAHA ISD (210904)	
6	0	Total for TENAHA ISD (210904)			
7	5		DAEP PLACEMENT	TIMPSON ISD (210905)	
7	5	Total for TIMPSON ISD (210905)			
8	*		DAEP PLACEMENT	TRINIDAD ISD (107907)	
8	*	Total for TRINIDAD ISD (107907)			

Region	District	Disc Action		SE#	NSE#
7	TROUP ISD (212904)	DAEP PLACEMENT		*	17
		EXPULSION TO A DAEP		*	*
		EXPULSION TO A JJAEP		*	*
		·	Total for TROUP ISD (212904)	5	19
	TYLER ISD (212905)	DAEP PLACEMENT		90	232
		EXPULSION TO A JJAEP		12	35
	·	·	Total for TYLER ISD (212905)	102	267
	UNION GROVE ISD (230908)	DAEP PLACEMENT		*	*
		· · · · · · · · · · · · · · · · · · ·	Total for UNION GROVE ISD (230908)	*	*
	UNION HILL ISD (230904)	DAEP PLACEMENT		*	5
			Total for UNION HILL ISD (230904)	*	5
	VAN ISD (234906)	DAEP PLACEMENT		13	20
			Total for VAN ISD (234906)	13	20
	WASKOM ISD (102903)	DAEP PLACEMENT		20	19
		Diver i Diverti	Total for WASKOM ISD (102903)	20	19
	WELLS ISD (037909)	DAEP PLACEMENT		*	*
			Total for WELLS ISD (037909)	*	*
	WEST RUSK ISD (201914)	DAEP PLACEMENT		*	19
			Total for WEST RUSK ISD (201914)	*	19
	WESTWOOD ISD (001908)	DAEP PLACEMENT		13	32
		BREFFERGEMENT	Total for WESTWOOD ISD (001908)	13	32
	WHITE OAK ISD (092908)	DAEP PLACEMENT		*	*
		EXPULSION TO A DAEP		*	*
			Total for WHITE OAK ISD (092908)	*	18
	WHITEHOUSE ISD (212906)	DAEP PLACEMENT		19	65
		EXPULSION TO A JJAEP		5	16
			Total for WHITEHOUSE ISD (212906)	24	81
	WINNSBORO ISD (250907)	DAEP PLACEMENT		*	11
		BAEL LEVOEWEIG	Total for WINNSBORO ISD (250907)	*	11
	WINONA ISD (212910)	DAEP PLACEMENT		5	19
	WINGINA IOD (212310)		Total for WINONA ISD (212910)	5	19
	WODEN ISD (174906)	DAEP PLACEMENT		5	5
	WODEN IGD (174300)	DALI TEACEMENT	Total for WODEN ISD (174906)	5	5
	YANTIS ISD (250905)	DAEP PLACEMENT		*	10
	TANTIO IOD (200303)	DALI TEACEMENT	Total for YANTIS ISD (250905)	*	10
	ZAVALLA ISD (003906)	DAEP PLACEMENT	Total for TAN10 15D (250305)	*	5
			Total for ZAVALLA ISD (003906)	*	5
			Total for 07	1,094	3,170
Grand Tota	51		Total for 07	1,094	3,170
				1,094	3,170

Region	District	Disc Action	SE#	NSE#
6	ANDERSON-SHIRO CISD (093901)	DAEP PLACEMENT	*	*
		Total for ANDERSON-SHIRO CISD (093901)	*	*
	APPLE SPRINGS ISD (228905)	DAEP PLACEMENT	*	*
		Total for APPLE SPRINGS ISD (228905)	*	*
	BELLVILLE ISD (008901)	DAEP PLACEMENT	9	24
		Total for BELLVILLE ISD (008901)	9	24
	BIG SANDY ISD (187901)	DAEP PLACEMENT	*	*
		Total for BIG SANDY ISD (187901)	*	*
	BRAZOS ISD (008903)	DAEP PLACEMENT	13	23
		Total for BRAZOS ISD (008903)	13	23
	BREMOND ISD (198901)	DAEP PLACEMENT	*	*
		Total for BREMOND ISD (198901)	*	*
	BRENHAM ISD (239901)	DAEP PLACEMENT	*	174
		EXPULSION TO A DAEP	*	0
		Total for BRENHAM ISD (239901)	61	174
	BRYAN ISD (021902)	DAEP PLACEMENT	93	409
		EXPULSION TO A DAEP	*	*
		EXPULSION TO A JJAEP	*	*
		Total for BRYAN ISD (021902)	94	415
	BUCKHOLTS ISD (166907)	DAEP PLACEMENT	*	*
		Total for BUCKHOLTS ISD (166907)	*	*
	BUFFALO ISD (145901)	DAEP PLACEMENT	*	18
		Total for BUFFALO ISD (145901)	*	18
	CALDWELL ISD (026901)	DAEP PLACEMENT	9	32
	1	Total for CALDWELL ISD (026901)	9	32
	CAMERON ISD (166901)	DAEP PLACEMENT	15	48
	1	Total for CAMERON ISD (166901)	15	48
	CENTERVILLE ISD (145902)	DAEP PLACEMENT	*	*
	1	Total for CENTERVILLE ISD (145902)	*	*
	CENTERVILLE ISD (228904)	DAEP PLACEMENT	*	*
	1	Total for CENTERVILLE ISD (228904)	*	*
	COLDSPRING-OAKHURST CISD (204901)	DAEP PLACEMENT	26	102
		Total for COLDSPRING-OAKHURST CISD (204901)	26	102
	COLLEGE STATION ISD (021901)	DAEP PLACEMENT	33	76
		Total for COLLEGE STATION ISD (021901)	33	76
	CONROE ISD (170902)	DAEP PLACEMENT	364	1,585
		EXPULSION TO A JJAEP	33	144
		Total for CONROE ISD (170902)	397	1,729

Region	District	Disc Action	SE#	NSE#
6	CORRIGAN-CAMDEN ISD (187904)	DAEP PLACEMENT	7	23
		Total for CORRIGAN-CAMDEN ISD (187904)	7	23
	CROCKETT ISD (113901)	DAEP PLACEMENT	8	63
		Total for CROCKETT ISD (113901)	8	63
	FRANKLIN ISD (198903)	DAEP PLACEMENT	*	7
		Total for FRANKLIN ISD (198903)	*	7
	GOODRICH ISD (187903)	DAEP PLACEMENT	*	*
		Total for GOODRICH ISD (187903)	*	*
	GRAPELAND ISD (113902)	DAEP PLACEMENT	16	18
		Total for GRAPELAND ISD (113902)	16	18
	GROVETON ISD (228901)	DAEP PLACEMENT	6	13
		Total for GROVETON ISD (228901)	6	13
	HEARNE ISD (198905)	DAEP PLACEMENT	14	35
		Total for HEARNE ISD (198905)	14	35
	HUNTSVILLE ISD (236902)	DAEP PLACEMENT	86	249
		Total for HUNTSVILLE ISD (236902)	86	249
	IOLA ISD (093903)	DAEP PLACEMENT	*	6
		EXPULSION TO A DAEP	*	0
		Total for IOLA ISD (093903)	*	6
	KENNARD ISD (113906)	DAEP PLACEMENT	5	21
		Total for KENNARD ISD (113906)	5	21
	LATEXO ISD (113905)	DAEP PLACEMENT	*	*
		Total for LATEXO ISD (113905)	*	*
	LEGGETT ISD (187906)	DAEP PLACEMENT	*	*
		Total for LEGGETT ISD (187906)	*	*
	LEON ISD (145911)	DAEP PLACEMENT	*	*
		Total for LEON ISD (145911)	*	*
	LIVINGSTON ISD (187907)	DAEP PLACEMENT	*	*
		EXPULSION TO A DAEP	*	*
		Total for LIVINGSTON ISD (187907)	40	121
	LOVELADY ISD (113903)	DAEP PLACEMENT	*	*
		EXPULSION TO A DAEP	*	*
		Total for LOVELADY ISD (113903)	*	*
	MADISONVILLE CISD (154901)	DAEP PLACEMENT	14	35
		Total for MADISONVILLE CISD (154901)	14	35
	MAGNOLIA ISD (170906)	DAEP PLACEMENT	47	147
		EXPULSION TO A JJAEP	7	16
		Total for MAGNOLIA ISD (170906)	54	163
	MILANO ISD (166903)	DAEP PLACEMENT	*	*

Total for MILANO ISD (166903) \* \*

	District	Disc Action	SE#	NSE#
6	MONTGOMERY ISD (170903)	DAEP PLACEMENT	*	64
		EXPULSION TO A JJAEP	*	17
		Total for MONTGOMERY ISD (170903)	19	81
	NAVASOTA ISD (093904)	DAEP PLACEMENT	32	187
		Total for NAVASOTA ISD (093904)	32	187
	NEW CANEY ISD (170908)	DAEP PLACEMENT	114	313
		EXPULSION TO A JJAEP	8	32
		Total for NEW CANEY ISD (170908)	122	345
	NEW WAVERLY ISD (236901)	DAEP PLACEMENT	9	20
		Total for NEW WAVERLY ISD (236901)	9	20
	OAKWOOD ISD (145907)	DAEP PLACEMENT	*	*
		EXPULSION TO A DAEP	*	*
		Total for OAKWOOD ISD (145907)	*	*
	ONALASKA ISD (187910)	DAEP PLACEMENT	14	31
	· · · ·	Total for ONALASKA ISD (187910)	14	31
	RICHARDS ISD (093905)	DAEP PLACEMENT	*	*
		Total for RICHARDS ISD (093905)	*	*
	ROCKDALE ISD (166904)	DAEP PLACEMENT	36	61
		Total for ROCKDALE ISD (166904)	36	61
	SEALY ISD (008902)	DAEP PLACEMENT	15	31
		Total for SEALY ISD (008902)	15	31
	SHEPHERD ISD (204904)	DAEP PLACEMENT	5	41
		Total for SHEPHERD ISD (204904)	5	41
	SNOOK ISD (026903)	DAEP PLACEMENT	*	12
		Total for SNOOK ISD (026903)	*	12
	SOMERVILLE ISD (026902)	DAEP PLACEMENT	7	10
		Total for SOMERVILLE ISD (026902)	7	10
	SPLENDORA ISD (170907)	DAEP PLACEMENT	*	131
		EXPULSION TO A JJAEP	*	11
		Total for SPLENDORA ISD (170907)	12	142
	TRINITY ISD (228903)	DAEP PLACEMENT	*	*
		EXPULSION TO A DAEP	*	*
		Total for TRINITY ISD (228903)	15	57
	WILLIS ISD (170904)	DAEP PLACEMENT	*	93
		EXPULSION TO A JJAEP	*	13
		Total for WILLIS ISD (170904)	25	106
		Total for 06	1,245	4,562
Grand Tota	al		1,245	4,562
			1,2-10	

legion	District	Disc Action	SE#	NSE#
5	BEAUMONT ISD (123910)	DAEP PLACEMENT	127	795
		EXPULSION TO A DAEP	0	*
		EXPULSION TO A JJAEP	8	*
		Total for BEAUMONT ISD (123910)	135	857
	BRIDGE CITY ISD (181901)	DAEP PLACEMENT	8	34
		Total for BRIDGE CITY ISD (181901)	8	34
	BROOKELAND ISD (121902)	EXPULSION TO A DAEP	*	*
		Total for BROOKELAND ISD (121902)	*	*
	BUNA ISD (121903)	DAEP PLACEMENT	*	14
	· · · ·	Total for BUNA ISD (121903)	*	14
	BURKEVILLE ISD (176901)	DAEP PLACEMENT	*	16
	· · · · ·	Total for BURKEVILLE ISD (176901)	*	16
	CHESTER ISD (229906)	DAEP PLACEMENT	*	7
		EXPULSION TO A DAEP	*	0
		Total for CHESTER ISD (229906)	*	7
	COLMESNEIL ISD (229901)	DAEP PLACEMENT	*	10
		Total for COLMESNEIL ISD (229901)	*	10
	DEWEYVILLE ISD (176903)	DAEP PLACEMENT	*	5
		Total for DEWEYVILLE ISD (176903)	*	5
	EVADALE ISD (121906)	EXPULSION TO A JJAEP	*	*
		Total for EVADALE ISD (121906)	*	*
	HAMSHIRE-FANNETT ISD (123914)	DAEP PLACEMENT	8	42
		EXPULSION TO A DAEP	*	*
		EXPULSION TO A JJAEP	*	*
		Total for HAMSHIRE-FANNETT ISD (123914)	9	52
	HARDIN-JEFFERSON ISD (100905)	DAEP PLACEMENT	8	*
		EXPULSION TO A JJAEP	0	*
		Total for HARDIN-JEFFERSON ISD (100905)	8	25
	HIGH ISLAND ISD (084903)	DAEP PLACEMENT	0	10
		Total for HIGH ISLAND ISD (084903)	Ő	10
	JASPER ISD (121904)	DAEP PLACEMENT	58	162
		Total for JASPER ISD (121904)	58	162
	KIRBYVILLE CISD (121905)	DAEP PLACEMENT	13	38
		Total for KIRBYVILLE CISD (121905)	13	38
	KOUNTZE ISD (100903)	DAEP PLACEMENT	*	
		EXPULSION TO A JJAEP	*	
		Total for KOUNTZE ISD (100903)	11	8
			55	115
	LITTLE CYPRESS-MAURICEVILLE CISD (181908)		55 55	115
		Total for LITTLE CYPRESS-MAURICEVILLE CISD (181908)	55	11:

Region	District	Disc Action	SE#	NSE#
5	LUMBERTON ISD (100907)	DAEP PLACEMENT	11	142
		EXPULSION TO A DAEP	*	*
		EXPULSION TO A JJAEP	*	*
		Total for LUMBERTON ISD (100907)	14	151
	NEDERLAND ISD (123905)	DAEP PLACEMENT	52	154
		EXPULSION TO A DAEP	*	*
		EXPULSION TO A JJAEP	*	*
		Total for NEDERLAND ISD (123905)	57	161
	NEWTON ISD (176902)	DAEP PLACEMENT	22	92
		Total for NEWTON ISD (176902)	22	92
	ORANGEFIELD ISD (181905)	DAEP PLACEMENT	6	14
	· · · · ·	Total for ORANGEFIELD ISD (181905)	6	14
	PORT ARTHUR ISD (123907)	DAEP PLACEMENT	80	309
		EXPULSION TO A DAEP	0	*
		EXPULSION TO A JJAEP	6	*
		Total for PORT ARTHUR ISD (123907)	86	342
	PORT NECHES-GROVES ISD (123908)	DAEP PLACEMENT	35	85
		EXPULSION TO A DAEP	*	*
		EXPULSION TO A JJAEP	*	*
		Total for PORT NECHES-GROVES ISD (123908)	40	92
	SABINE PASS ISD (123913)	DAEP PLACEMENT	*	*
		Total for SABINE PASS ISD (123913)	*	*
	SILSBEE ISD (100904)	DAEP PLACEMENT	42	101
		EXPULSION TO A JJAEP	6	5
		Total for SILSBEE ISD (100904)	48	106
	SPURGER ISD (229905)	DAEP PLACEMENT	5	6
		Total for SPURGER ISD (229905)	5	6
	VIDOR ISD (181907)	DAEP PLACEMENT	57	98
		Total for VIDOR ISD (181907)	57	98
	WARREN ISD (229904)	DAEP PLACEMENT	7	13
		Total for WARREN ISD (229904)	7	13
	WEST HARDIN COUNTY CISD (100908)	DAEP PLACEMENT	*	*
		Total for WEST HARDIN COUNTY CISD (100908)	*	*
	WEST ORANGE-COVE CISD (181906)	DAEP PLACEMENT	14	*
		EXPULSION TO A DAEP	0	*
		Total for WEST ORANGE-COVE CISD (181906)	14	62
	WOODVILLE ISD (229903)	DAEP PLACEMENT	14	47
		Total for WOODVILLE ISD (229903)	10	47
		Total for WOODVILLE ISD (229903) Total for 05	681	
0	(-)	l otal for US		2,545
Grand To	nai		681	2,545

Region	District	Disc Action	SE#	NSE#
4	ALDINE ISD (101902)	DAEP PLACEMENT	231	1,208
		EXPULSION TO A DAEP	*	867
		EXPULSION TO A JJAEP	*	47
		Total for ALDINE ISD (101902)	375	2,122
	ALIEF ISD (101903)	DAEP PLACEMENT	321	1,342
		EXPULSION TO A DAEP	0	*
		EXPULSION TO A JJAEP	14	*
		Total for ALIEF ISD (101903)	335	1,448
	ALVIN ISD (020901)	DAEP PLACEMENT	306	1,053
		EXPULSION TO A JJAEP	15	37
		Total for ALVIN ISD (020901)	321	1,090
	ANAHUAC ISD (036901)	DAEP PLACEMENT	*	*
		Total for ANAHUAC ISD (036901)	*	*
	ANGLETON ISD (020902)	DAEP PLACEMENT	29	124
		EXPULSION TO A DAEP	0	*
		EXPULSION TO A JJAEP	6	*
		Total for ANGLETON ISD (020902)	35	150
	BARBERS HILL ISD (036902)	DAEP PLACEMENT	*	*
		EXPULSION TO A DAEP	*	*
		Total for BARBERS HILL ISD (036902)	6	29
	BRAZOSPORT ISD (020905)	DAEP PLACEMENT	121	428
		EXPULSION TO A JJAEP	13	41
		Total for BRAZOSPORT ISD (020905)	134	469
	CHANNELVIEW ISD (101905)	DAEP PLACEMENT	91	550
		EXPULSION TO A JJAEP	8	40
		Total for CHANNELVIEW ISD (101905)	99	590
	CLEAR CREEK ISD (084910)	DAEP PLACEMENT	88	427
		EXPULSION TO A DAEP	*	*
		EXPULSION TO A JJAEP	*	*
		Total for CLEAR CREEK ISD (084910)	89	439
	CLEVELAND ISD (146901)		*	*
		EXPULSION TO A DAEP	*	
		Total for CLEVELAND ISD (146901)	25	95
	COLUMBIA-BRAZORIA ISD (020907)	DAEP PLACEMENT	6	43
		EXPULSION TO A DAEP	*	*
		EXPULSION TO A JJAEP	*	
		Total for COLUMBIA-BRAZORIA ISD (020907)	10	55
	CROSBY ISD (101906)		64	189
ļ,		Total for CROSBY ISD (101906)	64	189
	CYPRESS-FAIRBANKS ISD (101907)		204	1,333
		EXPULSION TO A DAEP	0	*
		EXPULSION TO A JJAEP	24	*
		Total for CYPRESS-FAIRBANKS ISD (101907)	228	1,493

Region	District	Disc Action	SE#	NSE#
4	DANBURY ISD (020904)	DAEP PLACEMENT	*	
		EXPULSION TO A JJAEP	*	3
		Total for DANBURY ISD (020904)	*	7
	DAYTON ISD (146902)	DAEP PLACEMENT	24	3
		EXPULSION TO A DAEP	0	ł
		Total for DAYTON ISD (146902)	24	126
	DEER PARK ISD (101908)	DAEP PLACEMENT	83	299
		EXPULSION TO A JJAEP	6	28
		Total for DEER PARK ISD (101908)	89	327
	DICKINSON ISD (084901)	DAEP PLACEMENT	39	138
		EXPULSION TO A DAEP	0	t.
		EXPULSION TO A JJAEP	8	
	1	Total for DICKINSON ISD (084901)	47	176
	EAST CHAMBERS ISD (036903)	DAEP PLACEMENT	5	16
	1	Total for EAST CHAMBERS ISD (036903)	5	16
	FORT BEND ISD (079907)	DAEP PLACEMENT	334	1,834
		EXPULSION TO A DAEP	14	34
		EXPULSION TO A JJAEP	18	81
		Total for FORT BEND ISD (079907)	366	1,949
	FRIENDSWOOD ISD (084911)		*	
		EXPULSION TO A JJAEP		
		Total for FRIENDSWOOD ISD (084911)		
	GALENA PARK ISD (101910)		47	259
		EXPULSION TO A DAEP	*	0
		EXPULSION TO A JJAEP Total for GALENA PARK ISD (101910)	58	64 <b>323</b>
	GALVESTON ISD (084902)	DAEP PLACEMENT	30	290
	GALVESTON ISD (084902)	EXPULSION TO A JJAEP	*	290
		Total for GALVESTON ISD (084902)	69	310
	GOOSE CREEK CISD (101911)	DAEP PLACEMENT	328	1,543
		EXPULSION TO A JJAEP	5	26
		Total for GOOSE CREEK CISD (101911)	333	1,569
	HARDIN ISD (146904)	DAEP PLACEMENT	*	1,003
		EXPULSION TO A DAEP	*	1
		Total for HARDIN ISD (146904)	*	16
	HEMPSTEAD ISD (237902)	DAEP PLACEMENT	8	50
		Total for HEMPSTEAD ISD (237902)	8	50
	HITCHCOCK ISD (084908)	DAEP PLACEMENT	*	,
		EXPULSION TO A JJAEP	*	
		Total for HITCHCOCK ISD (084908)	14	38
	HOUSTON ISD (101912)	DAEP PLACEMENT	545	3,880
		EXPULSION TO A JJAEP	88	25
	1	Total for HOUSTON ISD (101912)	633	4,13
	HUFFMAN ISD (101925)	DAEP PLACEMENT	30	149
		EXPULSION TO A JJAEP	0	140

Total for HUFFMAN ISD (101925) 30 156

Region	District	Disc Action	SE#	NSE#
4	HULL-DAISETTA ISD (146905)	DAEP PLACEMENT	*	12
		Total for HULL-DAISETTA ISD (146905)	*	12
	HUMBLE ISD (101913)	DAEP PLACEMENT	*	397
		EXPULSION TO A JJAEP	*	13
		Total for HUMBLE ISD (101913)	80	410
	KATY ISD (101914)	DAEP PLACEMENT	103	355
		EXPULSION TO A DAEP	*	*
		EXPULSION TO A JJAEP	*	*
		Total for KATY ISD (101914)	113	417
	KLEIN ISD (101915)	DAEP PLACEMENT	140	414
		EXPULSION TO A JJAEP	59	186
		Total for KLEIN ISD (101915)	199	600
	LA MARQUE ISD (084904)	DAEP PLACEMENT	*	174
		EXPULSION TO A JJAEP	*	19
		Total for LA MARQUE ISD (084904)	35	193
	LA PORTE ISD (101916)	DAEP PLACEMENT	*	115
		EXPULSION TO A JJAEP	*	7
		Total for LA PORTE ISD (101916)	26	122
	LAMAR CISD (079901)	DAEP PLACEMENT	*	336
		EXPULSION TO A DAEP	*	*
		EXPULSION TO A JJAEP	*	*
		Total for LAMAR CISD (079901)	108	347
	LIBERTY ISD (146906)	DAEP PLACEMENT	9	46
		Total for LIBERTY ISD (146906)	9	46
	MAINLAND PREPARATORY ACADEMY (084801)	DAEP PLACEMENT	*	*
		Total for MAINLAND PREPARATORY ACADEMY (084801)	*	*
	NEEDVILLE ISD (079906)	DAEP PLACEMENT	*	58
		EXPULSION TO A JJAEP	*	0
		Total for NEEDVILLE ISD (079906)	*	58
	NORTH FOREST ISD (101909)	DAEP PLACEMENT	*	205
		EXPULSION TO A DAEP	*	27
		Total for NORTH FOREST ISD (101909)	*	232
	PASADENA ISD (101917)	DAEP PLACEMENT	613	4,241
		EXPULSION TO A DAEP	*	*
		EXPULSION TO A JJAEP	*	*
	1	Total for PASADENA ISD (101917)	618	4,266
	PEARLAND ISD (020908)	DAEP PLACEMENT	69	195
		EXPULSION TO A DAEP	*	*
L		EXPULSION TO A JJAEP	*	*
		Total for PEARLAND ISD (020908)	75	220
L	ROYAL ISD (237905)	DAEP PLACEMENT	8	26
		Total for ROYAL ISD (237905)	8	26

Region	District	Disc Action	SE#	NSE#
4	SANTA FE ISD (084909)	DAEP PLACEMENT	33	200
		EXPULSION TO A DAEP	*	*
		EXPULSION TO A JJAEP	*	*
		Total for SANTA FE ISD (084909)	36	239
	SHELDON ISD (101924)	DAEP PLACEMENT	10	87
		EXPULSION TO A DAEP	0	*
		EXPULSION TO A JJAEP	0	*
		Total for SHELDON ISD (101924)	10	96
	SPRING BRANCH ISD (101920)	DAEP PLACEMENT	132	402
		EXPULSION TO A JJAEP	11	55
		Total for SPRING BRANCH ISD (101920)	143	457
	SPRING ISD (101919)	DAEP PLACEMENT	75	442
		EXPULSION TO A DAEP	18	101
		EXPULSION TO A JJAEP	7	26
		Total for SPRING ISD (101919)	100	569
	STAFFORD MSD (079910)	DAEP PLACEMENT	17	115
		Total for STAFFORD MSD (079910)	17	115
	SWEENY ISD (020906)	DAEP PLACEMENT	*	*
		EXPULSION TO A JJAEP	*	*
		Total for SWEENY ISD (020906)	12	17
	TARKINGTON ISD (146907)	DAEP PLACEMENT	*	*
		EXPULSION TO A DAEP	*	*
		Total for TARKINGTON ISD (146907)	11	64
	TEXAS CITY ISD (084906)	DAEP PLACEMENT	38	168
		EXPULSION TO A JJAEP	6	53
		Total for TEXAS CITY ISD (084906)	44	221
	TOMBALL ISD (101921)	DAEP PLACEMENT	*	194
		EXPULSION TO A JJAEP	*	13
		Total for TOMBALL ISD (101921)	65	207
	WALLER ISD (237904)	DAEP PLACEMENT	*	165
		EXPULSION TO A JJAEP	*	11
	•	Total for WALLER ISD (237904)	24	176
		Total for 04	5,200	26,532
Grand 1	otal		5,200	26,532
			-,	

Region	District	Disc Action	SE#	NSE#
3	BAY CITY ISD (158901)	DAEP PLACEMENT	*	*
		EXPULSION TO A JJAEP	*	*
	-	Total for BAY CITY ISD (158901)	27	149
	BLOOMINGTON ISD (235901)	DAEP PLACEMENT	9	66
	· · · · ·	Total for BLOOMINGTON ISD (235901)	9	66
	BOLING ISD (241901)	DAEP PLACEMENT	7	45
	· · · ·	Total for BOLING ISD (241901)	7	45
	CALHOUN COUNTY ISD (029901)	DAEP PLACEMENT	36	243
		EXPULSION TO A DAEP	*	*
		EXPULSION TO A JJAEP	*	*
		Total for CALHOUN COUNTY ISD (029901)	37	245
	COLUMBUS ISD (045902)	DAEP PLACEMENT	* * * * 27 9 9 9 7 7 7 36 * * 37 21 21 * * * * * * * * * * * * * * * * *	29
		Total for COLUMBUS ISD (045902)	21	29
	CUERO ISD (062901)	DAEP PLACEMENT	*	*
	, <i>í</i>	EXPULSION TO A DAEP	*	*
		Total for CUERO ISD (062901)	15	69
	EAST BERNARD ISD (241902)	DAEP PLACEMENT	*	*
		Total for EAST BERNARD ISD (241902)	*	*
	EDNA ISD (120901)	DAEP PLACEMENT	14	37
		Total for EDNA ISD (120901)	14	37
	EL CAMPO ISD (241903)	DAEP PLACEMENT	19	57
		Total for EL CAMPO ISD (241903)	19	57
	FALLS CITY ISD (128904)	DAEP PLACEMENT	*	*
		Total for FALLS CITY ISD (128904)	*	*
	GANADO ISD (120902)	DAEP PLACEMENT	*	*
		EXPULSION TO A DAEP	*	*
		Total for GANADO ISD (120902)	*	*
	GOLIAD ISD (088902)	DAEP PLACEMENT	22	48
		Total for GOLIAD ISD (088902)	22	48
	HALLETTSVILLE ISD (143901)	DAEP PLACEMENT	*	17
		Total for HALLETTSVILLE ISD (143901)	*	17
	INDUSTRIAL ISD (120905)	DAEP PLACEMENT	9	21
		Total for INDUSTRIAL ISD (120905)	9	21
	KARNES CITY ISD (128901)	DAEP PLACEMENT	0	8
		Total for KARNES CITY ISD (128901)	0	8
	KENEDY ISD (128902)	DAEP PLACEMENT	*	22
		Total for KENEDY ISD (128902)	*	22
	LOUISE ISD (241906)	DAEP PLACEMENT	*	*

EXPULSION TO A DAEP

Total for LOUISE ISD (241906)

\*

\*

\*

\*

Region	District	Disc Action		SE#	NSE#
3	PALACIOS ISD (158905)	DAEP PLACEMENT		7	23
			Total for PALACIOS ISD (158905)	7	23
	REFUGIO ISD (196903)	DAEP PLACEMENT		*	*
			Total for REFUGIO ISD (196903)	*	*
	RICE CISD (045903)	DAEP PLACEMENT		13	30
			Total for RICE CISD (045903)	13	30
	RUNGE ISD (128903)	DAEP PLACEMENT		*	*
		EXPULSION TO A JJAEP		*	*
			Total for RUNGE ISD (128903)	*	*
	SHINER ISD (143903)	DAEP PLACEMENT		*	*
			Total for SHINER ISD (143903)	*	*
	TIDEHAVEN ISD (158902)	DAEP PLACEMENT		0	*
		EXPULSION TO A JJAEP		0	*
			Total for TIDEHAVEN ISD (158902)	0	14
	VAN VLECK ISD (158906)	DAEP PLACEMENT		*	15
		EXPULSION TO A DAEP		*	*
		EXPULSION TO A JJAEP		*	*
			Total for VAN VLECK ISD (158906)		18
	VICTORIA ISD (235902)	DAEP PLACEMENT			567
			Total for VICTORIA ISD (235902)		567
	WHARTON ISD (241904)	DAEP PLACEMENT			119
			Total for WHARTON ISD (241904)	31	119
	YOAKUM ISD (062903)	DAEP PLACEMENT		*	*
		EXPULSION TO A DAEP		*	*
			Total for YOAKUM ISD (062903)		25
	YORKTOWN ISD (062904)	DAEP PLACEMENT			44
			Total for YORKTOWN ISD (062904)		44
			Total for 03	*         3)       *         0       0         2)       0         *       *         6)       5         136       31         4)       31         *       *         3)       11         4)       11         4)       11	1,686
Grand To	otal∙			408	1,686

Region	District	Disc Action	SE#	NSE#
2	ALICE ISD (125901)	DAEP PLACEMENT	37	101
		Total for ALICE ISD (125901)	37	101
	ARANSAS COUNTY ISD (004901)	DAEP PLACEMENT	18	68
		Total for ARANSAS COUNTY ISD (004901)	18	68
	ARANSAS PASS ISD (205901)	DAEP PLACEMENT	25	43
		Total for ARANSAS PASS ISD (205901)	25	43
	BANQUETE ISD (178913)	DAEP PLACEMENT	*	8
		EXPULSION TO A DAEP	*	15
		Total for BANQUETE ISD (178913)	5	23
	BEEVILLE ISD (013901)	DAEP PLACEMENT	20	88
		Total for BEEVILLE ISD (013901)	20	88
	BEN BOLT-PALITO BLANCO ISD (125902)	DAEP PLACEMENT	*	*
		EXPULSION TO A DAEP	*	*
		Total for BEN BOLT-PALITO BLANCO ISD (125902)	*	7
	BENAVIDES ISD (066901)	DAEP PLACEMENT	*	24
		Total for BENAVIDES ISD (066901)	*	24
	BISHOP CISD (178902)	DAEP PLACEMENT	8	*
		EXPULSION TO A JJAEP	0	*
		Total for BISHOP CISD (178902)	8	37
	BROOKS COUNTY ISD (024901)	DAEP PLACEMENT	15	63
		Total for BROOKS COUNTY ISD (024901)	15	63
	CALALLEN ISD (178903)	DAEP PLACEMENT	21	*
		EXPULSION TO A JJAEP	*	*
		Total for CALALLEN ISD (178903)	21	79
	CORPUS CHRISTI ISD (178904)	DAEP PLACEMENT	285	910
		EXPULSION TO A JJAEP	18	36
		Total for CORPUS CHRISTI ISD (178904)	303	946
	DRISCOLL ISD (178905)	DAEP PLACEMENT	*	*
		Total for DRISCOLL ISD (178905)	*	*
	FLOUR BLUFF ISD (178914)	DAEP PLACEMENT	34	234
		EXPULSION TO A JJAEP	6	19
		Total for FLOUR BLUFF ISD (178914)	40	253
	FREER ISD (066903)	DAEP PLACEMENT	*	18
		Total for FREER ISD (066903)	*	18
	GEORGE WEST ISD (149901)	DAEP PLACEMENT	7	44
	· · ·	Total for GEORGE WEST ISD (149901)	7	44
	GREGORY-PORTLAND ISD (205902)	DAEP PLACEMENT	*	94
	, <i>,</i> ,	EXPULSION TO A DAEP	*	0

Total for GREGORY-PORTLAND ISD (205902) 24

94

NSE#	SE#	Disc Action	District	Region
32	18	DAEP PLACEMENT	INGLESIDE ISD (205903)	2
32	18	Total for INGLESIDE ISD (205903)		
100	*	DAEP PLACEMENT	KINGSVILLE ISD (137901)	
0	*	EXPULSION TO A DAEP		
100	21	Total for KINGSVILLE ISD (137901)		
79	18	DAEP PLACEMENT	MATHIS ISD (205904)	
79	18	Total for MATHIS ISD (205904)		
41	8	DAEP PLACEMENT	ODEM-EDROY ISD (205905)	
41	8	Total for ODEM-EDROY ISD (205905)		
28	*	DAEP PLACEMENT	ORANGE GROVE ISD (125903)	
28	*	Total for ORANGE GROVE ISD (125903)		
*	*	DAEP PLACEMENT	PETTUS ISD (013903)	
*	*	Total for PETTUS ISD (013903)		
13	*	DAEP PLACEMENT	PORT ARANSAS ISD (178908)	
13	*	Total for PORT ARANSAS ISD (178908)		
36	8	DAEP PLACEMENT	PREMONT ISD (125905)	
36	8	Total for PREMONT ISD (125905)		
*	*	DAEP PLACEMENT	RICARDO ISD (137902)	
*	*	Total for RICARDO ISD (137902)		
*	*	DAEP PLACEMENT	RIVIERA ISD (137903)	
*	*	Total for RIVIERA ISD (137903)		
*	*	DAEP PLACEMENT	ROBSTOWN ISD (178909)	
*	*	EXPULSION TO A JJAEP		
191	57	Total for ROBSTOWN ISD (178909)		
61	7	DAEP PLACEMENT	SAN DIEGO ISD (066902)	
61	7	Total for SAN DIEGO ISD (066902)		
*	*	DAEP PLACEMENT	SANTA GERTRUDIS ISD (137904)	
*	*	EXPULSION TO A DAEP		
*	*	Total for SANTA GERTRUDIS ISD (137904)		
39	18	DAEP PLACEMENT	SINTON ISD (205906)	
39	18	Total for SINTON ISD (205906)		
7	*	DAEP PLACEMENT	SKIDMORE-TYNAN ISD (013905)	
7	*	Total for SKIDMORE-TYNAN ISD (013905)		
27	11	DAEP PLACEMENT	TAFT ISD (205907)	
27	11	Total for TAFT ISD (205907)		
12	6	DAEP PLACEMENT	THREE RIVERS ISD (149902)	
12	6	Total for THREE RIVERS ISD (149902)		
56	18	DAEP PLACEMENT	TULOSO-MIDWAY ISD (178912)	
*	0	EXPULSION TO A DAEP		

EXPULSION TO A JJAEP Total for TULOSO-MIDWAY ISD (178912) 18

\* 61

0

Region	District	Disc Action	SE	# NSE#
2	WEST OSO ISD (178915)	DAEP PLACEMENT	1	6 *
		EXPULSION TO A JJAEP		0 *
		Total for	r WEST OSO ISD (178915) 1	6 55
			Total for 02 75	6 2,696
Grand Tot	al		75	6 2,696

Region	District	Disc Action	SE#	NSE#
1	BROWNSVILLE ISD (031901)	DAEP PLACEMENT	262	783
		EXPULSION TO A DAEP	13	25
		EXPULSION TO A JJAEP	40	81
		Total for BROWNSVILLE ISD (031901)	315	889
	DONNA ISD (108902)	DAEP PLACEMENT	119	447
		EXPULSION TO A JJAEP	0	13
		Total for DONNA ISD (108902)	119	460
	EDCOUCH-ELSA ISD (108903)	DAEP PLACEMENT	7	35
		EXPULSION TO A DAEP	0	*
		EXPULSION TO A JJAEP	0	*
		Total for EDCOUCH-ELSA ISD (108903)	7	35
	EDINBURG CISD (108904)	DAEP PLACEMENT	87	355
		EXPULSION TO A DAEP	*	0
		EXPULSION TO A JJAEP	*	37
		Total for EDINBURG CISD (108904)	262 13 40 <b>315</b> 119 0 <b>119</b> 7 0 0 0 7 7	392
	HARLINGEN CISD (031903)	DAEP PLACEMENT	327	1,189
		EXPULSION TO A DAEP	*	ł
		EXPULSION TO A JJAEP	*	ł
		Total for HARLINGEN CISD (031903)	335	1,217
	HIDALGO ISD (108905)	DAEP PLACEMENT	*	*
		EXPULSION TO A JJAEP	*	*
		Total for HIDALGO ISD (108905)	*	*
	JIM HOGG COUNTY ISD (124901)	DAEP PLACEMENT		65
		Total for JIM HOGG COUNTY ISD (124901)	13	65
	LA FERIA ISD (031905)	DAEP PLACEMENT	10	62
		EXPULSION TO A DAEP	*	E
		EXPULSION TO A JJAEP	*	tr
		Total for LA FERIA ISD (031905)	13	73
	LA JOYA ISD (108912)	DAEP PLACEMENT	151	483
		EXPULSION TO A DAEP	0	tr
		EXPULSION TO A JJAEP	13	E
		Total for LA JOYA ISD (108912)	164	547
	LA VILLA ISD (108914)	DAEP PLACEMENT	*	4
		Total for LA VILLA ISD (108914)	*	*
	LAREDO ISD (240901)	DAEP PLACEMENT	166	300
	· · ·	EXPULSION TO A DAEP	*	
		EXPULSION TO A JJAEP	*	ł.
		Total for LAREDO ISD (240901)	212	398

Region	District	Disc Action	SE#	NSE#
1	LOS FRESNOS CISD (031906)	DAEP PLACEMENT	*	61
		EXPULSION TO A JJAEP	*	13
	-	Total for LOS FRESNOS CISD (031906)	20	74
	LYFORD CISD (245902)	DAEP PLACEMENT	18	89
		EXPULSION TO A DAEP	*	*
		EXPULSION TO A JJAEP	*	*
		Total for LYFORD CISD (245902)	21	92
	MCALLEN ISD (108906)	DAEP PLACEMENT	* 20 18 *	898
		EXPULSION TO A JJAEP		29
		Total for MCALLEN ISD (108906)	144	927
	MERCEDES ISD (108907)	DAEP PLACEMENT	*	144
		EXPULSION TO A JJAEP	*	7
		Total for MERCEDES ISD (108907)	14	151
	MISSION CISD (108908)	DAEP PLACEMENT	89	424
		EXPULSION TO A DAEP	*	*
		EXPULSION TO A JJAEP	*	*
		Total for MISSION CISD (108908)	94	458
	PHARR-SAN JUAN-ALAMO ISD (108909)	DAEP PLACEMENT	252	1,122
		EXPULSION TO A DAEP	0	6
		EXPULSION TO A JJAEP	10	73
		Total for PHARR-SAN JUAN-ALAMO ISD (108909)	262	1,201
	POINT ISABEL ISD (031909)	DAEP PLACEMENT	*	132
		EXPULSION TO A JJAEP	*	0
		Total for POINT ISABEL ISD (031909)	21	132
	PROGRESO ISD (108910)	DAEP PLACEMENT	*	18
		Total for PROGRESO ISD (108910)	*	18
	RAYMONDVILLE ISD (245903)	DAEP PLACEMENT	29	96
		Total for RAYMONDVILLE ISD (245903)	29	96
	RIO GRANDE CITY CISD (214901)	DAEP PLACEMENT	35	125
		EXPULSION TO A DAEP	21	57
	-	Total for RIO GRANDE CITY CISD (214901)	56	182
	RIO HONDO ISD (031911)	DAEP PLACEMENT	15	20
		Total for RIO HONDO ISD (031911)	15	20
	ROMA ISD (214903)	DAEP PLACEMENT	*	*
	, , ,	EXPULSION TO A DAEP	*	*
	·	Total for ROMA ISD (214903)	12	132
	SAN BENITO CISD (031912)	DAEP PLACEMENT	*	1,436
		EXPULSION TO A JJAEP	*	16
	-	Total for SAN BENITO CISD (031912)	193	1,452

gion	District	Disc Action	SE#	NSE#
	SAN PERLITA ISD (245904)	DAEP PLACEMENT	8	27
		Total for SAN PERLITA ISD (245904)	8	27
	SANTA MARIA ISD (031913)	DAEP PLACEMENT	*	:
		Total for SANTA MARIA ISD (031913)	*	
	SANTA ROSA ISD (031914)	DAEP PLACEMENT	0	
		EXPULSION TO A JJAEP	0	
		Total for SANTA ROSA ISD (031914)	0	10
	SHARYLAND ISD (108911)	DAEP PLACEMENT	23	
		EXPULSION TO A JJAEP	0	
		Total for SHARYLAND ISD (108911)	23	11:
	SOUTH TEXAS ISD (031916)	DAEP PLACEMENT	*	
		EXPULSION TO A JJAEP	*	
		Total for SOUTH TEXAS ISD (031916)	*	3
	UNITED ISD (240903)	DAEP PLACEMENT	177	512
		EXPULSION TO A JJAEP	31	93
		Total for UNITED ISD (240903)	208	60
	VALLEY VIEW ISD (108916)	DAEP PLACEMENT	13	6
		Total for VALLEY VIEW ISD (108916)	13	67
	WEBB CISD (240904)	DAEP PLACEMENT	*	
		EXPULSION TO A JJAEP	*	
		Total for WEBB CISD (240904)	*	
	WESLACO ISD (108913)	DAEP PLACEMENT	122	417
		EXPULSION TO A DAEP	*	1
		EXPULSION TO A JJAEP	*	
		Total for WESLACO ISD (108913)	127	44(
	ZAPATA COUNTY ISD (253901)	DAEP PLACEMENT	20	7
		Total for ZAPATA COUNTY ISD (253901)	20	7
		Total for 01	2,560	10,45 <sup>-</sup>
nd To	otal		2,560	10,45 <sup>,</sup>

Data Source: Special Education Ad Hoc Reporting System (SPEARS) \* Masked due to small numbers

Region	District	Disc Action	SE#	NSE#
20	ALAMO HEIGHTS ISD (015901)	DAEP PLACEMENT	11	*
		EXPULSION TO A JJAEP	0	*
		Total for ALAMO HEIGHTS ISD (015901)	11	99
	BANDERA ISD (010902)	DAEP PLACEMENT	27	41
		Total for BANDERA ISD (010902)	27	41
	BOERNE ISD (130901)	DAEP PLACEMENT	*	*
		EXPULSION TO A DAEP	*	*
		Total for BOERNE ISD (130901)	21	99
	BRACKETT ISD (136901)	DAEP PLACEMENT	*	*
		Total for BRACKETT ISD (136901)	*	*
	CARRIZO SPRINGS CISD (064903)	DAEP PLACEMENT	15	103
	-	Total for CARRIZO SPRINGS CISD (064903)	15	103
	CENTER POINT ISD (133901)	DAEP PLACEMENT	5	6
	-	Total for CENTER POINT ISD (133901)	5	6
	COTULLA ISD (142901)	DAEP PLACEMENT	10	*
		EXPULSION TO A DAEP	0	*
	1	Total for COTULLA ISD (142901)	10	32
	CRYSTAL CITY ISD (254901)	DAEP PLACEMENT	18	122
		Total for CRYSTAL CITY ISD (254901)	18	122
	D'HANIS ISD (163902)	DAEP PLACEMENT	0	*
		Total for D'HANIS ISD (163902)	0	*
	DEVINE ISD (163901)	DAEP PLACEMENT	9	45
		Total for DEVINE ISD (163901)	9	45
	DILLEY ISD (082902)	DAEP PLACEMENT	12	18
		Total for DILLEY ISD (082902)	12	18
	EAGLE PASS ISD (159901)	DAEP PLACEMENT	44	182
		EXPULSION TO A DAEP	0	11
		Total for EAGLE PASS ISD (159901)	44	193
	EAST CENTRAL ISD (015911)		97	237
		EXPULSION TO A JJAEP	13	27
		Total for EAST CENTRAL ISD (015911)	110	264
	EDGEWOOD ISD (015905)		59	198
		EXPULSION TO A JJAEP	0	8
		Total for EDGEWOOD ISD (015905)	59	206
	FLORESVILLE ISD (247901)		40	124
		EXPULSION TO A JJAEP	6	15
		Total for FLORESVILLE ISD (247901)	46	139
	FT SAM HOUSTON ISD (015914)	DAEP PLACEMENT	5 5	18 <b>18</b>
		Total for FT SAM HOUSTON ISD (015914)	-	
	HARLANDALE ISD (015904)	DAEP PLACEMENT EXPULSION TO A DAEP	128	379
		EXPULSION TO A JJAEP	*	*
	1	Total for HARLANDALE ISD (015904)	147	420
		I OTAL TOF HARLANDALE ISD (015904)	147	420

NSE#	SE#	Disc Action	District
54	12	63904) DAEP PLACEMENT	HONDO ISD (163904)
54	12	Total for HONDO ISD (163904)	
92	15		INGRAM ISD (133904)
92	15	Total for INGRAM ISD (133904)	
22	5	I ISD (007902) DAEP PLACEMENT	JOURDANTON ISD (007902)
*	*	EXPULSION TO A DAEP	
*	*	EXPULSION TO A JJAEP	
25	6	Total for JOURDANTON ISD (007902)	
638	*	015916) DAEP PLACEMENT	JUDSON ISD (015916)
16	*	EXPULSION TO A JJAEP	
654	151	Total for JUDSON ISD (015916)	
*	21		KERRVILLE ISD (133903)
*	0	EXPULSION TO A DAEP	
162	21	Total for KERRVILLE ISD (133903)	
*	0		KNIPPA ISD (232901)
*	0	Total for KNIPPA ISD (232901)	
*	*	D (254902) DAEP PLACEMENT	LA PRYOR ISD (254902)
*	*	Total for LA PRYOR ISD (254902)	
*	*		LA VERNIA ISD (247903)
*	*	EXPULSION TO A JJAEP	
35	19	Total for LA VERNIA ISD (247903)	
*	*	193902) DAEP PLACEMENT	LEAKEY ISD (193902)
*	*	Total for LEAKEY ISD (193902)	
39	*	7904) DAEP PLACEMENT	LYTLE ISD (007904)
*	*	EXPULSION TO A DAEP	
*	*	EXPULSION TO A JJAEP	
41	*	Total for LYTLE ISD (007904)	
*	*	D10901) DAEP PLACEMENT	MEDINA ISD (010901)
*	*	Total for MEDINA ISD (010901)	
*	*	EY ISD (163908) DAEP PLACEMENT	MEDINA VALLEY ISD (163908)
*	*	EXPULSION TO A JJAEP	
65	14	Total for MEDINA VALLEY ISD (163908)	
44	14		NATALIA ISD (163903)
44	14	Total for NATALIA ISD (163903)	· · · · · · ·
2,316	930	ISD (015910) DAEP PLACEMENT	NORTH EAST ISD (015910)
183	66	EXPULSION TO A JJAEP	
2,499	996	Total for NORTH EAST ISD (015910)	1

Region	District	Disc Action	SE#	NSE#
20	NORTHSIDE ISD (015915)	DAEP PLACEMENT	461	1,320
		EXPULSION TO A DAEP	29	*
		EXPULSION TO A JJAEP	22	*
		Total for NORTHSIDE ISD (015915)	512	1,473
	PEARSALL ISD (082903)	DAEP PLACEMENT	25	112
		EXPULSION TO A JJAEP	5	16
		Total for PEARSALL ISD (082903)	30	128
	PLEASANTON ISD (007905)	DAEP PLACEMENT	*	100
		EXPULSION TO A JJAEP	*	20
		Total for PLEASANTON ISD (007905)	47	120
	POTEET ISD (007906)	DAEP PLACEMENT	*	52
		EXPULSION TO A JJAEP	*	0
		Total for POTEET ISD (007906)	15	52
	POTH ISD (247904)	DAEP PLACEMENT	*	6 0
		EXPULSION TO A JJAEP	*	0
		Total for POTH ISD (247904)	11	6
	SABINAL ISD (232902)	DAEP PLACEMENT	*	12
		Total for SABINAL ISD (232902)	*	12
	SAN ANTONIO ISD (015907)	DAEP PLACEMENT	321	1,028
		EXPULSION TO A DAEP	*	*
		EXPULSION TO A JJAEP	*	*
		Total for SAN ANTONIO ISD (015907)	347	1,083
	SOMERSET ISD (015909)	DAEP PLACEMENT	*	63
		EXPULSION TO A JJAEP	*	13
		Total for SOMERSET ISD (015909)	23	76
	SOUTH SAN ANTONIO ISD (015908)	DAEP PLACEMENT	*	226
		EXPULSION TO A JJAEP	*	30
		Total for SOUTH SAN ANTONIO ISD (015908)	59	256
	SOUTHSIDE ISD (015917)	DAEP PLACEMENT	54	205
		EXPULSION TO A JJAEP	7	13
		Total for SOUTHSIDE ISD (015917)	61	218
	SOUTHWEST ISD (015912)	DAEP PLACEMENT	91	366
		EXPULSION TO A JJAEP	16	67
	·	Total for SOUTHWEST ISD (015912)	107	433
	SOUTHWEST PREPARATORY SCHOOL (015	5807) DAEP PLACEMENT	9	56
	· · · · · ·	Total for SOUTHWEST PREPARATORY SCHOOL (015807)	9	56
	STOCKDALE ISD (247906)	DAEP PLACEMENT	0	6
		Total for STOCKDALE ISD (247906)	0	6
	UVALDE CISD (232903)	DAEP PLACEMENT	*	252
		EXPULSION TO A DAEP	*	0
	•	Total for UVALDE CISD (232903)	75	252
		Total for 20	3,098	9,668
Grand To	otal		3,098	9,668
			-,	.,

Regio				
	District	Placement Type	SE#	NSE
9	CANUTILLO ISD (071907)	DISCRETIONARY PLACEMENT	*	5
		MANDATORY PLACEMENT	*	1
		Total for CANUTILLO ISD (071907)	15	72
	CLINT ISD (071901)	DISCRETIONARY PLACEMENT	5	
		MANDATORY EXPULSION	*	
		MANDATORY PLACEMENT	14	8
		Total for CLINT ISD (071901)	19	11
	EL PASO ACADEMY (071804)	DISCRETIONARY EXPULSION	0	
	· · · ·	Total for EL PASO ACADEMY (071804)	0	
	EL PASO ISD (071902)	DISCRETIONARY EXPULSION	*	
		DISCRETIONARY PLACEMENT	239	1,689
		MANDATORY EXPULSION	*	
		MANDATORY PLACEMENT	133	60
		Total for EL PASO ISD (071902)	377	2,324
	FABENS ISD (071903)	DISCRETIONARY PLACEMENT	*	1
		MANDATORY PLACEMENT	*	
	+	Total for FABENS ISD (071903)	8	1:
	SAN ELIZARIO ISD (071904)	DISCRETIONARY PLACEMENT	9	100
		MANDATORY EXPULSION	*	
		MANDATORY PLACEMENT	*	
		Total for SAN ELIZARIO ISD (071904)	11	12
	SOCORRO ISD (071909)	DISCRETIONARY PLACEMENT	61	34
		MANDATORY EXPULSION	*	1
		MANDATORY PLACEMENT	*	21
		Total for SOCORRO ISD (071909)	107	57
	TORNILLO ISD (071908)	DISCRETIONARY PLACEMENT	*	
		MANDATORY PLACEMENT	*	
		Total for TORNILLO ISD (071908)	6	2
	YSLETA ISD (071905)	DISCRETIONARY PLACEMENT	*	
		MANDATORY EXPULSION	*	
		MANDATORY PLACEMENT	59	25
	1	Total for YSLETA ISD (071905)	98	43
		Total for 19	641	3,66
and	Total		641	3,66
				5,00

0	District	Placement Type	SE#	NSE
	ALPINE ISD (022901)	DISCRETIONARY PLACEMENT	3L# *	4
	ALF INE ISD (022301)	MANDATORY PLACEMENT	*	4
		Total for ALPINE ISD (022901)	20	4
	ANDREWS ISD (002901)	DISCRETIONARY PLACEMENT	*	2
		MANDATORY PLACEMENT	*	2
		Total for ANDREWS ISD (002901)	23	5
	BALMORHEA ISD (195902)	MANDATORY PLACEMENT	0	
		Total for BALMORHEA ISD (195902)	0	
	BIG SPRING ISD (114901)	DISCRETIONARY EXPULSION	*	
		DISCRETIONARY PLACEMENT	23	ç
		MANDATORY PLACEMENT	*	
		Total for BIG SPRING ISD (114901)	28	11
	COAHOMA ISD (114902)	DISCRETIONARY PLACEMENT	*	
		MANDATORY PLACEMENT	*	
		Total for COAHOMA ISD (114902)	5	1
	CRANE ISD (052901)	DISCRETIONARY PLACEMENT	0	
		MANDATORY EXPULSION	0	
		Total for CRANE ISD (052901)	0	
	CULBERSON COUNTY-ALLAMOORE ISD (05590		*	
		DISCRETIONARY PLACEMENT	*	
		MANDATORY EXPULSION	*	
		MANDATORY PLACEMENT	*	
		Total for CULBERSON COUNTY-ALLAMOORE ISD (055901)	*	
	ECTOR COUNTY ISD (068901)	DISCRETIONARY EXPULSION	*	
		DISCRETIONARY PLACEMENT	96	3
		MANDATORY EXPULSION	*	
		MANDATORY PLACEMENT	76	3
		Total for ECTOR COUNTY ISD (068901)	180	6
	FORSAN ISD (114904)		7	
		Total for FORSAN ISD (114904)	7	
	FORT STOCKTON ISD (186902)	DISCRETIONARY PLACEMENT MANDATORY PLACEMENT	- +	
		Total for FORT STOCKTON ISD (186902)	5	
			5	
	FT DAVIS ISD (122901)	DISCRETIONARY PLACEMENT MANDATORY PLACEMENT	*	
		Total for FT DAVIS ISD (122901)	*	
	GLASSCOCK COUNTY ISD (087901)	DISCRETIONARY PLACEMENT	0	
	GLASSCOCK COUNTY ISD (087901)	Total for GLASSCOCK COUNTY ISD (087901)	0	
	GREENWOOD ISD (165902)	DISCRETIONARY PLACEMENT	U *	
	GREENWOOD ISD (165902)	MANDATORY PLACEMENT	*	
	1	Total for GREENWOOD ISD (165902)	*	
			*	
	IRAAN-SHEFFIELD ISD (186903)	DISCRETIONARY EXPULSION DISCRETIONARY PLACEMENT	*	
		MANDATORY PLACEMENT	*	

Total for IRAAN-SHEFFIELD ISD (186903) 5 6

gio	District	Placement Type	SE#	NSE
	KERMIT ISD (248901)	DISCRETIONARY EXPULSION	*	
		DISCRETIONARY PLACEMENT	*	
		MANDATORY PLACEMENT	*	
		Total for KERMIT ISD (248901)	6	
	MARFA ISD (189901)	DISCRETIONARY PLACEMENT	*	
		Total for MARFA ISD (189901)	*	
	MCCAMEY ISD (231901)	DISCRETIONARY PLACEMENT	*	
		Total for MCCAMEY ISD (231901)	*	
	MIDLAND ISD (165901)	DISCRETIONARY EXPULSION	*	
		DISCRETIONARY PLACEMENT	232	2,1
		MANDATORY EXPULSION	*	
		MANDATORY PLACEMENT	38	1
		Total for MIDLAND ISD (165901)	272	2,3
	MONAHANS-WICKETT-PYOTE ISD (238902)	DISCRETIONARY EXPULSION	0	
		DISCRETIONARY PLACEMENT	6	
		MANDATORY EXPULSION	0	
		MANDATORY PLACEMENT	0	
		Total for MONAHANS-WICKETT-PYOTE ISD (238902)	6	
	PECOS-BARSTOW-TOYAH ISD (195901)	DISCRETIONARY EXPULSION	*	
		DISCRETIONARY PLACEMENT	22	
		MANDATORY PLACEMENT	*	
		Total for PECOS-BARSTOW-TOYAH ISD (195901)	28	
	PRESIDIO ISD (189902)	DISCRETIONARY PLACEMENT	*	
		MANDATORY PLACEMENT	*	
		Total for PRESIDIO ISD (189902)	*	
	RANKIN ISD (231902)	DISCRETIONARY PLACEMENT	*	
	· · · ·	Total for RANKIN ISD (231902)	*	
	REAGAN COUNTY ISD (192901)	DISCRETIONARY PLACEMENT	0	
		Total for REAGAN COUNTY ISD (192901)	0	
	STANTON ISD (156902)	DISCRETIONARY EXPULSION	0	
		DISCRETIONARY PLACEMENT	0	
		Total for STANTON ISD (156902)	0	
	TERLINGUA CSD (022004)	DISCRETIONARY PLACEMENT	*	
	· · · · ·	Total for TERLINGUA CSD (022004)	*	
	TERRELL COUNTY ISD (222901)	DISCRETIONARY PLACEMENT	0	
		Total for TERRELL COUNTY ISD (222901)	0	
		Total for 18	596	3,5
and	d Total		596	3,5
				-,-

Region	District	Placement Type	SE#	NSE#
17	ABERNATHY ISD (095901)	DISCRETIONARY PLACEMENT	0	*
		MANDATORY PLACEMENT	0	*
		Total for ABERNATHY ISD (095901)	0	12
	AMHERST ISD (140901)	DISCRETIONARY PLACEMENT	0	10
		Total for AMHERST ISD (140901)	0	10
	ANTON ISD (110901)	MANDATORY EXPULSION	*	*
		MANDATORY PLACEMENT	*	*
		Total for ANTON ISD (110901)	*	*
	BROWNFIELD ISD (223901)	DISCRETIONARY EXPULSION	*	*
		DISCRETIONARY PLACEMENT	16	46
		MANDATORY PLACEMENT	*	*
		Total for BROWNFIELD ISD (223901)	22	59
	COTTON CENTER ISD (095902)	DISCRETIONARY PLACEMENT	*	*
		Total for COTTON CENTER ISD (095902)	*	*
	CROSBYTON CISD (054901)	DISCRETIONARY PLACEMENT	*	*
		MANDATORY PLACEMENT	*	*
		Total for CROSBYTON CISD (054901)	*	8
	DENVER CITY ISD (251901)	DISCRETIONARY PLACEMENT	9	55
		MANDATORY EXPULSION	0	*
		MANDATORY PLACEMENT	0	*
		Total for DENVER CITY ISD (251901)	9	59
	FLOYDADA ISD (077901)	DISCRETIONARY EXPULSION	*	*
		DISCRETIONARY PLACEMENT	*	*
		Total for FLOYDADA ISD (077901)	7	36
	FRENSHIP ISD (152907)	DISCRETIONARY EXPULSION	*	*
-		DISCRETIONARY PLACEMENT	47	85
-		MANDATORY PLACEMENT	*	*
		Total for FRENSHIP ISD (152907)	59	123
	GUTHRIE CSD (135001)	DISCRETIONARY EXPULSION	*	*
	66 mille 666 (166661)	Total for GUTHRIE CSD (135001)	*	*
	HALE CENTER ISD (095903)	DISCRETIONARY PLACEMENT	*	*
	TALL CENTER ISD (093903)	MANDATORY PLACEMENT	*	*
		Total for HALE CENTER ISD (095903)	*	*
	IDALOU ISD (152910)	DISCRETIONARY PLACEMENT	*	*
	IDALOO ISD (152910)	MANDATORY EXPULSION	*	*
		Total for IDALOU ISD (152910)	*	6
	JAYTON-GIRARD ISD (132902)	DISCRETIONARY PLACEMENT	*	*
	JATTON-GIRARD ISD (152902)	MANDATORY EXPULSION	*	*
		MANDATORY PLACEMENT	*	*
		Total for JAYTON-GIRARD ISD (132902)	*	*
		DISCRETIONARY PLACEMENT	0	*
	KLONDIKE ISD (058905)		-	*
		Total for KLONDIKE ISD (058905)	0	
	LAMESA ISD (058906)		-	
L			26	64
L			*	
			*	23
1		Total for LAMESA ISD (058906)	30	92

NSE#	SE#	Placement Type	on District
*	*	DISCRETIONARY EXPULSION	LEVELLAND ISD (110902)
44	17	DISCRETIONARY PLACEMENT	
*	*	MANDATORY EXPULSION	
ç	5	MANDATORY PLACEMENT	
55	24	Total for LEVELLAND ISD (110902)	
*	0	DISCRETIONARY EXPULSION	LITTLEFIELD ISD (140904)
*	20	DISCRETIONARY PLACEMENT	· · · · ·
68	20	Total for LITTLEFIELD ISD (140904)	
*	*	DISCRETIONARY PLACEMENT	LOCKNEY ISD (077902)
*	*	MANDATORY PLACEMENT	
ż	*	Total for LOCKNEY ISD (077902)	
*	*	DISCRETIONARY PLACEMENT	LORENZO ISD (054902)
*	*	Total for LORENZO ISD (054902)	
30	*	DISCRETIONARY EXPULSION	LUBBOCK ISD (152901)
450	208	DISCRETIONARY PLACEMENT	
	*	MANDATORY EXPULSION	
198	66	MANDATORY PLACEMENT	
692	291	Total for LUBBOCK ISD (152901)	
	231		LUBBOCK-COOPER ISD (152906)
42	34	DISCRETIONARY PLACEMENT	LUBBOCK-COOPER ISD (152908)
42	*	MANDATORY PLACEMENT	
51	41	Total for LUBBOCK-COOPER ISD (152906)	
51	41		
	*	DISCRETIONARY PLACEMENT MANDATORY PLACEMENT	MORTON ISD (040901)
40	40		
19	12	Total for MORTON ISD (040901)	
	0		MOTLEY COUNTY ISD (173901)
	0	Total for MOTLEY COUNTY ISD (173901)	
	*	DISCRETIONARY EXPULSION	MULESHOE ISD (009901)
74	22	DISCRETIONARY PLACEMENT	
	*		
78	23	Total for MULESHOE ISD (009901)	
*	*	DISCRETIONARY PLACEMENT	NEW DEAL ISD (152902)
*	*	MANDATORY PLACEMENT	
5	*	Total for NEW DEAL ISD (152902)	
C	*	DISCRETIONARY PLACEMENT	NEW HOME ISD (153905)
0	*	Total for NEW HOME ISD (153905)	
*	0	DISCRETIONARY PLACEMENT	O'DONNELL ISD (153903)
,	0	Total for O'DONNELL ISD (153903)	
*	*	DISCRETIONARY PLACEMENT	OLTON ISD (140905)
*	*	MANDATORY PLACEMENT	
6	*	Total for OLTON ISD (140905)	·
ç	*	DISCRETIONARY PLACEMENT	PADUCAH ISD (051901)
9	*	Total for PADUCAH ISD (051901)	
12	*	DISCRETIONARY PLACEMENT	PETERSBURG ISD (095904)
12	*	Total for PETERSBURG ISD (095904)	

SE#	SE# NS	District	gion
*	XPULSION *	PLAINVIEW ISD (095905)	
150	_ACEMENT 150 3		
*	LSION *		
5	EMENT 5		
156	Total for PLAINVIEW ISD (095905) 156 3		
*	XPULSION *	POST ISD (085902)	
*	_ACEMENT *		
*	EMENT *		
5	Total for POST ISD (085902) 5	•	
*	_ACEMENT *	RALLS ISD (054903)	
*	LSION *		
*	EMENT *		
*	Total for RALLS ISD (054903) *		
*	XPULSION *	ROOSEVELT ISD (152908)	
10			
*	LSION *		
*	EMENT *		
11			
0		ROPES ISD (110905)	
0			
*	EMENT *	SANDS CISD (058909)	
*	Total for SANDS CISD (058909) *	SANDS CISD (000909)	
*	ACEMENT *	SEAGRAVES ISD (083901)	
*	EMENT *	SEAGRAVES ISD (005901)	
*	Total for SEAGRAVES ISD (083901) *		
13		SEMINOLE ISD (083903)	
*	LSION *		
*	EMENT *		
17			
*		SHALLOWATER ISD (152909)	
*	LSION *	SHALLOWATER ISD (152909)	
*	EMENT *		
*	Total for SHALLOWATER ISD (152909) *		
0		01 ATON 10D (450000)	
32	ACEMENT 32	SLATON ISD (152903)	
32 32			
32	· · · · ·	CM//ED IOD (440000)	
	ACEMENT *	SMYER ISD (110906)	
 	EMENT *		
*	Total for SMYER ISD (110906) *		
^ 	ACEMENT *	SOUTHLAND ISD (085903)	
*	Total for SOUTHLAND ISD (085903) *		
*		SPRINGLAKE-EARTH ISD (140907)	
*	EMENT *		
*	for SPRINGLAKE-EARTH ISD (140907) *		
*	_ACEMENT *	SPUR ISD (063903)	
*	Total for SPUR ISD (063903) *		
*	_ACEMENT *	SUNDOWN ISD (110907)	
*	EMENT *		

Total for SUNDOWN ISD (110907) \* 10

Region	District	Placement Type	SE#	NSE#
	WELLMAN-UNION CISD (223904)	DISCRETIONARY PLACEMENT	*	0
		Total for WELLMAN-UNION CISD (223904)	*	0
	WHITEFACE CISD (040902)	DISCRETIONARY PLACEMENT	0	*
		Total for WHITEFACE CISD (040902)	0	*
	WILSON ISD (153907)	DISCRETIONARY PLACEMENT	*	*
		Total for WILSON ISD (153907)	*	*
		Total for 17	811	2,003
Grand To	otal		811	2,003

Region	District	Placement Type	SE#	NSE#
16	AMARILLO ISD (188901)	DISCRETIONARY EXPULSION	*	10
		DISCRETIONARY PLACEMENT	201	517
		MANDATORY EXPULSION	*	14
		MANDATORY PLACEMENT	42	123
		Total for AMARILLO ISD (188901)	249	664
	BOOKER ISD (148901)	DISCRETIONARY PLACEMENT	0	د
		MANDATORY PLACEMENT	0	4
		Total for BOOKER ISD (148901)	0	si L
	BORGER ISD (117901)	DISCRETIONARY EXPULSION	*	t
		DISCRETIONARY PLACEMENT	37	62
		MANDATORY PLACEMENT	*	,
		Total for BORGER ISD (117901)	41	65
	BOYS RANCH ISD (180901)	DISCRETIONARY PLACEMENT	*	8
		MANDATORY PLACEMENT	*	5
		Total for BOYS RANCH ISD (180901)	8	13
	BUSHLAND ISD (188904)	DISCRETIONARY EXPULSION	0	اد
		DISCRETIONARY PLACEMENT	0	اد
		Total for BUSHLAND ISD (188904)	0	te .
	CANADIAN ISD (106901)	DISCRETIONARY PLACEMENT	*	4
		Total for CANADIAN ISD (106901)	*	ł
	CANYON ISD (191901)	DISCRETIONARY PLACEMENT	32	105
		MANDATORY EXPULSION	0	Å
		MANDATORY PLACEMENT	13	*
		Total for CANYON ISD (191901)	45	154
	CHILDRESS ISD (038901)	DISCRETIONARY EXPULSION	*	*
		DISCRETIONARY PLACEMENT	*	*
		Total for CHILDRESS ISD (038901)	14	15
	CLARENDON ISD (065901)	DISCRETIONARY PLACEMENT	*	ł.
		MANDATORY PLACEMENT	*	te .
		Total for CLARENDON ISD (065901)	*	7
	CLAUDE ISD (006902)	MANDATORY PLACEMENT	0	4
	• • • •	Total for CLAUDE ISD (006902)	0	ł
	DALHART ISD (056901)	DISCRETIONARY PLACEMENT	*	19
		MANDATORY PLACEMENT	*	C
		Total for DALHART ISD (056901)	7	19
	DIMMITT ISD (035901)	DISCRETIONARY EXPULSION	*	ł.
		DISCRETIONARY PLACEMENT	13	42
		MANDATORY PLACEMENT	*	
		Total for DIMMITT ISD (035901)	14	47
	DUMAS ISD (171901)	DISCRETIONARY EXPULSION	*	
		DISCRETIONARY PLACEMENT	27	90
		MANDATORY EXPULSION	*	
		MANDATORY PLACEMENT	*	19
		Total for DUMAS ISD (171901)	29	112
	FRIONA ISD (185903)	DISCRETIONARY PLACEMENT	*	,
		MANDATORY PLACEMENT	*	,
	•	Total for FRIONA ISD (185903)	*	9

egion	District	Placement Type	SE#	NSE#
6	HAPPY ISD (219901)	MANDATORY PLACEMENT	*	
		Total for HAPPY ISD (219901)	*	
	HEREFORD ISD (059901)	DISCRETIONARY PLACEMENT	*	138
		MANDATORY PLACEMENT	*	ç
		Total for HEREFORD ISD (059901)	44	147
	HIGHLAND PARK ISD (188903)	DISCRETIONARY PLACEMENT	5	5
		Total for HIGHLAND PARK ISD (188903)	5	5
	KRESS ISD (219905)	DISCRETIONARY PLACEMENT	0	
		MANDATORY PLACEMENT	0	
		Total for KRESS ISD (219905)	0	1
	LEFORS ISD (090902)	MANDATORY EXPULSION	*	
		Total for LEFORS ISD (090902)	*	
	MEMPHIS ISD (096904)	DISCRETIONARY PLACEMENT	*	
		MANDATORY EXPULSION	*	
		Total for MEMPHIS ISD (096904)	*	5
	NAZARETH ISD (035903)	MANDATORY PLACEMENT	0	1
		Total for NAZARETH ISD (035903)	0	
	PAMPA ISD (090904)	DISCRETIONARY EXPULSION	*	1
		DISCRETIONARY PLACEMENT	*	17
		MANDATORY EXPULSION	*	
		MANDATORY PLACEMENT	5	,
	•	Total for PAMPA ISD (090904)	7	26
	PERRYTON ISD (179901)	DISCRETIONARY PLACEMENT	*	25
		MANDATORY PLACEMENT	*	13
	•	Total for PERRYTON ISD (179901)	10	38
	RIVER ROAD ISD (188902)	DISCRETIONARY PLACEMENT	*	
	, , , ,	MANDATORY PLACEMENT	*	
		Total for RIVER ROAD ISD (188902)	*	12
	SANFORD-FRITCH ISD (117903)	DISCRETIONARY PLACEMENT	*	
		Total for SANFORD-FRITCH ISD (117903)	*	
	SHAMROCK ISD (242902)	DISCRETIONARY PLACEMENT	0	*
		Total for SHAMROCK ISD (242902)	0	
	SPEARMAN ISD (098904)	DISCRETIONARY PLACEMENT	*	
		Total for SPEARMAN ISD (098904)	*	,
	STRATFORD ISD (211902)	MANDATORY PLACEMENT	0	
		Total for STRATFORD ISD (211902)	0	,
	SUNRAY ISD (171902)	MANDATORY EXPULSION	0	t
	66NRAT 16D (171362)	Total for SUNRAY ISD (171902)	0	
	TEXLINE ISD (056902)	DISCRETIONARY PLACEMENT	0	
		MANDATORY EXPULSION	0	
	1	Total for TEXLINE ISD (056902)	0	
	TULIA ISD (219903)	DISCRETIONARY PLACEMENT	13	
	TULIA ISD (219903)	MANDATORY PLACEMENT	0	
		Total for TULIA ISD (219903)	13	22
	WELLINGTON ISD (044902)	DISCRETIONARY PLACEMENT	13	
	WELLINGTON ISD (044902)	Total for WELLINGTON ISD (044902)	*	
		DISCRETIONARY PLACEMENT	*	19
	WHEELER ISD (242903)	Total for WHEELER ISD (242903)	*	19
				15
	WHITE DEER ISD (033904)	MANDATORY PLACEMENT	0	
		Total for WHITE DEER ISD (033904)	0	
		Total for 16	499 499	1,409 1,409
Frand T				

Region	District	Placement Type	SE#	NSE#
15	BALLINGER ISD (200901)	DISCRETIONARY EXPULSION	0	*
		DISCRETIONARY PLACEMENT	11	29
		MANDATORY PLACEMENT	0	*
		Total for BALLINGER ISD (200901)	11	38
	BANGS ISD (025901)	DISCRETIONARY EXPULSION	*	*
		DISCRETIONARY PLACEMENT	12	11
		MANDATORY EXPULSION	*	*
		MANDATORY PLACEMENT	*	*
		Total for BANGS ISD (025901)	16	15
	BLANKET ISD (025904)	MANDATORY PLACEMENT	*	*
		Total for BLANKET ISD (025904)	*	*
	BRADY ISD (160901)	DISCRETIONARY PLACEMENT	*	*
		MANDATORY PLACEMENT	*	*
		Total for BRADY ISD (160901)	14	13
	BRONTE ISD (041901)	DISCRETIONARY PLACEMENT	*	*
		MANDATORY EXPULSION	*	*
		Total for BRONTE ISD (041901)	*	*
	BROOKESMITH ISD (025908)	MANDATORY PLACEMENT	*	*
	· · · · ·	Total for BROOKESMITH ISD (025908)	*	*
	BROWNWOOD ISD (025902)	DISCRETIONARY PLACEMENT	6	134
		MANDATORY EXPULSION	*	*
		MANDATORY PLACEMENT	*	*
		Total for BROWNWOOD ISD (025902)	8	151
	CHEROKEE ISD (206903)	DISCRETIONARY PLACEMENT	*	*
	,,	Total for CHEROKEE ISD (206903)	*	*
	CHRISTOVAL ISD (226901)	DISCRETIONARY EXPULSION	*	*
		DISCRETIONARY PLACEMENT	*	5
		MANDATORY EXPULSION	*	*
		MANDATORY PLACEMENT	*	*
		Total for CHRISTOVAL ISD (226901)	9	10
	COLEMAN ISD (042901)	DISCRETIONARY PLACEMENT	8	12
		MANDATORY PLACEMENT	0	5
		Total for COLEMAN ISD (042901)	8	17
	CROCKETT COUNTY CONSOLIDATED (	CSD (0530 DISCRETIONARY PLACEMENT	*	*
	Checker Coon Contraction	MANDATORY PLACEMENT	*	*
		Total for CROCKETT COUNTY CONSOLIDATED CSD (053001)	*	*
	EARLY ISD (025909)	DISCRETIONARY PLACEMENT	*	*
	EARET IOD (023303)	MANDATORY PLACEMENT	*	*
		Total for EARLY ISD (025909)	8	5
	EDEN CISD (048901)	DISCRETIONARY PLACEMENT	o *	
	EDEN CISD (040901)	Total for EDEN CISD (048901)	*	*
		DISCRETIONARY PLACEMENT	-	- 40
	GRAPE CREEK ISD (226907)		5	12
			*	
		Total for GRAPE CREEK ISD (226907)	7	20

Region	District	Placement Type	SE#	NSE#
15	IRION COUNTY ISD (118902)	DISCRETIONARY EXPULSION	*	*
		DISCRETIONARY PLACEMENT	*	*
		MANDATORY PLACEMENT	*	*
		Total for IRION COUNTY ISD (118902)	*	6
	JUNCTION ISD (134901)	DISCRETIONARY PLACEMENT	*	*
		MANDATORY PLACEMENT	*	*
		Total for JUNCTION ISD (134901)	*	*
	LOHN ISD (160905)	DISCRETIONARY PLACEMENT	0	*
		Total for LOHN ISD (160905)	0	*
	MASON ISD (157901)	DISCRETIONARY PLACEMENT	*	*
		MANDATORY PLACEMENT	*	*
		Total for MASON ISD (157901)	*	10
	MAY ISD (025905)	MANDATORY EXPULSION	0	*
		Total for MAY ISD (025905)	0	*
	MILES ISD (200902)	DISCRETIONARY PLACEMENT	*	*
		MANDATORY PLACEMENT	*	*
		Total for MILES ISD (200902)	*	15
	NOVICE ISD (042906)	MANDATORY PLACEMENT	*	*
		Total for NOVICE ISD (042906)	*	*
	NUECES CANYON CISD (069902)	DISCRETIONARY PLACEMENT	*	*
		MANDATORY PLACEMENT	*	*
		Total for NUECES CANYON CISD (069902)	*	5
	PAINT ROCK ISD (048903)	DISCRETIONARY PLACEMENT	*	*
		MANDATORY PLACEMENT	*	*
		Total for PAINT ROCK ISD (048903)	*	6
	RICHLAND SPRINGS ISD (206902)	MANDATORY PLACEMENT	*	*
		Total for RICHLAND SPRINGS ISD (206902)	*	*
	ROBERT LEE ISD (041902)	DISCRETIONARY PLACEMENT	*	*
		Total for ROBERT LEE ISD (041902)	*	*
	ROCHELLE ISD (160904)	DISCRETIONARY PLACEMENT	*	0
		Total for ROCHELLE ISD (160904)	*	0
	ROCKSPRINGS ISD (069901)	DISCRETIONARY PLACEMENT	*	*
		MANDATORY PLACEMENT	*	*
		Total for ROCKSPRINGS ISD (069901)	*	*
	SAN ANGELO ISD (226903)	DISCRETIONARY EXPULSION	*	*
		DISCRETIONARY PLACEMENT	390	970
		MANDATORY EXPULSION	*	*
		MANDATORY PLACEMENT	61	145
		Total for SAN ANGELO ISD (226903)	452	1,116
	SAN FELIPE-DEL RIO CISD (233901)	DISCRETIONARY EXPULSION	15	35
		DISCRETIONARY PLACEMENT	24	88
		MANDATORY EXPULSION	*	*
		MANDATORY PLACEMENT	*	*
		Total for SAN FELIPE-DEL RIO CISD (233901)	49	153
	SAN SABA ISD (206901)	DISCRETIONARY PLACEMENT	5	*
		Total for SAN SABA ISD (206901)	5	*
	SANTA ANNA ISD (042903)	DISCRETIONARY PLACEMENT	*	*
		Total for SANTA ANNA ISD (042903)	*	*

Region	District	Placement Type	SE#	NSE#
15	SCHLEICHER ISD (207901)	DISCRETIONARY PLACEMENT	*	*
		MANDATORY PLACEMENT	*	*
		Total for SCHLEICHER ISD (207901)	*	7
	SONORA ISD (218901)	DISCRETIONARY EXPULSION	* * * * * * * * * * * * * * * * * * *	*
		DISCRETIONARY PLACEMENT	*	*
		Total for SONORA ISD (218901)	*	9
	STERLING CITY ISD (216901)	DISCRETIONARY EXPULSION	*	*
		DISCRETIONARY PLACEMENT	*	*
		MANDATORY PLACEMENT	*	*
		Total for STERLING CITY ISD (216901)	*	6
	VERIBEST ISD (226908)	DISCRETIONARY PLACEMENT	*       *       *       *       *       *       *       *       *       *       *       *       *       0       0       0       0       0       0       0       0       0       0       0       0       0       * <t< td=""><td>*</td></t<>	*
		Total for VERIBEST ISD (226908)		*
	WALL ISD (226906)	MANDATORY PLACEMENT	0	*
		Total for WALL ISD (226906)	0	*
	WATER VALLEY ISD (226905)	DISCRETIONARY PLACEMENT	*	5
		Total for WATER VALLEY ISD (226905)	*         * <td< td=""><td>5</td></td<>	5
	WINTERS ISD (200904)	MANDATORY EXPULSION	*	*
		MANDATORY PLACEMENT	0 0 0 * * *	*
		Total for WINTERS ISD (200904)	*	*
		Total for 15	626	1,644
Grand To	DISCRETIONARY PLACEMENT		626	1,644

Region	District	Placement Type	SE#	NSE#
14	ABILENE ISD (221901)	DISCRETIONARY EXPULSION	17	22
		DISCRETIONARY PLACEMENT	405	748
		MANDATORY EXPULSION	7	18
		MANDATORY PLACEMENT	73	201
		Total for ABILENE ISD (221901)	502	989
	ALBANY ISD (209901)	DISCRETIONARY PLACEMENT	*	*
		MANDATORY PLACEMENT	*	*
		Total for ALBANY ISD (209901)	*	8
	ANSON ISD (127901)	DISCRETIONARY PLACEMENT	*	*
		MANDATORY PLACEMENT	*	*
		Total for ANSON ISD (127901)	11	7
	ASPERMONT ISD (217901)	DISCRETIONARY PLACEMENT	0	*
		Total for ASPERMONT ISD (217901)	0	*
	BAIRD ISD (030903)	MANDATORY PLACEMENT	0	*
		Total for BAIRD ISD (030903)	0	*
	BLACKWELL CISD (177903)	DISCRETIONARY PLACEMENT	0	*
		Total for BLACKWELL CISD (177903)	0	*
	BRECKENRIDGE ISD (215901)	DISCRETIONARY PLACEMENT	9	46
			0	7
		Total for BRECKENRIDGE ISD (215901)	9	53
	CISCO ISD (067902)	DISCRETIONARY EXPULSION	*	*
		DISCRETIONARY PLACEMENT	7	8
				*
		Total for CISCO ISD (067902)	7	10
	CLYDE CISD (030902)	DISCRETIONARY EXPULSION		
			11	25
		MANDATORY PLACEMENT Total for CLYDE CISD (030902)	14	30
	COLORADO ISD (168901)	DISCRETIONARY EXPULSION	14	30
	COLORADO ISD (168901)	DISCRETIONARY EXPOLSION DISCRETIONARY PLACEMENT	23	32
		MANDATORY PLACEMENT	23	32
		Total for COLORADO ISD (168901)	24	35
	COMANCHE ISD (047901)	DISCRETIONARY EXPULSION	*	
	COMANCHE ISD (047901)	DISCRETIONARY PLACEMENT	*	8
		MANDATORY PLACEMENT	*	0
		Total for COMANCHE ISD (047901)	*	22
	CROSS PLAINS ISD (030901)	DISCRETIONARY PLACEMENT	*	*
	CI(053 FEAINS ISD (050901)	Total for CROSS PLAINS ISD (030901)	*	*
	DE LEON ISD (047902)	DISCRETIONARY EXPULSION	*	*
		DISCRETIONARY PLACEMENT	*	14
		MANDATORY EXPULSION	*	*
		MANDATORY PLACEMENT	*	*
		Total for DE LEON ISD (047902)	*	18
	EASTLAND ISD (067903)	DISCRETIONARY PLACEMENT	*	5
	LAST LAND ISD (007903)	MANDATORY PLACEMENT	*	0

Total for EASTLAND ISD (067903) \* 5

Region	District	Placement Type	SE#	NSE#
14	EULA ISD (030906)	DISCRETIONARY PLACEMENT	0	7
		Total for EULA ISD (030906)	0	7
	GORMAN ISD (067904)	DISCRETIONARY EXPULSION	*	0
		DISCRETIONARY PLACEMENT	*	0
		Total for GORMAN ISD (067904)	*	0
	HAMLIN ISD (127903)	DISCRETIONARY PLACEMENT	*	*
		MANDATORY PLACEMENT	*	*
		Total for HAMLIN ISD (127903)	*	30
	HASKELL CISD (104901)	DISCRETIONARY PLACEMENT	*	*
			*	*
		Total for HASKELL CISD (104901)		10
	HAWLEY ISD (127904)	DISCRETIONARY PLACEMENT	*	*
				*
		Total for HAWLEY ISD (127904)		
	HERMLEIGH ISD (208901)			0
		Total for HERMLEIGH ISD (208901)		0
	JIM NED CISD (221911)	DISCRETIONARY EXPULSION DISCRETIONARY PLACEMENT	*	*
			*	*
		Total for JIM NED CISD (221911)	0	*
	LORAINE ISD (168902)	MANDATORY PLACEMENT Total for LORAINE ISD (168902)	0	*
		DISCRETIONARY PLACEMENT		*
	LUEDERS-AVOCA ISD (127905)		*	*
		Total for LUEDERS-AVOCA ISD (127905)	*	*
	MERKEL ISD (221904)	DISCRETIONARY EXPULSION	*	*
	MERREL ISD (221904)	DISCRETIONARY PLACEMENT	9	11
		MANDATORY PLACEMENT	*	*
		Total for MERKEL ISD (221904)	12	15
	MORAN ISD (209902)	DISCRETIONARY PLACEMENT	*	*
		MANDATORY PLACEMENT	*	*
		Total for MORAN ISD (209902)	*	*
	RANGER ISD (067907)	DISCRETIONARY PLACEMENT	*	12
		MANDATORY PLACEMENT	*	5
	•	Total for RANGER ISD (067907)	14	17
	RESPONSIVE EDUCATION SOLUTION	NS (22 DISCRETIONARY EXPULSION	0	*
		Total for RESPONSIVE EDUCATION SOLUTIONS (221801)	0	*
	ROSCOE ISD (177901)	DISCRETIONARY PLACEMENT	0	*
		Total for ROSCOE ISD (177901)	0	*
	ROTAN ISD (076904)	DISCRETIONARY PLACEMENT	*	*
		MANDATORY PLACEMENT	*	*
		Total for ROTAN ISD (076904)	*	5
	RULE ISD (104903)	MANDATORY PLACEMENT	0	*
		Total for RULE ISD (104903)	0	*
	SNYDER ISD (208902)	DISCRETIONARY PLACEMENT	27	76
		MANDATORY EXPULSION	*	*

MANDATORY PLACEMENT	*	*
Total for SNYDER ISD (208902)	32	83

Region	District	Placement Type	SE#	NSE#
14	STAMFORD ISD (127906)	DISCRETIONARY PLACEMENT	*	20
		MANDATORY PLACEMENT	*	0
		Total for STAMFORD ISD (127906)	8	20
	SWEETWATER ISD (177902)	DISCRETIONARY PLACEMENT	*	67
		MANDATORY PLACEMENT	*	9
		Total for SWEETWATER ISD (177902)	18	76
	WYLIE ISD (221912)	DISCRETIONARY EXPULSION	*	*
		DISCRETIONARY PLACEMENT	*	*
		MANDATORY PLACEMENT	*	*
		Total for WYLIE ISD (221912)	*	8
		Total for 14	672	1,469
Grand Tot	al		672	1,469

aion	District	Placement Type	SE#	NS
	AMERICAN YOUTHWORKS CHARTER SC		*	
		Total for AMERICAN YOUTHWORKS CHARTER SCHOOL (227801)	*	
	AUSTIN CAN ACADEMY CHARTER SCHO		5	
		Total for AUSTIN CAN ACADEMY CHARTER SCHOOL (227818)	5	
	AUSTIN ISD (227901)	DISCRETIONARY EXPULSION	*	
	()	DISCRETIONARY PLACEMENT	332	
		MANDATORY EXPULSION	*	
		MANDATORY PLACEMENT	332	
		Total for AUSTIN ISD (227901)	687	1,
	BASTROP ISD (011901)	DISCRETIONARY EXPULSION	*	
		DISCRETIONARY PLACEMENT	76	
		MANDATORY EXPULSION	*	
		MANDATORY PLACEMENT	29	
	1	Total for BASTROP ISD (011901)	112	
	BLANCO ISD (016902)	DISCRETIONARY PLACEMENT	*	
		Total for BLANCO ISD (016902)	*	
	BURNET CISD (027903)	DISCRETIONARY PLACEMENT	14	
	Borriver BIOD (027303)	MANDATORY PLACEMENT	14	
		Total for BURNET CISD (027903)	28	
	COMAL ISD (046902)	DISCRETIONARY EXPULSION	*	
	COMAL ISD (040302)	DISCRETIONARY PLACEMENT	49	
		MANDATORY EXPULSION	*	
		MANDATORY PLACEMENT	43	
		Total for COMAL ISD (046902)	43 97	
	COMFORT ISD (130902)	DISCRETIONARY PLACEMENT	*	
		MANDATORY PLACEMENT	*	
		Total for COMFORT ISD (130902)	*	
	DEL VALLE ISD (227910)	DISCRETIONARY PLACEMENT	*	
	DEL VALLE ISD (227910)	MANDATORY PLACEMENT	*	
		Total for DEL VALLE ISD (227910)	97	
	DIME BOX ISD (144903)	DISCRETIONARY PLACEMENT	0	
	DIVIE BOX 13D (144903)	Total for DIME BOX ISD (144903)	0	
	DRIPPING SPRINGS ISD (105904)	DISCRETIONARY PLACEMENT	19	
	DRIPPING SPRINGS ISD (105904)	MANDATORY PLACEMENT	6	
		Total for DRIPPING SPRINGS ISD (105904)	25	
	EANES ISD (227909)	DISCRETIONARY PLACEMENT	25 10	
	EANES ISD (227909)	MANDATORY PLACEMENT	10	
		Total for EANES ISD (227909)	20	
			20	
	EDEN PARK ACADEMY (227803)			
		Total for EDEN PARK ACADEMY (227803)	0	
	ELGIN ISD (011902)	DISCRETIONARY EXPULSION	0	
			48	
			0	
			8	
		Total for ELGIN ISD (011902)	56	
	FLATONIA ISD (075901)	DISCRETIONARY PLACEMENT	*	

Total for FLATONIA ISD (075901) \* \*

Region	District	Placement Type	SE#	NSE#
13	FLORENCE ISD (246902)	DISCRETIONARY PLACEMENT	*	22
10		MANDATORY PLACEMENT	*	8
		Total for FLORENCE ISD (246902)	9	30
	FREDERICKSBURG ISD (086901)	DISCRETIONARY PLACEMENT		32
		MANDATORY EXPULSION	*	*
		MANDATORY PLACEMENT	12 * * * 15 * 15 * * * * * * * * * * * * *	*
	•	Total for FREDERICKSBURG ISD (086901)		56
	FRUIT OF EXCELLENCE (227812)	DISCRETIONARY EXPULSION		0
		Total for FRUIT OF EXCELLENCE (227812)	*	0
	GEORGETOWN ISD (246904)	DISCRETIONARY EXPULSION	*	18
		DISCRETIONARY PLACEMENT	21	90
		MANDATORY EXPULSION	*	5
		MANDATORY PLACEMENT		32
		Total for GEORGETOWN ISD (246904)	34	145
	GIDDINGS ISD (144901)	DISCRETIONARY PLACEMENT	*	*
		MANDATORY PLACEMENT	*	*
	1	Total for GIDDINGS ISD (144901)	7	21
	GONZALES ISD (089901)	DISCRETIONARY PLACEMENT	*	31
		MANDATORY EXPULSION	*	*
			*	*
		Total for GONZALES ISD (089901)		45
	GRANGER ISD (246905)	DISCRETIONARY EXPULSION	-	*
		Total for GRANGER ISD (246905)	0	*
	HARPER ISD (086902)	DISCRETIONARY PLACEMENT	*	*
		MANDATORY PLACEMENT Total for HARPER ISD (086902)	*	5
	HAYS CISD (105906)	DISCRETIONARY EXPULSION	*	<b>5</b> 20
	HATS CISD (105906)	DISCRETIONARY EXPOLSION DISCRETIONARY PLACEMENT	70	20
		MANDATORY EXPULSION	/8	209
		MANDATORY PLACEMENT	10	109
		Total for HAYS CISD (105906)		348
	HUTTO ISD (246906)	DISCRETIONARY PLACEMENT	*	41
		MANDATORY PLACEMENT	*	14
		Total for HUTTO ISD (246906)	9	55
	JARRELL ISD (246907)	DISCRETIONARY EXPULSION	*	*
		DISCRETIONARY PLACEMENT	*	14
		MANDATORY PLACEMENT	*	*
	•	Total for JARRELL ISD (246907)	5	20
	JOHNSON CITY ISD (016901)	DISCRETIONARY PLACEMENT	*	*
		MANDATORY EXPULSION	*	
	·	Total for JOHNSON CITY ISD (016901)	*	16
	KATHERINE ANNE PORTER SCHOOL (1058)	01) DISCRETIONARY PLACEMENT	*	*
		Total for KATHERINE ANNE PORTER SCHOOL (105801)	*	*
	LA GRANGE ISD (075902)	DISCRETIONARY PLACEMENT	17	39
		MANDATORY EXPULSION	0	*
		MANDATORY PLACEMENT	0	*
		Total for LA GRANGE ISD (075902)	17	44

Region	District	Placement Type	SE#	NSE#
	LAGO VISTA ISD (227912)	DISCRETIONARY PLACEMENT	*	9
		MANDATORY PLACEMENT	*	11
		Total for LAGO VISTA ISD (227912)	*	20
	LAKE TRAVIS ISD (227913)	DISCRETIONARY EXPULSION	*	*
		DISCRETIONARY PLACEMENT	25	63
		MANDATORY EXPULSION	*	*
		MANDATORY PLACEMENT	19	44
		Total for LAKE TRAVIS ISD (227913)	47	109
	LEANDER ISD (246913)	DISCRETIONARY EXPULSION	*	17
		DISCRETIONARY PLACEMENT	125	343
		MANDATORY EXPULSION	*	7
		MANDATORY PLACEMENT	67	201
		Total for LEANDER ISD (246913)	201	568
	LEXINGTON ISD (144902)	DISCRETIONARY PLACEMENT	*	*
		MANDATORY PLACEMENT	*	*
		Total for LEXINGTON ISD (144902)	*	6
	LIBERTY HILL ISD (246908)	DISCRETIONARY PLACEMENT	*	*
		MANDATORY PLACEMENT	*	*
		Total for LIBERTY HILL ISD (246908)	*	14
	LLANO ISD (150901)	DISCRETIONARY EXPULSION	*	*
		DISCRETIONARY PLACEMENT	28	58
		MANDATORY PLACEMENT	*	*
		Total for LLANO ISD (150901)	35	77
	LOCKHART ISD (028902)	DISCRETIONARY EXPULSION	*	*
		DISCRETIONARY PLACEMENT	58	137
		MANDATORY PLACEMENT	*	*
		Total for LOCKHART ISD (028902)	59	145
	LULING ISD (028903)	DISCRETIONARY PLACEMENT	*	28
		MANDATORY PLACEMENT	*	6
		Total for LULING ISD (028903)	9	34
	MANOR ISD (227907)	DISCRETIONARY PLACEMENT	5	24
		MANDATORY PLACEMENT	7	14
		Total for MANOR ISD (227907)	12	38
	MARBLE FALLS ISD (027904)	DISCRETIONARY PLACEMENT	32	52
		MANDATORY PLACEMENT	11	25
		Total for MARBLE FALLS ISD (027904)	43	77
	MARION ISD (094904)	DISCRETIONARY PLACEMENT	9	*
		MANDATORY PLACEMENT	0	*
		Total for MARION ISD (094904)	9	21
	NAVARRO ISD (094903)	DISCRETIONARY EXPULSION	*	*
		DISCRETIONARY PLACEMENT	*	*
			*	10
L		Total for NAVARRO ISD (094903)	*	20
	NEW BRAUNFELS ISD (046901)	DISCRETIONARY EXPULSION	*	
$\vdash$			22	55
$\vdash$		MANDATORY EXPULSION	*	*
		MANDATORY PLACEMENT	12	36

Total for NEW BRAUNFELS ISD (046901) 35 93

Region	District	Placement Type	SE#	NSE#
13	NIXON-SMILEY CISD (089903)	DISCRETIONARY EXPULSION	0	5
		DISCRETIONARY PLACEMENT	7	47
		MANDATORY PLACEMENT	0	8
		Total for NIXON-SMILEY CISD (089903)	7	60
	PFLUGERVILLE ISD (227904)	DISCRETIONARY EXPULSION	*	*
		DISCRETIONARY PLACEMENT	36	158
		MANDATORY EXPULSION	*	*
		MANDATORY PLACEMENT	66	253
		Total for PFLUGERVILLE ISD (227904)	104	419
	PRAIRIE LEA ISD (028906)	DISCRETIONARY PLACEMENT	5	5
		Total for PRAIRIE LEA ISD (028906)	5	
	ROUND ROCK ISD (246909)	DISCRETIONARY EXPULSION	*	13
		DISCRETIONARY PLACEMENT	130	524
		MANDATORY EXPULSION	*	10
		MANDATORY PLACEMENT	44	238
		Total for ROUND ROCK ISD (246909)	177	785
	SAN MARCOS CISD (105902)	DISCRETIONARY EXPULSION	*	k
		DISCRETIONARY PLACEMENT	*	k
		MANDATORY PLACEMENT	18	104
		Total for SAN MARCOS CISD (105902)	27	193
	SCHERTZ-CIBOLO-U CITY ISD (094902)	DISCRETIONARY EXPULSION	*	*
		DISCRETIONARY PLACEMENT	36	91
		MANDATORY EXPULSION	*	*
		MANDATORY PLACEMENT	*	13
		Total for SCHERTZ-CIBOLO-U CITY ISD (094902)	42	111
	SCHULENBURG ISD (075903)	DISCRETIONARY PLACEMENT	*	k
		MANDATORY PLACEMENT	*	×
		Total for SCHULENBURG ISD (075903)	6	6
	SEGUIN ISD (094901)	DISCRETIONARY EXPULSION	*	*
		DISCRETIONARY PLACEMENT	96	285
		MANDATORY EXPULSION	*	×
		MANDATORY PLACEMENT	22	65
		Total for SEGUIN ISD (094901)	118	354
	SMITHVILLE ISD (011904)	DISCRETIONARY PLACEMENT	6	21
		MANDATORY EXPULSION	*	×
		MANDATORY PLACEMENT	*	×
	-	Total for SMITHVILLE ISD (011904)	11	30
	TAYLOR ISD (246911)	DISCRETIONARY EXPULSION	*	×
		DISCRETIONARY PLACEMENT	39	116
		MANDATORY PLACEMENT	*	4
		Total for TAYLOR ISD (246911)	43	131
	TEXAS SCH FOR THE DEAF (227906)	DISCRETIONARY PLACEMENT	30	k
		MANDATORY EXPULSION	*	,
		MANDATORY PLACEMENT	*	,
		Total for TEXAS SCH FOR THE DEAF (227906)	47	ł
	THORNDALE ISD (166905)	DISCRETIONARY PLACEMENT	*	
		MANDATORY PLACEMENT	*	*

Total for THORNDALE ISD (166905) \* 5

Region	District	Placement Type	SE#	NSE#
13	THRALL ISD (246912)	DISCRETIONARY PLACEMENT	*	*
		MANDATORY PLACEMENT	*	*
	•	Total for THRALL ISD (246912)	*	6
	WAELDER ISD (089905)	DISCRETIONARY EXPULSION	*	
		DISCRETIONARY PLACEMENT	*	6
		MANDATORY PLACEMENT	*	*
		Total for WAELDER ISD (089905)	*	10
	WIMBERLEY ISD (105905)	DISCRETIONARY PLACEMENT	*	30
		MANDATORY PLACEMENT	*	17
		Total for WIMBERLEY ISD (105905)	13	47
		Total for 13	2,424	7,203
Grand T	otal		2,424	7,203

Region	District	Placement Type	SE#	NSE#
12	ABBOTT ISD (109901)	DISCRETIONARY PLACEMENT	0	*
		Total for ABBOTT ISD (109901)	0	*
	ACADEMY ISD (014901)	DISCRETIONARY PLACEMENT	8	18
		Total for ACADEMY ISD (014901)	8	18
	AXTELL ISD (161918)	DISCRETIONARY EXPULSION	*	*
		DISCRETIONARY PLACEMENT	*	*
		Total for AXTELL ISD (161918)	*	*
	BARTLETT ISD (014902)	DISCRETIONARY PLACEMENT	*	*
		MANDATORY EXPULSION	*	*
		Total for BARTLETT ISD (014902)	*	10
	BELTON ISD (014903)	DISCRETIONARY EXPULSION	12	*
		DISCRETIONARY PLACEMENT	24	71
		MANDATORY EXPULSION	*	*
		MANDATORY PLACEMENT	*	24
		Total for BELTON ISD (014903)	47	119
	BLOOMING GROVE ISD (175902)	DISCRETIONARY PLACEMENT	*	5
		Total for BLOOMING GROVE ISD (175902)	*	5
	BLUM ISD (109913)	DISCRETIONARY EXPULSION	*	*
		DISCRETIONARY PLACEMENT	*	*
		Total for BLUM ISD (109913)	*	*
	BOSQUEVILLE ISD (161923)	DISCRETIONARY PLACEMENT	*	*
		MANDATORY PLACEMENT	*	*
		Total for BOSQUEVILLE ISD (161923)	*	9
	BRUCEVILLE-EDDY ISD (161919)	DISCRETIONARY EXPULSION	*	*
			8	13
		MANDATORY PLACEMENT Total for BRUCEVILLE-EDDY ISD (161919)	10	15
	BYNUM ISD (109902)	DISCRETIONARY PLACEMENT	0	*
	B1110M16B (109902)	Total for BYNUM ISD (109902)	0	*
	CHILTON ISD (073901)	DISCRETIONARY PLACEMENT	*	*
		Total for CHILTON ISD (073901)	*	*
	CHINA SPRING ISD (161920)	DISCRETIONARY PLACEMENT	6	*
		MANDATORY PLACEMENT	0	*
		Total for CHINA SPRING ISD (161920)	6	18
	CLIFTON ISD (018901)	DISCRETIONARY PLACEMENT	*	15
-		MANDATORY PLACEMENT	*	7
		Total for CLIFTON ISD (018901)	*	22
	CONNALLY ISD (161921)	DISCRETIONARY PLACEMENT	27	47
		MANDATORY EXPULSION	0	*
		MANDATORY PLACEMENT	0	*
		Total for CONNALLY ISD (161921)	27	51
	COOLIDGE ISD (147901)	DISCRETIONARY PLACEMENT	5	*
		Total for COOLIDGE ISD (147901)	5	*
	COPPERAS COVE ISD (050910)	DISCRETIONARY EXPULSION	18	59
		DISCRETIONARY PLACEMENT	23	83
		MANDATORY EXPULSION	*	*
L		MANDATORY PLACEMENT	*	*
		Total for COPPERAS COVE ISD (050910)	59	184

Region	District	Placement Type	SE#	NSE#
12	CORSICANA ISD (175903)	DISCRETIONARY EXPULSION	*	*
		DISCRETIONARY PLACEMENT	40	123
		MANDATORY EXPULSION	*	*
		MANDATORY PLACEMENT	9	24
		Total for CORSICANA ISD (175903)	58	166
	COVINGTON ISD (109903)	DISCRETIONARY PLACEMENT	*	*
		Total for COVINGTON ISD (109903)	*	*
	CRANFILLS GAP ISD (018908)	DISCRETIONARY PLACEMENT	0	*
		Total for CRANFILLS GAP ISD (018908)	0	*
	CRAWFORD ISD (161901)	DISCRETIONARY PLACEMENT	0	*
		Total for CRAWFORD ISD (161901)	0	*
	DAWSON ISD (175904)	DISCRETIONARY PLACEMENT	0	6
		Total for DAWSON ISD (175904)	0	6
	EVANT ISD (050901)	DISCRETIONARY PLACEMENT	*	*
		Total for EVANT ISD (050901)	*	*
	FAIRFIELD ISD (081902)	DISCRETIONARY PLACEMENT	*	29
		MANDATORY PLACEMENT	*	8
		Total for FAIRFIELD ISD (081902)	15	37
	FROST ISD (175905)	DISCRETIONARY PLACEMENT	*	*
	· · · · ·	Total for FROST ISD (175905)	*	*
	GATESVILLE ISD (050902)	DISCRETIONARY EXPULSION	*	*
		DISCRETIONARY PLACEMENT	15	39
		MANDATORY EXPULSION	*	*
		MANDATORY PLACEMENT	7	15
		Total for GATESVILLE ISD (050902)	29	59
	GOLDTHWAITE ISD (167901)	DISCRETIONARY PLACEMENT	6	*
		MANDATORY PLACEMENT	0	*
	•	Total for GOLDTHWAITE ISD (167901)	6	19
	GROESBECK ISD (147902)	DISCRETIONARY PLACEMENT	24	41
		MANDATORY EXPULSION	*	*
		MANDATORY PLACEMENT	*	*
	•	Total for GROESBECK ISD (147902)	27	50
	HAMILTON ISD (097902)	DISCRETIONARY PLACEMENT	5	23
	• • • •	Total for HAMILTON ISD (097902)	5	23
	HICO ISD (097903)	DISCRETIONARY PLACEMENT	*	*
		MANDATORY PLACEMENT	*	*
	•	Total for HICO ISD (097903)	10	12
	HILLSBORO ISD (109904)	DISCRETIONARY EXPULSION	0	*
		DISCRETIONARY PLACEMENT	7	*
		Total for HILLSBORO ISD (109904)	7	26
	HOLLAND ISD (014905)	DISCRETIONARY EXPULSION	*	*
		DISCRETIONARY PLACEMENT	*	*
		MANDATORY PLACEMENT	*	*
	1	Total for HOLLAND ISD (014905)	*	*
	HUBBARD ISD (109905)	DISCRETIONARY PLACEMENT	*	7
		Total for HUBBARD ISD (109905)	*	7
F	IREDELL ISD (018906)	DISCRETIONARY PLACEMENT	0	*
		Total for IREDELL ISD (018906)	0	*

Region	District	Placement Type	SE#	NSE#
12	ITASCA ISD (109907)	DISCRETIONARY EXPULSION	*	*
		DISCRETIONARY PLACEMENT	13	18
		MANDATORY PLACEMENT	*	*
		Total for ITASCA ISD (109907)	22	25
	KERENS ISD (175907)	DISCRETIONARY PLACEMENT	* SCA ISD (109907) 22 * * * * * * * * * * * * * * * * * *	*
		MANDATORY PLACEMENT	*	*
	•	Total for KERENS ISD (175907)	*	6
	KILLEEN ISD (014906)	DISCRETIONARY EXPULSION	43	139
		DISCRETIONARY PLACEMENT	314	1,084
		MANDATORY EXPULSION	*	10
		MANDATORY PLACEMENT	*	107
		Total for KILLEEN ISD (014906)	394	1,340
	KOPPERL ISD (018907)	MANDATORY PLACEMENT		*
		Total for KOPPERL ISD (018907)	0	*
	LA VEGA ISD (161906)	DISCRETIONARY EXPULSION	*	*
		DISCRETIONARY PLACEMENT	16	101
		MANDATORY PLACEMENT	*	*
		Total for LA VEGA ISD (161906)	18	112
-	LAMPASAS ISD (141901)	DISCRETIONARY EXPULSION	*	*
		DISCRETIONARY PLACEMENT	11	26
		MANDATORY EXPULSION	*	20
		MANDATORY PLACEMENT	*	18
		Total for LAMPASAS ISD (141901)	20	46
	LORENA ISD (161907)	DISCRETIONARY PLACEMENT	*	+0
	LORENA ISD (101907)	MANDATORY EXPULSION	*	*
		MANDATORY PLACEMENT	8	24
		Total for LORENA ISD (161907)	-	43
	MARLIN ISD (073903)	DISCRETIONARY PLACEMENT	*	100
	MARLIN ISD (073903)	MANDATORY PLACEMENT	*	0
		Total for MARLIN ISD (073903)	84	100
	MART ISD (161908)	DISCRETIONARY PLACEMENT	5	100
	WART ISD (101906)	Total for MART ISD (161908)	5	*
	MCGREGOR ISD (161909)	DISCRETIONARY EXPULSION	3	*
	MCGREGOR ISD (161909)	DISCRETIONARY EXPOLSION DISCRETIONARY PLACEMENT	15	24
		MANDATORY PLACEMENT	15	
			16	27
		Total for MCGREGOR ISD (161909)	10	
	MERIDIAN ISD (018902)	DISCRETIONARY EXPULSION	*	8
			*	8
			^ 	
		Total for MERIDIAN ISD (018902)	*	11
	MEXIA ISD (147903)	DISCRETIONARY EXPULSION	*	*
		DISCRETIONARY PLACEMENT	18	80
		MANDATORY PLACEMENT	*	*
<b></b>		Total for MEXIA ISD (147903)	21	87
L	MIDWAY ISD (161903)	DISCRETIONARY EXPULSION	*	13
L		DISCRETIONARY PLACEMENT	28	70
L		MANDATORY EXPULSION	*	5
		MANDATORY PLACEMENT	*	21
1		Total for MIDWAY ISD (161903)	34	109

Region	District	Placement Type	SE#	NSE#
12	MILDRED ISD (175910)	DISCRETIONARY PLACEMENT	*	23
		MANDATORY PLACEMENT	*	9
		Total for MILDRED ISD (175910)	·       ·         10)       ·         ·       ·         002)       0         ·       ·         04)       ·         ·       ·         04)       ·         ·       ·         ·       ·         11)       ·         ·       ·	32
	MOODY ISD (161910)	DISCRETIONARY PLACEMENT	*	*
		MANDATORY PLACEMENT	*	*
	•	Total for MOODY ISD (161910)	*	*
	MULLIN ISD (167902)	MANDATORY PLACEMENT	0	*
		Total for MULLIN ISD (167902)	0	*
	OGLESBY ISD (050904)	MANDATORY EXPULSION	*	*
		MANDATORY PLACEMENT	*	*
	•	Total for OGLESBY ISD (050904)	*	*
	PENELOPE ISD (109914)	DISCRETIONARY PLACEMENT	0	*
		Total for PENELOPE ISD (109914)	0	*
	RICE ISD (175911)	DISCRETIONARY PLACEMENT	*	*
		MANDATORY PLACEMENT	*	*
	1	Total for RICE ISD (175911)	*	11
	RIESEL ISD (161912)	DISCRETIONARY EXPULSION	*	*
		DISCRETIONARY PLACEMENT	*	*
		Total for RIESEL ISD (161912)	*	*
	ROBINSON ISD (161922)	DISCRETIONARY EXPULSION	*	*
		DISCRETIONARY PLACEMENT	6	9
		MANDATORY EXPULSION	*	
		MANDATORY PLACEMENT	6	6
		Total for ROBINSON ISD (161922)	-	20
	ROGERS ISD (014907)	DISCRETIONARY PLACEMENT	-	
		MANDATORY PLACEMENT		*
		Total for ROGERS ISD (014907)	-	16
	ROSEBUD-LOTT ISD (073905)	DISCRETIONARY PLACEMENT	*	*
		MANDATORY PLACEMENT	*	*
		Total for ROSEBUD-LOTT ISD (073905)	5	16
	SALADO ISD (014908)	DISCRETIONARY EXPULSION	*	*
		DISCRETIONARY PLACEMENT	*	11
		MANDATORY PLACEMENT	*	*
		Total for SALADO ISD (014908)	5	20
	TEAGUE ISD (081904)	DISCRETIONARY PLACEMENT	*	
		MANDATORY PLACEMENT	*	*
	-	Total for TEAGUE ISD (081904)	17	26
	TEMPLE ISD (014909)	DISCRETIONARY EXPULSION	35	57
		DISCRETIONARY PLACEMENT	129	291
		MANDATORY EXPULSION	*	*
		MANDATORY PLACEMENT	*	*
	•	Total for TEMPLE ISD (014909)	193	398
	TROY ISD (014910)	DISCRETIONARY EXPULSION	*	*
	(	DISCRETIONARY PLACEMENT	7	11
	1	MANDATORY PLACEMENT	*	*
	1	Total for TROY ISD (014910)	9	14
	VALLEY MILLS ISD (018904)	DISCRETIONARY PLACEMENT	*	*
		MANDATORY EXPULSION	*	*
		MANDATORY PLACEMENT	*	*

Total for VALLEY MILLS ISD (018904) 5 \*

Region	District	Placement Type	SE#	NSE#
12	WACO ISD (161914)	DISCRETIONARY EXPULSION	55	225
		DISCRETIONARY PLACEMENT	230	765
		MANDATORY EXPULSION	*	14
		MANDATORY PLACEMENT	*	102
		Total for WACO ISD (161914)	334	1,106
	WALNUT SPRINGS ISD (018905)	DISCRETIONARY PLACEMENT	*	(
		Total for WALNUT SPRINGS ISD (018905)	*	(
	WEST ISD (161916)	DISCRETIONARY EXPULSION	*	1
		DISCRETIONARY PLACEMENT	8	19
		MANDATORY PLACEMENT	*	
		Total for WEST ISD (161916)	10	25
	WHITNEY ISD (109911)	DISCRETIONARY EXPULSION	*	6
		DISCRETIONARY PLACEMENT	*	15
		MANDATORY EXPULSION	*	
		MANDATORY PLACEMENT	6	
		Total for WHITNEY ISD (109911)	10	24
	WORTHAM ISD (081905)	DISCRETIONARY EXPULSION	*	
		DISCRETIONARY PLACEMENT	*	15
		MANDATORY PLACEMENT	*	1
		Total for WORTHAM ISD (081905)	7	25
		Total for 12	1,635	4,540
Grand Te	MANDATORY PLACEMENT         Total for WEST ISD (161916)         WHITNEY ISD (109911)       DISCRETIONARY EXPULSION         DISCRETIONARY PLACEMENT       MANDATORY EXPULSION         MANDATORY PLACEMENT       MANDATORY PLACEMENT         Total for WHITNEY ISD (109911)         WORTHAM ISD (081905)       DISCRETIONARY EXPULSION         DISCRETIONARY PLACEMENT       DISCRETIONARY PLACEMENT         MANDATORY PLACEMENT       MANDATORY PLACEMENT         Total for WORTHAM ISD (081905)		1,635	4,540

Region	District	Placement Type	SE#	NSE#
11	ALEDO ISD (184907)	DISCRETIONARY PLACEMENT	16	30
		MANDATORY EXPULSION	0	0
		MANDATORY PLACEMENT	5	23
		Total for ALEDO ISD (184907)	21	55
	ALVARADO ISD (126901)	DISCRETIONARY PLACEMENT	7	55
	, , , , , , , , , , , , , , , , , , ,	MANDATORY EXPULSION	*	5
		MANDATORY PLACEMENT	*	8
		Total for ALVARADO ISD (126901)	10	68
	ALVORD ISD (249901)	DISCRETIONARY EXPULSION	*	*
		DISCRETIONARY PLACEMENT	*	*
		MANDATORY EXPULSION	*	*
		MANDATORY PLACEMENT	*	6
		Total for ALVORD ISD (249901)	*	10
	ARGYLE ISD (061910)	DISCRETIONARY PLACEMENT	*	*
	(	MANDATORY PLACEMENT	*	*
	•	Total for ARGYLE ISD (061910)	*	10
	ARLINGTON ISD (220901)	DISCRETIONARY EXPULSION	7	43
		DISCRETIONARY PLACEMENT	458	1.344
		MANDATORY EXPULSION	*	35
		MANDATORY PLACEMENT	*	324
		Total for ARLINGTON ISD (220901)	570	1.746
	AUBREY ISD (061907)	DISCRETIONARY EXPULSION	*	1,740
	AUBRET ISD (001907)	DISCRETIONARY PLACEMENT	*	11
		MANDATORY PLACEMENT	*	*
		Total for AUBREY ISD (061907)	*	15
	AZLE ISD (220915)	DISCRETIONARY EXPULSION	*	13
	AZLE ISD (220915)	DISCRETIONARY PLACEMENT	60	136
		MANDATORY EXPULSION	*	130
		MANDATORY PLACEMENT	31	64
		Total for AZLE ISD (220915)	92	206
		DISCRETIONARY EXPULSION	92	200
	BIRDVILLE ISD (220902)		115	44.4
			115	414
		MANDATORY EXPULSION MANDATORY PLACEMENT	35	108
		Total for BIRDVILLE ISD (220902)	152	524
			-	-
	BOYD ISD (249902)	DISCRETIONARY PLACEMENT	13	18
		MANDATORY EXPULSION	0	
			0	
		Total for BOYD ISD (249902)	13	21
	BRIDGEPORT ISD (249903)	DISCRETIONARY EXPULSION	0	*
		DISCRETIONARY PLACEMENT	10	21
		MANDATORY EXPULSION	0	*
		MANDATORY PLACEMENT	0	*
		Total for BRIDGEPORT ISD (249903)	10	28
	BROCK ISD (184909)	DISCRETIONARY PLACEMENT	*	*
		MANDATORY PLACEMENT	*	*
		Total for BROCK ISD (184909)	*	*

Region	District	Placement Type	SE#	NSE#
11	BURLESON ISD (126902)	DISCRETIONARY EXPULSION	7	*
		DISCRETIONARY PLACEMENT	35	122
		MANDATORY EXPULSION	0	*
		MANDATORY PLACEMENT	5	37
		Total for BURLESON ISD (126902)	47	172
	CALLISBURG ISD (049905)	DISCRETIONARY EXPULSION	*	0
		DISCRETIONARY PLACEMENT	*	22
	•	Total for CALLISBURG ISD (049905)	8	22
	CARROLL ISD (220919)	DISCRETIONARY PLACEMENT	5	17
		MANDATORY EXPULSION	*	*
		MANDATORY PLACEMENT	*	*
		Total for CARROLL ISD (220919)	9	29
	CASTLEBERRY ISD (220917)	DISCRETIONARY PLACEMENT	12	48
		MANDATORY EXPULSION	0	*
		MANDATORY PLACEMENT	0	*
		Total for CASTLEBERRY ISD (220917)	12	51
	CHICO ISD (249904)	DISCRETIONARY PLACEMENT	*	9
		MANDATORY PLACEMENT	*	6
-		Total for CHICO ISD (249904)	*	15
	CLEBURNE ISD (126903)	DISCRETIONARY EXPULSION	*	7
-		DISCRETIONARY PLACEMENT	53	164
		MANDATORY EXPULSION	*	5
		MANDATORY PLACEMENT	18	51
		Total for CLEBURNE ISD (126903)	76	227
	CROWLEY ISD (220912)	DISCRETIONARY EXPULSION	*	*
		DISCRETIONARY PLACEMENT	76	216
		MANDATORY EXPULSION	*	*
		MANDATORY PLACEMENT	16	78
-		Total for CROWLEY ISD (220912)	95	299
	DECATUR ISD (249905)	DISCRETIONARY EXPULSION	0	*
	DECATOR ISD (249903)	DISCRETIONARY PLACEMENT	8	30
		MANDATORY EXPULSION	0	*
		MANDATORY PLACEMENT	0	7
		Total for DECATUR ISD (249905)	8	40
	DENTON ISD (061901)	DISCRETIONARY EXPULSION	*	+0
-	DENTON ISD (061901)	DISCRETIONARY PLACEMENT	54	242
		MANDATORY EXPULSION	34	
		MANDATORY PLACEMENT	20	71
		Total for DENTON ISD (061901)	20 76	316
			/0	310
	DUBLIN ISD (072902)	DISCRETIONARY PLACEMENT		
			-	
		Total for DUBLIN ISD (072902)	*	9
	EAGLE MT-SAGINAW ISD (220918)	DISCRETIONARY EXPULSION		7
		DISCRETIONARY PLACEMENT	43	154
ļ		MANDATORY EXPULSION	*	5
L		MANDATORY PLACEMENT	27	65
L		Total for EAGLE MT-SAGINAW ISD (220918)	74	231
	ERA ISD (049906)	MANDATORY PLACEMENT	0	*

Total for ERA ISD (049906) 0 \*

Region	District	Placement Type	SE#	NSE#
11	EVERMAN ISD (220904)	DISCRETIONARY PLACEMENT	30	*
		MANDATORY PLACEMENT	0	*
		Total for EVERMAN ISD (220904)	30	122
	FORT WORTH CAN ACADEMY (	2208 DISCRETIONARY EXPULSION	0	*
	,	MANDATORY EXPULSION	0	*
		Total for FORT WORTH CAN ACADEMY (220804)	0	12
	FORT WORTH ISD (220905)	DISCRETIONARY EXPULSION	*	*
		DISCRETIONARY PLACEMENT	634	2,326
		MANDATORY EXPULSION	*	67
		MANDATORY PLACEMENT	124	644
		Total for FORT WORTH ISD (220905)	774	3,047
	GAINESVILLE ISD (049901)	DISCRETIONARY EXPULSION	*	*
		DISCRETIONARY PLACEMENT	15	52
		MANDATORY EXPULSION	*	*
		MANDATORY PLACEMENT	*	*
	I	Total for GAINESVILLE ISD (049901)	17	59
	GARNER ISD (184911)	DISCRETIONARY EXPULSION	*	*
		DISCRETIONARY PLACEMENT	*	*
		MANDATORY PLACEMENT	*	*
	-	Total for GARNER ISD (184911)	*	*
	GLEN ROSE ISD (213901)	DISCRETIONARY EXPULSION	*	*
		DISCRETIONARY PLACEMENT	*	6
		Total for GLEN ROSE ISD (213901)	*	6
	GODLEY ISD (126911)	DISCRETIONARY EXPULSION	*	*
	GODEET ISD (120911)	DISCRETIONARY PLACEMENT	*	18
		MANDATORY EXPULSION	*	*
		MANDATORY PLACEMENT	*	7
		Total for GODLEY ISD (126911)	*	27
	GORDON ISD (182901)	MANDATORY PLACEMENT	*	*
	GORDON ISD (182901)	Total for GORDON ISD (182901)	*	*
			0	*
	GRAFORD ISD (182902)		0	
		Total for GRAFORD ISD (182902)	-	
	GRANBURY ISD (111901)	DISCRETIONARY PLACEMENT	10	45
		MANDATORY EXPULSION	0	8
			13	56
		Total for GRANBURY ISD (111901)	23	109
	GRANDVIEW ISD (126904)	DISCRETIONARY EXPULSION	*	*
		DISCRETIONARY PLACEMENT	*	16
		MANDATORY PLACEMENT	*	*
		Total for GRANDVIEW ISD (126904)		18
	GRAPEVINE-COLLEYVILLE ISD	(220 DISCRETIONARY EXPULSION		*
		DISCRETIONARY PLACEMENT	16	48
		MANDATORY EXPULSION		
			15	48
	I	Total for GRAPEVINE-COLLEYVILLE ISD (220906)	36	113
	HUCKABAY ISD (072908)	DISCRETIONARY PLACEMENT	0	*
		MANDATORY EXPULSION	0	*
1		MANDATORY PLACEMENT	0	5

Total for HUCKABAY ISD (072908) 0 7

Region	District	Placement Type	SE#	NSE#
11	HURST-EULESS-BEDFORD ISD (220		*	*
		DISCRETIONARY PLACEMENT	29	69
		MANDATORY EXPULSION	*	*
		MANDATORY PLACEMENT	35	118
		Total for HURST-EULESS-BEDFORD ISD (220916)	*         29         *         35         6)       70         *         21         *         5)       27         *         6)       6         *       *         6)       6         *       9         7)       72         *       19         *       19         *       *         5)       13         *       33         *       14         *       14	199
	JOSHUA ISD (126905)	DISCRETIONARY EXPULSION	*	*
		DISCRETIONARY PLACEMENT	21	77
		MANDATORY EXPULSION	*	*
		MANDATORY PLACEMENT	*	22
		Total for JOSHUA ISD (126905)	27	109
	KEENE ISD (126906)	DISCRETIONARY PLACEMENT	*	11
		MANDATORY PLACEMENT	*	6
		Total for KEENE ISD (126906)	6	17
	KELLER ISD (220907)	DISCRETIONARY EXPULSION	*	*
		DISCRETIONARY PLACEMENT	62	405
		MANDATORY EXPULSION	*	*
		MANDATORY PLACEMENT	9	65
	·	Total for KELLER ISD (220907)	72	475
	KENNEDALE ISD (220914)	DISCRETIONARY EXPULSION	*	*
		DISCRETIONARY PLACEMENT	19	52
		MANDATORY PLACEMENT	*	*
		Total for KENNEDALE ISD (220914)	23	65
	KRUM ISD (061905)	DISCRETIONARY EXPULSION	*	*
		DISCRETIONARY PLACEMENT	12	18
		MANDATORY EXPULSION	*	*
		MANDATORY PLACEMENT	*	*
		Total for KRUM ISD (061905)	13	21
	LAKE DALLAS ISD (061912)	DISCRETIONARY EXPULSION	*	*
		DISCRETIONARY PLACEMENT	* 29 * 35 70 * 21 * 21 * * 27 * * 6 * 6 * 6 * 6 * 6 * 10 * 12 * 12 * 13 * 13 * 33 * 34 * 14 * * * * * * * * * * * * * * * * *	71
		MANDATORY PLACEMENT		*
	1	Total for LAKE DALLAS ISD (061912)		82
	LAKE WORTH ISD (220910)	DISCRETIONARY EXPULSION	*	*
		DISCRETIONARY PLACEMENT	14	42
		MANDATORY EXPULSION	*	*
		MANDATORY PLACEMENT	*	10
		Total for LAKE WORTH ISD (220910)	17	53
	LEWISVILLE ISD (061902)	DISCRETIONARY EXPULSION		138
		DISCRETIONARY PLACEMENT		623
		MANDATORY EXPULSION	*	14
		MANDATORY PLACEMENT	*	13
		Total for LEWISVILLE ISD (061902)	336	788
	LINGLEVILLE ISD (072909)	DISCRETIONARY PLACEMENT		*
		MANDATORY EXPULSION	-	*
	1	Total for LINGLEVILLE ISD (072909)	-	*
	LIPAN ISD (111902)	DISCRETIONARY PLACEMENT	*	0
	LIF AN 13D (111902)		* 12 * 13 * 33 * 34 * 34 * 14 * * 14 * * 14 * * 14 * * 336 0 0 0 0 * * * * * * * * * * * * * * *	0
		Total for LIPAN ISD (111902) DISCRETIONARY EXPULSION	*	U *
	LITTLE ELM ISD (061914)		10	101
L		DISCRETIONARY PLACEMENT	18	101

MANDATORY PLACEMENT \* \* Total for LITTLE ELM ISD (061914) 23 149

Region	District	Placement Type	SE#	NSE#
11	MANSFIELD ISD (220908)	DISCRETIONARY EXPULSION	*	*
		DISCRETIONARY PLACEMENT	91	375
		MANDATORY EXPULSION	*	*
		MANDATORY PLACEMENT	24	144
		Total for MANSFIELD ISD (220908)	117	527
	MILLSAP ISD (184904)	DISCRETIONARY PLACEMENT	*	*
		Total for MILLSAP ISD (184904)	*	*
	MINERAL WELLS ISD (182903)	DISCRETIONARY EXPULSION	*	*
		DISCRETIONARY PLACEMENT	33	111
		MANDATORY EXPULSION	*	*
		MANDATORY PLACEMENT	*	8
		Total for MINERAL WELLS ISD (182903)	39	127
	MUENSTER ISD (049902)	DISCRETIONARY PLACEMENT	0	*
	MOENOTER IOD (043302)	Total for MUENSTER ISD (049902)	0	*
	NORTHWEST ISD (061911)	DISCRETIONARY EXPULSION	*	*
		DISCRETIONARY PLACEMENT	21	78
		MANDATORY EXPULSION	*	*
		MANDATORY PLACEMENT	15	77
		Total for NORTHWEST ISD (061911)	38	158
	PALO PINTO ISD (182906)	MANDATORY PLACEMENT	0	130
	FALO FINTO ISD (182900)	Total for PALO PINTO ISD (182906)	0	*
		DISCRETIONARY PLACEMENT	8	*
	PARADISE ISD (249906)	MANDATORY PLACEMENT	0	*
			8	
		Total for PARADISE ISD (249906)	<b>8</b> 0	13
	PEASTER ISD (184908)	DISCRETIONARY EXPULSION DISCRETIONARY PLACEMENT	0	*
			0	
		Total for PEASTER ISD (184908)	-	6
	PILOT POINT ISD (061903)	DISCRETIONARY EXPULSION	0	
		DISCRETIONARY PLACEMENT	8	10
		Total for PILOT POINT ISD (061903)	8	11
	PONDER ISD (061906)	DISCRETIONARY EXPULSION	*	*
		DISCRETIONARY PLACEMENT	*	8
		MANDATORY PLACEMENT	*	*
		Total for PONDER ISD (061906)	*	12
	POOLVILLE ISD (184901)	DISCRETIONARY PLACEMENT	*	5
		MANDATORY EXPULSION	*	*
		MANDATORY PLACEMENT	*	*
		Total for POOLVILLE ISD (184901)	6	7
	RIO VISTA ISD (126907)	DISCRETIONARY EXPULSION	0	*
		DISCRETIONARY PLACEMENT	0	*
		MANDATORY PLACEMENT	0	*
		Total for RIO VISTA ISD (126907)	0	7
	SANGER ISD (061908)	DISCRETIONARY EXPULSION	*	*
		DISCRETIONARY PLACEMENT	15	18
		MANDATORY PLACEMENT	*	*
	-	Total for SANGER ISD (061908)	20	33
	SANTO ISD (182904)	DISCRETIONARY PLACEMENT	*	*
		MANDATORY PLACEMENT	*	*

Total for SANTO ISD (182904) \* 7

Region	District	Placement Type	SE#	NSE#
11	SIVELLS BEND ISD (049909)	MANDATORY PLACEMENT	*	0
		Total for SIVELLS BEND ISD (049909)	*	0
	SLIDELL ISD (249908)	DISCRETIONARY PLACEMENT	0	*
		Total for SLIDELL ISD (249908)	0	*
	SPRINGTOWN ISD (184902)	DISCRETIONARY PLACEMENT	*	78
		MANDATORY PLACEMENT	*	*
		Total for SPRINGTOWN ISD (184902)	25	86
	STEPHENVILLE (072903)	DISCRETIONARY EXPULSION	*	*
		DISCRETIONARY PLACEMENT	14	34
		MANDATORY PLACEMENT	*	*
		Total for STEPHENVILLE (072903)	17	47
	STRAWN ISD (182905)	MANDATORY PLACEMENT	0	*
		Total for STRAWN ISD (182905)	0	*
	TOLAR ISD (111903)	DISCRETIONARY EXPULSION	0	*
		Total for TOLAR ISD (111903)	0	*
	VALLEY VIEW ISD (049903)	DISCRETIONARY PLACEMENT	*	7
		Total for VALLEY VIEW ISD (049903)	*	7
	VENUS ISD (126908)	DISCRETIONARY EXPULSION	0	*
		DISCRETIONARY PLACEMENT	18	55
		MANDATORY EXPULSION	0	*
		MANDATORY PLACEMENT	0	6
		Total for VENUS ISD (126908)	18	66
	WEATHERFORD ISD (184903)	DISCRETIONARY PLACEMENT	32	67
		MANDATORY PLACEMENT	11	49
		Total for WEATHERFORD ISD (184903)	43	116
	WHITE SETTLEMENT ISD (220920)	DISCRETIONARY EXPULSION	*	*
		DISCRETIONARY PLACEMENT	21	63
		MANDATORY PLACEMENT	*	*
		Total for WHITE SETTLEMENT ISD (220920)	29	104
		Total for 11	3,182	10,927
Grand To	tal		3,182	10,927

Region	District	Placement Type	SE#	NSE#
10	A+ ACADEMY (057829)	DISCRETIONARY EXPULSION	*	35
		Total for A+ ACADEMY (057829)	*	35
	ALLEN ISD (043901)	DISCRETIONARY EXPULSION	*	6
		DISCRETIONARY PLACEMENT	22	50
		MANDATORY EXPULSION	*	5
		MANDATORY PLACEMENT	21	72
		Total for ALLEN ISD (043901)	44	133
	ANNA ISD (043902)	DISCRETIONARY EXPULSION	*	*
		DISCRETIONARY PLACEMENT	*	6
		MANDATORY EXPULSION	*	*
		MANDATORY PLACEMENT	*	*
		Total for ANNA ISD (043902)	*	11
	AVALON ISD (070901)	DISCRETIONARY PLACEMENT	*	*
		Total for AVALON ISD (070901)	*	*
	BELLS ISD (091901)	DISCRETIONARY PLACEMENT	0	*
		Total for BELLS ISD (091901)	0	*
	BLAND ISD (116915)	DISCRETIONARY PLACEMENT	*	*
		MANDATORY PLACEMENT	*	*
		Total for BLAND ISD (116915)	*	6
	BLUE RIDGE ISD (043917)	DISCRETIONARY PLACEMENT	* 21 44 * * * * * * * *	6
		MANDATORY EXPULSION	*	*
		MANDATORY PLACEMENT	*	*
		Total for BLUE RIDGE ISD (043917)	6	10
	BOLES ISD (116916)	DISCRETIONARY PLACEMENT		6
		Total for BOLES ISD (116916)	-	6
	BONHAM ISD (074903)	DISCRETIONARY EXPULSION	*	*
		DISCRETIONARY PLACEMENT	*	32
		MANDATORY PLACEMENT	*	*
		Total for BONHAM ISD (074903)	12	41
	CADDO MILLS ISD (116901)	DISCRETIONARY PLACEMENT		48
	0,1220102 (110001)	Total for CADDO MILLS ISD (116901)		48
	CANTON ISD (234902)	DISCRETIONARY PLACEMENT	*	*
		MANDATORY PLACEMENT	*	*
		Total for CANTON ISD (234902)	*	10
	CARROLLTON-FARMERS BRANCH ISD (057		*	35
		DISCRETIONARY PLACEMENT	121	469
		MANDATORY EXPULSION	*	16
		MANDATORY PLACEMENT	21	128
		Total for CARROLLTON-FARMERS BRANCH ISD (057903)		648
	CEDAR HILL ISD (057904)	DISCRETIONARY EXPULSION	0 * * * * * * * * * * * * *	*
		DISCRETIONARY PLACEMENT	47	233
		MANDATORY EXPULSION	*	
		MANDATORY PLACEMENT	7	53
	•	Total for CEDAR HILL ISD (057904)	58	323
	CELESTE ISD (116902)	DISCRETIONARY PLACEMENT	*	5_0
		MANDATORY PLACEMENT	*	*
		Total for CELESTE ISD (116902)	8	g

Region	District	Placement Type	SE#	NSE;
10	CELINA ISD (043903)	DISCRETIONARY EXPULSION	*	
		MANDATORY PLACEMENT	*	
		Total for CELINA ISD (043903)	*	
	COLLINSVILLE ISD (091902)	DISCRETIONARY PLACEMENT	*	1
		MANDATORY PLACEMENT	*	(
		Total for COLLINSVILLE ISD (091902)	*	1
	COMMERCE ISD (116903)	DISCRETIONARY EXPULSION	*	(
		DISCRETIONARY PLACEMENT	*	3
		MANDATORY PLACEMENT	12	1
		Total for COMMERCE ISD (116903)	26	5
	COMMUNITY ISD (043918)	DISCRETIONARY EXPULSION	*	
		DISCRETIONARY PLACEMENT	*	
		Total for COMMUNITY ISD (043918)	9	1
	COPPELL ISD (057922)	DISCRETIONARY EXPULSION	*	
		DISCRETIONARY PLACEMENT	11	4
		MANDATORY EXPULSION	*	
		MANDATORY PLACEMENT	*	2
		Total for COPPELL ISD (057922)	16	7
	CRANDALL ISD (129901)	DISCRETIONARY PLACEMENT	*	1
		MANDATORY PLACEMENT	*	
		Total for CRANDALL ISD (129901)	8	2
	DALLAS CAN ACADEMY CHARTER (057804		0	
		Total for DALLAS CAN ACADEMY CHARTER (057804)	0	
	DALLAS ISD (057905)	DISCRETIONARY EXPULSION	5	13
		DISCRETIONARY PLACEMENT	324	1,34
		MANDATORY EXPULSION	23	29
		MANDATORY PLACEMENT	239	1,17
		Total for DALLAS ISD (057905)	591	2,94
	DENISON ISD (091903)	DISCRETIONARY EXPULSION	*	
		DISCRETIONARY PLACEMENT	27	4
		MANDATORY PLACEMENT	*	1
	-	Total for DENISON ISD (091903)	40	6
	DESOTO ISD (057906)	DISCRETIONARY EXPULSION	*	1
		DISCRETIONARY PLACEMENT	61	17
		MANDATORY EXPULSION	*	
		MANDATORY PLACEMENT	15	5
	-	Total for DESOTO ISD (057906)	83	24
	DUNCANVILLE ISD (057907)	DISCRETIONARY EXPULSION	*	2
		DISCRETIONARY PLACEMENT	152	66
		MANDATORY EXPULSION	*	1
		MANDATORY PLACEMENT	24	12
		Total for DUNCANVILLE ISD (057907)	189	82
	EAGLE ADVANTAGE SCHOOLS (057806)	DISCRETIONARY EXPULSION	0	
		Total for EAGLE ADVANTAGE SCHOOLS (057806)	0	
	ECTOR ISD (074905)	DISCRETIONARY PLACEMENT	0	
		Total for ECTOR ISD (074905)	0	

Region	District	Placement Type	SE#	NSE#
10	ENNIS ISD (070903)	DISCRETIONARY EXPULSION	*	*
		DISCRETIONARY PLACEMENT	101	223
		MANDATORY EXPULSION	*	,
		MANDATORY PLACEMENT	7	14
		Total for ENNIS ISD (070903)	113	245
	FARMERSVILLE ISD (043904)	DISCRETIONARY EXPULSION	*	*
		DISCRETIONARY PLACEMENT	11	32
		MANDATORY PLACEMENT	*	*
		Total for FARMERSVILLE ISD (043904)	12	41
	FERRIS ISD (070905)	DISCRETIONARY EXPULSION	*	*
		DISCRETIONARY PLACEMENT	44	85
		MANDATORY PLACEMENT	*	*
		Total for FERRIS ISD (070905)	46	89
	FORNEY ISD (129902)	DISCRETIONARY EXPULSION	*	*
		DISCRETIONARY PLACEMENT	*	53
		MANDATORY PLACEMENT	9	*
		Total for FORNEY ISD (129902)	14	80
	FRISCO ISD (043905)	DISCRETIONARY EXPULSION	*	*
		DISCRETIONARY PLACEMENT	39	140
		MANDATORY EXPULSION	*	*
		MANDATORY PLACEMENT	*	37
	•	Total for FRISCO ISD (043905)	45	194
	GARLAND ISD (057909)	DISCRETIONARY EXPULSION	*	28
		DISCRETIONARY PLACEMENT	73	366
		MANDATORY EXPULSION	*	23
		MANDATORY PLACEMENT	74	347
	•	Total for GARLAND ISD (057909)	154	764
	GRAND PRAIRIE ISD (057910)	DISCRETIONARY EXPULSION	*	48
		DISCRETIONARY PLACEMENT	253	1,065
		MANDATORY EXPULSION	*	7
		MANDATORY PLACEMENT	66	220
		Total for GRAND PRAIRIE ISD (057910)	330	1.340
	GREENVILLE ISD (116905)	DISCRETIONARY PLACEMENT	45	182
		MANDATORY PLACEMENT	8	15
		Total for GREENVILLE ISD (116905)	53	197
	GUNTER ISD (091917)	DISCRETIONARY EXPULSION	0	*
		DISCRETIONARY PLACEMENT	7	*
		MANDATORY PLACEMENT	10	6
		Total for GUNTER ISD (091917)	17	10
	HIGHLAND PARK ISD (057911)	DISCRETIONARY EXPULSION	*	*
		DISCRETIONARY PLACEMENT	5	*
		MANDATORY PLACEMENT	*	22
		Total for HIGHLAND PARK ISD (057911)	11	43
	HONEY GROVE ISD (074907)	DISCRETIONARY EXPULSION	0	*
		DISCRETIONARY PLACEMENT	0	*
		MANDATORY PLACEMENT	0	
		Total for HONEY GROVE ISD (074907)	Ő	6
	HOWE ISD (091905)	DISCRETIONARY PLACEMENT	*	,
		MANDATORY PLACEMENT	*	
	1	Total for HOWE ISD (091905)	*	22

NSE	SE#	District Placement Type	egion
	0	INSPIRED VISION ACADEMY (057830) DISCRETIONARY EXPULSION	)
	0	Total for INSPIRED VISION ACADEMY (057830)	
35	*	IRVING ISD (057912) DISCRETIONARY EXPULSION	
901	151	DISCRETIONARY PLACEMENT	
1(	*	MANDATORY EXPULSION	
132	18	MANDATORY PLACEMENT	
1,078	173	Total for IRVING ISD (057912)	
11	*	ITALY ISD (070907) DISCRETIONARY PLACEMENT	
11	*	Total for ITALY ISD (070907)	
	*	KAUFMAN ISD (129903) DISCRETIONARY EXPULSION	
69	23	DISCRETIONARY PLACEMENT	
	*	MANDATORY EXPULSION	
8	*	MANDATORY PLACEMENT	
84	30	Total for KAUFMAN ISD (129903)	
	*	KEMP ISD (129904) DISCRETIONARY EXPULSION	
23	6	DISCRETIONARY PLACEMENT	
	*	MANDATORY EXPULSION	
7	*	MANDATORY PLACEMENT	
34	10	Total for KEMP ISD (129904)	
	*	LANCASTER ISD (057913) DISCRETIONARY EXPULSION	
34	*	DISCRETIONARY PLACEMENT	
	*	MANDATORY PLACEMENT	
44	*	Total for LANCASTER ISD (057913)	
	*	LONE OAK ISD (116906) DISCRETIONARY PLACEMENT	
	*	Total for LONE OAK ISD (116906)	
	*	LOVEJOY ISD (043919) DISCRETIONARY PLACEMENT	
	*	MANDATORY PLACEMENT	
:	*	Total for LOVEJOY ISD (043919)	
	*	MABANK ISD (129905) DISCRETIONARY EXPULSION	
50	31		
	*	MANDATORY PLACEMENT	
62	35	Total for MABANK ISD (129905)	
	*	MAYPEARL ISD (070915) DISCRETIONARY PLACEMENT	
	*	Total for MAYPEARL ISD (070915)	
1	*	MCKINNEY ISD (043907) DISCRETIONARY EXPULSION	
104	32	DISCRETIONARY PLACEMENT	
1:	*	MANDATORY EXPULSION	
74	16	MANDATORY PLACEMENT	
202	55	Total for MCKINNEY ISD (043907)	
	*	MELISSA ISD (043908) DISCRETIONARY EXPULSION	
	*	DISCRETIONARY PLACEMENT	
7	*	MANDATORY PLACEMENT	
1:	*	Total for MELISSA ISD (043908)	
14	*	MESQUITE ISD (057914) DISCRETIONARY EXPULSION	
1,568	747	DISCRETIONARY PLACEMENT	
1,500	10	MANDATORY EXPULSION	
4: 284	93	MANDATORY EXPOSSION MANDATORY PLACEMENT	
1,91	93 854	Total for MESQUITE ISD (057914)	

Region	District	Placement Type	SE#	NSE#
10	MIDLOTHIAN ISD (070908)	DISCRETIONARY EXPULSION	*	
		DISCRETIONARY PLACEMENT	45	124
		MANDATORY EXPULSION	*	*
		MANDATORY PLACEMENT	14	29
		Total for MIDLOTHIAN ISD (070908)	60	155
	MILFORD ISD (070909)	DISCRETIONARY PLACEMENT	*	*
		Total for MILFORD ISD (070909)	*	*
	PALMER ISD (070910)	DISCRETIONARY PLACEMENT	18	*
		MANDATORY PLACEMENT	6	*
		Total for PALMER ISD (070910)	24	24
	PHOENIX CHARTER SCHOOL (116801)	DISCRETIONARY EXPULSION	0	*
		MANDATORY EXPULSION	0	*
		Total for PHOENIX CHARTER SCHOOL (116801)	Ű	*
	PLANO ISD (043910)	DISCRETIONARY EXPULSION	*	11
	1 EANO 10D (043310)	DISCRETIONARY PLACEMENT	89	270
		MANDATORY EXPULSION	*	210
		MANDATORY PLACEMENT	34	109
		Total for PLANO ISD (043910)	135	411
	POTTSBORO ISD (091913)	DISCRETIONARY PLACEMENT	135	34
	POTTSBORO ISD (091913)		13	
		MANDATORY EXPULSION MANDATORY PLACEMENT	*	
			14	42
		Total for POTTSBORO ISD (091913)	14	42
	PRINCETON ISD (043911)	DISCRETIONARY EXPULSION		
		DISCRETIONARY PLACEMENT		22
		MANDATORY PLACEMENT	12	
		Total for PRINCETON ISD (043911)	18	40
	PROSPER ISD (043912)	DISCRETIONARY EXPULSION	*	
		DISCRETIONARY PLACEMENT	*	6
		MANDATORY PLACEMENT	*	*
		Total for PROSPER ISD (043912)	*	11
	QUINLAN ISD (116908)	DISCRETIONARY PLACEMENT	17	46
		MANDATORY PLACEMENT	10	46
		Total for QUINLAN ISD (116908)	27	92
	RED OAK ISD (070911)	DISCRETIONARY PLACEMENT	86	151
		MANDATORY PLACEMENT	5	28
		Total for RED OAK ISD (070911)	91	179
	RICHARDSON ISD (057916)	DISCRETIONARY EXPULSION	*	7
		DISCRETIONARY PLACEMENT	121	289
		MANDATORY EXPULSION	*	7
		MANDATORY PLACEMENT	21	75
		Total for RICHARDSON ISD (057916)	146	378
	ROCKWALL ISD (199901)	DISCRETIONARY PLACEMENT	30	75
		MANDATORY EXPULSION	*	*
		MANDATORY PLACEMENT	*	
		Total for ROCKWALL ISD (199901)	48	147
	ROYSE CITY ISD (199902)	DISCRETIONARY EXPULSION	*	
		DISCRETIONARY PLACEMENT	22	54
		MANDATORY PLACEMENT	*	1
		Total for ROYSE CITY ISD (199902)	27	7

Region	District	Placement Type	SE#	NSE#
10	S AND S CISD (091914)	DISCRETIONARY PLACEMENT	*	
		MANDATORY PLACEMENT	*	
		Total for S AND S CISD (091914)	7	7
	SCURRY-ROSSER ISD (129910)	DISCRETIONARY PLACEMENT	*	10
		MANDATORY PLACEMENT	*	(
		Total for SCURRY-ROSSER ISD (129910)	6	10
	SHERMAN ISD (091906)	DISCRETIONARY PLACEMENT         *           MANDATORY PLACEMENT         *           Total for S AND S CISD (091914)         7           9910)         DISCRETIONARY PLACEMENT         *           MANDATORY PLACEMENT         *           MANDATORY PLACEMENT         *           MANDATORY PLACEMENT         *           DISCRETIONARY PLACEMENT         *           MANDATORY EXPULSION         8           MANDATORY PLACEMENT         15           Total for SHERMAN ISD (091906)         76           DISCRETIONARY PLACEMENT         81           MANDATORY PLACEMENT         81           MANDATORY PLACEMENT         81           MANDATORY PLACEMENT         81           MANDATORY PLACEMENT         10           DISCRETIONARY PLACEMENT         10           MANDATORY PLACEMENT         *           MANDATORY PLACEMENT         * <td< td=""><td>104</td></td<>	104	
		MANDATORY EXPULSION	8	ç
		MANDATORY PLACEMENT	15	16
		Total for SHERMAN ISD (091906)	76	129
	TERRELL ISD (129906)	DISCRETIONARY EXPULSION	*	*
		DISCRETIONARY PLACEMENT	81	167
		MANDATORY EXPULSION	*	*
		MANDATORY PLACEMENT	10	19
		Total for TERRELL ISD (129906)	94	193
	TOM BEAN ISD (091918)	DISCRETIONARY EXPULSION	*	*
		DISCRETIONARY PLACEMENT	*	*
		MANDATORY PLACEMENT	*	*
		Total for TOM BEAN ISD (091918)	*	*
	TRENTON ISD (074912)	MANDATORY PLACEMENT	*	*
		Total for TRENTON ISD (074912)	*	*
	VAN ALSTYNE ISD (091908)	DISCRETIONARY PLACEMENT	*	*
			*	*
			*	*
	WAXAHACHIE ISD (070912)		*	39
			93	187
			*	*
			9	*
				248
	WHITESBORO ISD (091909)			*
				*
				51
	WHITEWRIGHT ISD (091910)		*	
			5	*
			*	*
			7	5
	WILLS POINT ISD (234907)		*	5
			*	15
			10	20
	WINEREE ACADEMY CHARTER SCHO		-	
			-	215
	WOLFE CITY ISD (116909)		*	
			*	*
			*	*
	WYLIE ISD (043914)		*	
		DISCRETIONARY PLACEMENT	19	40
		MANDATORY EXPULSION	*	+0
		MANDATORY PLACEMENT	13	46
	L	Total for WYLIE ISD (043914)	32	93
		Total for 10	4,223	14,571
Grand 1	Fotal		4,223	14,571
Grand			4,223	14,371

Region	District	Placement Type	SE#	NSE#
9	ARCHER CITY ISD (005901)	DISCRETIONARY EXPULSION	*	*
		DISCRETIONARY PLACEMENT	*	13
		MANDATORY PLACEMENT	*	*
	-	Total for ARCHER CITY ISD (005901)	*	17
	BELLEVUE ISD (039904)	DISCRETIONARY PLACEMENT	*	*
		MANDATORY PLACEMENT	*	*
	1	Total for BELLEVUE ISD (039904)	*	*
	BOWIE ISD (169901)	DISCRETIONARY PLACEMENT	*	51
		MANDATORY PLACEMENT	*	6
		Total for BOWIE ISD (169901)		57
	BURKBURNETT ISD (243901)	DISCRETIONARY PLACEMENT	14	49
		MANDATORY EXPULSION	*	*
		MANDATORY PLACEMENT	*	*
	1	Total for BURKBURNETT ISD (243901)	15	60
	CHILLICOTHE ISD (099902)	DISCRETIONARY PLACEMENT	*	5
	-	Total for CHILLICOTHE ISD (099902)	*	5
	CITY VIEW ISD (243906)	DISCRETIONARY EXPULSION	-	*
		DISCRETIONARY PLACEMENT	-	28
		MANDATORY PLACEMENT	v	*
		Total for CITY VIEW ISD (243906)	7	33
	CROWELL ISD (078901)	DISCRETIONARY PLACEMENT	*	*
		Total for CROWELL ISD (078901)	*	*
	ELECTRA ISD (243902)	DISCRETIONARY PLACEMENT	*	6
		Total for ELECTRA ISD (243902)	*	6
	FORESTBURG ISD (169910)	DISCRETIONARY PLACEMENT	0	*
		Total for FORESTBURG ISD (169910)	0	*
	GOLD BURG ISD (169906)	DISCRETIONARY PLACEMENT	0	
		Total for GOLD BURG ISD (169906)	0	*
	GRAHAM ISD (252901)	DISCRETIONARY PLACEMENT	9	*
		MANDATORY PLACEMENT	0	*
		Total for GRAHAM ISD (252901)	9	61
	HARROLD ISD (244901)	DISCRETIONARY PLACEMENT	0	*
		MANDATORY PLACEMENT	0	*
		Total for HARROLD ISD (244901)	0	*
	HENRIETTA ISD (039902)	DISCRETIONARY PLACEMENT	7	23
		MANDATORY PLACEMENT	6	16
		Total for HENRIETTA ISD (039902)	13	39
	HOLLIDAY ISD (005902)	DISCRETIONARY PLACEMENT	8	*
		MANDATORY PLACEMENT	* * * * * * * * * * * * * * * * * * *	*
		Total for HOLLIDAY ISD (005902)	8	*
	IOWA PARK CISD (243903)	DISCRETIONARY PLACEMENT	*	20
		MANDATORY PLACEMENT	*	15
		Total for IOWA PARK CISD (243903)	7	35
	JACKSBORO ISD (119902)	DISCRETIONARY PLACEMENT	*	*
		MANDATORY PLACEMENT	*	*

Total for JACKSBORO ISD (119902) 15 32

egion	District	Placement Type	SE#	NSE
	KNOX CITY-O'BRIEN CISD (138902)	DISCRETIONARY PLACEMENT	*	
		MANDATORY PLACEMENT	*	
		Total for KNOX CITY-O'BRIEN CISD (138902)	*	
	MUNDAY CISD (138903)	DISCRETIONARY EXPULSION	0	
		DISCRETIONARY PLACEMENT	13	6
		MANDATORY EXPULSION	-	
		MANDATORY PLACEMENT	-	
		Total for MUNDAY CISD (138903)	13	6
	NEWCASTLE ISD (252902)	DISCRETIONARY PLACEMENT	*	
			*	
		Total for NEWCASTLE ISD (252902)	*	
	NOCONA ISD (169902)	DISCRETIONARY PLACEMENT	*	
		MANDATORY PLACEMENT	*	
		Total for NOCONA ISD (169902)	*	
	OLNEY ISD (252903)	DISCRETIONARY PLACEMENT	*	
		MANDATORY PLACEMENT	*	
		Total for OLNEY ISD (252903)	-	
	PERRIN-WHITT CISD (119903)	DISCRETIONARY PLACEMENT	-	
		Total for PERRIN-WHITT CISD (119903)	0	
	PETROLIA ISD (039903)	DISCRETIONARY PLACEMENT	*	
		MANDATORY EXPULSION	*	
	1	Total for PETROLIA ISD (039903)	*	
	QUANAH ISD (099903)	DISCRETIONARY EXPULSION	-	
		DISCRETIONARY PLACEMENT	-	
		MANDATORY EXPULSION	-	
		Total for QUANAH ISD (099903)	0	
	SAINT JO ISD (169911)	DISCRETIONARY PLACEMENT	*	
			*	
		Total for SAINT JO ISD (169911)	*	
	SEYMOUR ISD (012901)	DISCRETIONARY PLACEMENT	*	
			*	
		Total for SEYMOUR ISD (012901)	*	
	VERNON ISD (244903)	DISCRETIONARY EXPULSION	*	
		DISCRETIONARY PLACEMENT	13	3
		MANDATORY PLACEMENT	*	
		Total for VERNON ISD (244903)	* * * 0	4
	WICHITA FALLS ISD (243905)	DISCRETIONARY EXPULSION	*	
		DISCRETIONARY PLACEMENT	231	50
				(
		Total for WICHITA FALLS ISD (243905)		57
	WOODSON ISD (224902)		-	
		Total for WOODSON ISD (224902)	-	4.0
		Total for 09		1,07
nd To	otal		392	1,07

Region	District	Placement Type	SE#	NSE#
8	ATLANTA ISD (034901)	DISCRETIONARY PLACEMENT	*	*
		MANDATORY PLACEMENT	*	*
		Total for ATLANTA ISD (034901)	25	56
	AVERY ISD (194902)	DISCRETIONARY PLACEMENT	*	*
		MANDATORY PLACEMENT	*	*
		Total for AVERY ISD (194902)	*	7
	BLOOMBURG ISD (034909)	DISCRETIONARY PLACEMENT	8	9
		Total for BLOOMBURG ISD (034909)	8	9
	CHAPEL HILL ISD (225906)	DISCRETIONARY PLACEMENT	*	18
		MANDATORY EXPULSION	*	*
		MANDATORY PLACEMENT	*	*
		Total for CHAPEL HILL ISD (225906)	*	20
	CHISUM ISD (139905)	DISCRETIONARY PLACEMENT	*	*
		MANDATORY PLACEMENT	*	*
		Total for CHISUM ISD (139905)	*	6
	CLARKSVILLE ISD (194904)	DISCRETIONARY EXPULSION	*	*
		DISCRETIONARY PLACEMENT	17	22
		MANDATORY PLACEMENT	*	*
		Total for CLARKSVILLE ISD (194904)	18	26
	COMO-PICKTON CISD (112908)	DISCRETIONARY PLACEMENT	0	*
		MANDATORY PLACEMENT	0	*
		Total for COMO-PICKTON CISD (112908)	0	*
	COOPER ISD (060902)	DISCRETIONARY PLACEMENT	7	14
		Total for COOPER ISD (060902)	7	14
	DAINGERFIELD-LONE STAR ISD (172902)	DISCRETIONARY EXPULSION	*	*
		DISCRETIONARY PLACEMENT	*	35
		MANDATORY EXPULSION	*	*
		MANDATORY PLACEMENT	*	*
		Total for DAINGERFIELD-LONE STAR ISD (172902)	*	39
	DEKALB ISD (019901)	DISCRETIONARY PLACEMENT	5	*
		MANDATORY PLACEMENT	*	*
		Total for DEKALB ISD (019901)	5	20
	DETROIT ISD (194905)	DISCRETIONARY EXPULSION	*	*
		DISCRETIONARY PLACEMENT	*	10
		MANDATORY PLACEMENT	*	*
		Total for DETROIT ISD (194905)	*	16
	FANNINDEL ISD (060914)	DISCRETIONARY PLACEMENT	*	*
		Total for FANNINDEL ISD (060914)	*	*
	HARTS BLUFF ISD (225907)	DISCRETIONARY PLACEMENT	0	*
		MANDATORY PLACEMENT	0	*
		Total for HARTS BLUFF ISD (225907)	0	*
	HOOKS ISD (019902)	DISCRETIONARY PLACEMENT	*	*
		MANDATORY PLACEMENT	*	*
		Total for HOOKS ISD (019902)	*	9
	HUGHES SPRINGS ISD (034903)	DISCRETIONARY PLACEMENT	*	10

Total for HUGHES SPRINGS ISD (034903) \* 10

Region	District	Placement Type	SE#	NSE#
8	JEFFERSON ISD (155901)	DISCRETIONARY PLACEMENT	*	92
		MANDATORY PLACEMENT	*	16
		Total for JEFFERSON ISD (155901)	35	108
	LIBERTY-EYLAU ISD (019908)	DISCRETIONARY EXPULSION	0	5
		DISCRETIONARY PLACEMENT	42	83
		Total for LIBERTY-EYLAU ISD (019908)	42	88
	LINDEN-KILDARE CISD (034905)	DISCRETIONARY PLACEMENT	*	*
		MANDATORY PLACEMENT	*	*
		Total for LINDEN-KILDARE CISD (034905)	5	9
	MALTA ISD (019910)	DISCRETIONARY PLACEMENT	*	*
		Total for MALTA ISD (019910)	*	*
	MAUD ISD (019903)	DISCRETIONARY PLACEMENT	0	*
		MANDATORY PLACEMENT	0	*
		Total for MAUD ISD (019903)	0	*
	MCLEOD ISD (034906)	DISCRETIONARY PLACEMENT	*	*
		MANDATORY PLACEMENT	*	*
		Total for MCLEOD ISD (034906)	6	*
	MILLER GROVE ISD (112907)	DISCRETIONARY PLACEMENT	0	*
		MANDATORY PLACEMENT	0	*
		Total for MILLER GROVE ISD (112907)	0	6
	MOUNT PLEASANT ISD (225902)	DISCRETIONARY EXPULSION	5	14
		DISCRETIONARY PLACEMENT	13	48
		MANDATORY PLACEMENT	5	30
		Total for MOUNT PLEASANT ISD (225902)	23	92
	MOUNT VERNON ISD (080901)	DISCRETIONARY PLACEMENT	*	12
		MANDATORY PLACEMENT	*	8
		Total for MOUNT VERNON ISD (080901)	7	20
	NEW BOSTON ISD (019905)	DISCRETIONARY EXPULSION	*	*
		DISCRETIONARY PLACEMENT	16	28
		MANDATORY EXPULSION	*	*
		MANDATORY PLACEMENT	*	*
		Total for NEW BOSTON ISD (019905)	19	35
	NORTH LAMAR ISD (139911)	DISCRETIONARY EXPULSION	*	
		DISCRETIONARY PLACEMENT	15	30
		MANDATORY EXPULSION	*	*
		MANDATORY PLACEMENT	*	8
	Total for NORTH LAMAR ISD (139911)		18	44
	PARIS ISD (139909)	DISCRETIONARY EXPULSION	*	*
		DISCRETIONARY PLACEMENT	49	155
		MANDATORY EXPULSION	*	*
		MANDATORY PLACEMENT	5	21
		Total for PARIS ISD (139909)	59	191
	PEWITT CISD (172905)	DISCRETIONARY PLACEMENT	*	13
		MANDATORY PLACEMENT	*	5
		Total for PEWITT CISD (172905)	*	18

Region	District	Placement Type	SE#	NSE#
8	PITTSBURG ISD (032902)	DISCRETIONARY EXPULSION	*	*
		DISCRETIONARY PLACEMENT	28	68
		MANDATORY EXPULSION	*	*
		MANDATORY PLACEMENT	*	8
		Total for PITTSBURG ISD (032902)	31	76
	PLEASANT GROVE ISD (019912)	DISCRETIONARY PLACEMENT	*	13
		MANDATORY PLACEMENT	*	14
		Total for PLEASANT GROVE ISD (019912)	6	27
	PRAIRILAND ISD (139912)	DISCRETIONARY PLACEMENT	*	*
		MANDATORY PLACEMENT	*	*
		Total for PRAIRILAND ISD (139912)	*	9
	QUEEN CITY ISD (034907)	DISCRETIONARY EXPULSION	*	*
		DISCRETIONARY PLACEMENT	29	56
		MANDATORY PLACEMENT	*	*
		Total for QUEEN CITY ISD (034907)	30	58
	RED LICK ISD (019911)	DISCRETIONARY PLACEMENT	*	0
		Total for RED LICK ISD (019911)	*	0
	REDWATER ISD (019906)	DISCRETIONARY PLACEMENT	*	*
		MANDATORY PLACEMENT	*	*
		Total for REDWATER ISD (019906)	8	13
	RIVERCREST ISD (194903)	DISCRETIONARY PLACEMENT	*	*
		MANDATORY PLACEMENT	*	*
		Total for RIVERCREST ISD (194903)	*	7
	ROXTON ISD (139908)	DISCRETIONARY PLACEMENT	*	*
		MANDATORY PLACEMENT	*	*
		Total for ROXTON ISD (139908)	*	*
	SALTILLO ISD (112909)	MANDATORY PLACEMENT	*	0
	0.1211220108 (112000)	Total for SALTILLO ISD (112909)	*	0
	SIMMS ISD (019909)	DISCRETIONARY PLACEMENT	*	*
		MANDATORY PLACEMENT	*	*
		Total for SIMMS ISD (019909)	5	*
	SULPHUR BLUFF ISD (112910)	DISCRETIONARY PLACEMENT	0	*
		Total for SULPHUR BLUFF ISD (112910)	0	*
	SULPHUR SPRINGS ISD (112901)	DISCRETIONARY PLACEMENT	17	60
		MANDATORY EXPULSION	*	*
		MANDATORY PLACEMENT	*	*
		Total for SULPHUR SPRINGS ISD (112901)	26	87
	TEXARKANA ISD (019907)	DISCRETIONARY EXPULSION	*	*
	TEXARRAINA ISD (019907)	DISCRETIONARY PLACEMENT	63	92
		MANDATORY EXPULSION	*	<u> </u>
		MANDATORY PLACEMENT	11	28
		Total for TEXARKANA ISD (019907)	77	127
		Total for 08	494	1,267
Grand To	stal	Total for 06	494	1,267
Grand To			494	1,207

NSE#	SE#	District Placement Type	Region
*	*	ALBA-GOLDEN ISD (250906) DISCRETIONARY PLACEMENT	7
*	*	Total for ALBA-GOLDEN ISD (250906)	
8	*	ALTO ISD (037901) DISCRETIONARY PLACEMENT	
8	*	Total for ALTO ISD (037901)	
*	*	ARP ISD (212901) DISCRETIONARY EXPULSION	
18	*	DISCRETIONARY PLACEMENT	
*	*	MANDATORY PLACEMENT	
19	5	Total for ARP ISD (212901)	
*	*	ATHENS ISD (107901) DISCRETIONARY EXPULSION	
26	8	DISCRETIONARY PLACEMENT	
*	*	MANDATORY EXPULSION	
19	*	MANDATORY PLACEMENT	
46	11	Total for ATHENS ISD (107901)	
*	5	BECKVILLE ISD (183901) DISCRETIONARY PLACEMENT	
*	*	MANDATORY EXPULSION	
*	*	MANDATORY PLACEMENT	
*	7	Total for BECKVILLE ISD (183901)	
*	*	BIG SANDY ISD (230901) DISCRETIONARY PLACEMENT	
*	*	MANDATORY PLACEMENT	
15	*	Total for BIG SANDY ISD (230901)	
*	0	BROADDUS ISD (203902) DISCRETIONARY PLACEMENT	
*	0	Total for BROADDUS ISD (203902)	
41	*	BROWNSBORO ISD (107902) DISCRETIONARY PLACEMENT	
17	*	MANDATORY PLACEMENT	
58	22	Total for BROWNSBORO ISD (107902)	
*	*	BULLARD ISD (212902) DISCRETIONARY PLACEMENT	
*	*	MANDATORY EXPULSION	
18	15	Total for BULLARD ISD (212902)	
*	*	CARLISLE ISD (201913) DISCRETIONARY PLACEMENT	
*	*	MANDATORY PLACEMENT	
17	*	Total for CARLISLE ISD (201913)	
*	*	CARTHAGE ISD (183902) DISCRETIONARY PLACEMENT	
*	*	MANDATORY PLACEMENT	
121	51	Total for CARTHAGE ISD (183902)	
*	*	CAYUGA ISD (001902) DISCRETIONARY PLACEMENT	
*	*	Total for CAYUGA ISD (001902)	
*	*	CENTER ISD (210901) DISCRETIONARY EXPULSION	
63	21	DISCRETIONARY PLACEMENT	
*	*	MANDATORY PLACEMENT	
81	24	Total for CENTER ISD (210901)	
0	*	CENTRAL HEIGHTS ISD (174908) DISCRETIONARY EXPULSION	
5	*	DISCRETIONARY PLACEMENT	
5	7	Total for CENTRAL HEIGHTS ISD (174908)	
*	*	CENTRAL ISD (003907) DISCRETIONARY EXPULSION	
16	8	DISCRETIONARY PLACEMENT	
*	*	MANDATORY PLACEMENT	
18	9	Total for CENTRAL ISD (003907)	

Region	District	Placement Type	SE#	NSE#
7	CHAPEL HILL ISD (212909)	DISCRETIONARY PLACEMENT	10	45
		MANDATORY EXPULSION	*	*
		MANDATORY PLACEMENT	*	*
		Total for CHAPEL HILL ISD (212909)	11	54
	CHIRENO ISD (174901)	DISCRETIONARY PLACEMENT	0	*
		Total for CHIRENO ISD (174901)	0	*
	CROSS ROADS ISD (107904)	DISCRETIONARY PLACEMENT	*	*
		MANDATORY PLACEMENT	*	*
		Total for CROSS ROADS ISD (107904)	*	15
	CUSHING ISD (174902)	DISCRETIONARY PLACEMENT	*	*
		Total for CUSHING ISD (174902)	*	*
	DIBOLL ISD (003905)	DISCRETIONARY EXPULSION	*	*
		DISCRETIONARY PLACEMENT	*	46
		MANDATORY PLACEMENT	*	*
		Total for DIBOLL ISD (003905)	5	62
	DOUGLASS ISD (174911)	DISCRETIONARY EXPULSION	0	*
		DISCRETIONARY PLACEMENT	0	5
		MANDATORY PLACEMENT	0	*
	•	Total for DOUGLASS ISD (174911)	0	9
	EDGEWOOD ISD (234903)	DISCRETIONARY EXPULSION	*	*
		DISCRETIONARY PLACEMENT	*	*
		MANDATORY PLACEMENT	*	5
		Total for EDGEWOOD ISD (234903)	5	9
	ELKHART ISD (001903)	DISCRETIONARY PLACEMENT	*	*
		MANDATORY PLACEMENT	*	*
		Total for ELKHART ISD (001903)	13	8
	ELYSIAN FIELDS ISD (102906)	DISCRETIONARY PLACEMENT	*	*
		MANDATORY EXPULSION	*	*
		MANDATORY PLACEMENT	*	9
		Total for ELYSIAN FIELDS ISD (102906)	*	16
	EUSTACE ISD (107905)	DISCRETIONARY PLACEMENT	*	*
		MANDATORY PLACEMENT	*	*
		Total for EUSTACE ISD (107905)	6	22
	FRANKSTON ISD (001904)	DISCRETIONARY PLACEMENT	*	*
		MANDATORY PLACEMENT	*	*
		Total for FRANKSTON ISD (001904)	*	6
	FRUITVALE ISD (234909)	DISCRETIONARY PLACEMENT	*	*
	TROIT WILE IOD (204503)	Total for FRUITVALE ISD (234909)	*	*
	GARRISON ISD (174903)	DISCRETIONARY PLACEMENT	*	*
		MANDATORY EXPULSION	*	*
		MANDATORY PLACEMENT	*	*
		Total for GARRISON ISD (174903)	5	*
	GARY ISD (183904)	DISCRETIONARY PLACEMENT		*
	GART ISD (183904)	Total for GARY ISD (183904)	*	*
		DISCRETIONARY PLACEMENT	*	29
	GILMER ISD (230902)	MANDATORY PLACEMENT	*	29 14
	1			14 43
		Total for GILMER ISD (230902)	14	
L	GLADEWATER ISD (092901)	DISCRETIONARY PLACEMENT	*	32
L			*	14
		Total for GLADEWATER ISD (092901)	8	46

Region	District	Placement Type	SE#	NSE#
7	GRAND SALINE ISD (234904)	DISCRETIONARY PLACEMENT	8	8
		MANDATORY PLACEMENT	*	*
		Total for GRAND SALINE ISD (234904)	11	11
	HALLSVILLE ISD (102904)	DISCRETIONARY PLACEMENT	*	22
		MANDATORY EXPULSION	*	*
		MANDATORY PLACEMENT	*	*
		Total for HALLSVILLE ISD (102904)	*	31
	HARLETON ISD (102905)	DISCRETIONARY PLACEMENT	*	*
		MANDATORY PLACEMENT	*	*
		Total for HARLETON ISD (102905)	*	8
	HARMONY ISD (230905)	DISCRETIONARY PLACEMENT	*	*
		MANDATORY EXPULSION	*	*
		MANDATORY PLACEMENT	*	*
		Total for HARMONY ISD (230905)	*	*
	HAWKINS ISD (250902)	DISCRETIONARY EXPULSION	*	*
		DISCRETIONARY PLACEMENT	*	*
		MANDATORY PLACEMENT	*	*
	·	Total for HAWKINS ISD (250902)	*	5
	HEMPHILL ISD (202903)	DISCRETIONARY PLACEMENT	*	*
		Total for HEMPHILL ISD (202903)	*	*
	HENDERSON ISD (201902)	DISCRETIONARY PLACEMENT	48	79
		MANDATORY EXPULSION	*	*
		MANDATORY PLACEMENT	*	*
	•	Total for HENDERSON ISD (201902)	51	91
	HUDSON ISD (003902)	DISCRETIONARY EXPULSION	*	*
		DISCRETIONARY PLACEMENT	11	51
		MANDATORY EXPULSION	*	*
		MANDATORY PLACEMENT	*	21
		Total for HUDSON ISD (003902)	15	78
	HUNTINGTON ISD (003904)	DISCRETIONARY PLACEMENT	*	*
		MANDATORY PLACEMENT	*	*
	·	Total for HUNTINGTON ISD (003904)	12	17
	JACKSONVILLE ISD (037904)	DISCRETIONARY PLACEMENT	*	69
		MANDATORY EXPULSION	*	*
		MANDATORY PLACEMENT	8	*
		Total for JACKSONVILLE ISD (037904)	15	107
	JOAQUIN ISD (210902)	DISCRETIONARY PLACEMENT	*	*
		MANDATORY PLACEMENT	*	*
		Total for JOAQUIN ISD (210902)	8	15
	KARNACK ISD (102901)	MANDATORY PLACEMENT	0	*
	· · ·	Total for KARNACK ISD (102901)	0	*
	KILGORE ISD (092902)	DISCRETIONARY EXPULSION	*	*
		DISCRETIONARY PLACEMENT	11	37
		MANDATORY PLACEMENT	*	*
	•	Total for KILGORE ISD (092902)	19	56
	LANEVILLE ISD (201903)	DISCRETIONARY PLACEMENT	*	*
		Total for LANEVILLE ISD (201903)	*	*
	LAPOYNOR ISD (107910)	DISCRETIONARY PLACEMENT	0	*
		MANDATORY PLACEMENT	0	*
	1	Total for LAPOYNOR ISD (107910)	Ő	*

NSE#	SE#	District Placement Type	Region
1	*	LEVERETTS CHAPEL ISD (201904) DISCRETIONARY PLACEMENT	7
1	*	Total for LEVERETTS CHAPEL ISD (201904)	
56	25	LINDALE ISD (212903) DISCRETIONARY PLACEMENT	
17	9	MANDATORY PLACEMENT	
73	34	Total for LINDALE ISD (212903)	
1	*	LONGVIEW ISD (092903) DISCRETIONARY EXPULSION	
127	73	DISCRETIONARY PLACEMENT	
i	*	MANDATORY EXPULSION	
39	21	MANDATORY PLACEMENT	
172	96	Total for LONGVIEW ISD (092903)	
i	8	LUFKIN ISD (003903) DISCRETIONARY EXPULSION	
251	90	DISCRETIONARY PLACEMENT	
1	0	MANDATORY EXPULSION	
18	9	MANDATORY PLACEMENT	
283	107	Total for LUFKIN ISD (003903)	
37	21	MALAKOFF ISD (107906) DISCRETIONARY PLACEMENT	
37	21	Total for MALAKOFF ISD (107906)	
196	62	MARSHALL ISD (102902) DISCRETIONARY PLACEMENT	
16	5	MANDATORY PLACEMENT	
212	67	Total for MARSHALL ISD (102902)	
1	0	MARTINS MILL ISD (234905) MANDATORY PLACEMENT	
i	0	Total for MARTINS MILL ISD (234905)	
1	*	MARTINSVILLE ISD (174909) DISCRETIONARY PLACEMENT	
1	*	Total for MARTINSVILLE ISD (174909)	
1	*	MINEOLA ISD (250903) DISCRETIONARY PLACEMENT	
1	*	MANDATORY PLACEMENT	
14	5	Total for MINEOLA ISD (250903)	
1	*	MOUNT ENTERPRISE ISD (201907) DISCRETIONARY PLACEMENT	
1	*	Total for MOUNT ENTERPRISE ISD (201907)	
1	*	NACOGDOCHES ISD (174904) DISCRETIONARY EXPULSION	
379	75	DISCRETIONARY PLACEMENT	
1	*	MANDATORY EXPULSION	
43	5	MANDATORY PLACEMENT	
434	82	Total for NACOGDOCHES ISD (174904)	
	0	NECHES ISD (001906) DISCRETIONARY EXPULSION	
1	0	MANDATORY PLACEMENT	
1	0	Total for NECHES ISD (001906)	
1	*	NEW DIANA ISD (230906) DISCRETIONARY PLACEMENT	
1	*	MANDATORY PLACEMENT	
7	9	Total for NEW DIANA ISD (230906)	
6	0	NEW SUMMERFIELD ISD (037908) DISCRETIONARY PLACEMENT	
e	0	Total for NEW SUMMERFIELD ISD (037908)	
1	*	ORE CITY ISD (230903) DISCRETIONARY PLACEMENT	
1	*	Total for ORE CITY ISD (230903)	
7	*	OVERTON ISD (201908) DISCRETIONARY PLACEMENT	
7	*	Total for OVERTON ISD (201908)	
	0	PALESTINE ISD (001907) DISCRETIONARY EXPULSION	
75	39	DISCRETIONARY PLACEMENT	
	0	MANDATORY PLACEMENT	
77	39	Total for PALESTINE ISD (001907)	

Region	District	Placement Type	SE#	NSE#
7	PINE TREE ISD (092904)	DISCRETIONARY EXPULSION	0	*
		DISCRETIONARY PLACEMENT	12	50
		MANDATORY EXPULSION	0	*
		MANDATORY PLACEMENT	8	28
		Total for PINE TREE ISD (092904)	20	87
	QUITMAN ISD (250904)	DISCRETIONARY PLACEMENT	*	*
		MANDATORY PLACEMENT	*	*
		Total for QUITMAN ISD (250904)	*	9
	RAINS ISD (190903)	DISCRETIONARY PLACEMENT	12	15
		MANDATORY EXPULSION	*	*
		MANDATORY PLACEMENT	*	*
		Total for RAINS ISD (190903)	14	20
	RUSK ISD (037907)	DISCRETIONARY PLACEMENT	6	23
		MANDATORY PLACEMENT	6	7
	·	Total for RUSK ISD (037907)	12	30
	SABINE ISD (092906)	DISCRETIONARY PLACEMENT	0	*
		MANDATORY PLACEMENT	0	*
		Total for SABINE ISD (092906)	0	10
	SAN AUGUSTINE ISD (203901)	DISCRETIONARY PLACEMENT	0	*
		MANDATORY PLACEMENT	0	*
	I.	Total for SAN AUGUSTINE ISD (203901)	0	15
	SHELBYVILLE ISD (210903)	DISCRETIONARY EXPULSION	*	*
		DISCRETIONARY PLACEMENT	*	8
		MANDATORY PLACEMENT	*	*
		Total for SHELBYVILLE ISD (210903)	5	14
	SLOCUM ISD (001909)	DISCRETIONARY EXPULSION	*	*
		DISCRETIONARY PLACEMENT	*	*
		MANDATORY PLACEMENT	*	*
		Total for SLOCUM ISD (001909)	*	5
	SPRING HILL ISD (092907)	MANDATORY PLACEMENT	0	*
		Total for SPRING HILL ISD (092907)	0	*
	TENAHA ISD (210904)	DISCRETIONARY PLACEMENT	0	6
		Total for TENAHA ISD (210904)	0	6
	TIMPSON ISD (210905)	DISCRETIONARY PLACEMENT	*	*
		MANDATORY PLACEMENT	*	*
		Total for TIMPSON ISD (210905)	5	7
	TRINIDAD ISD (107907)	DISCRETIONARY PLACEMENT	*	6
		MANDATORY PLACEMENT	*	*
		Total for TRINIDAD ISD (107907)	5	8
	TROUP ISD (212904)	DISCRETIONARY EXPULSION	0	*
	TROOP 13D (212904)	DISCRETIONARY PLACEMENT	6	13
		MANDATORY PLACEMENT	0	*
		Total for TROUP ISD (212904)	6	19
	TYLER ISD (212905)	DISCRETIONARY EXPULSION	*	22
	11LER ISD (212905)	DISCRETIONARY PLACEMENT	72	163
		MANDATORY EXPULSION	12	103
		MANDATORY EXPOLSION MANDATORY PLACEMENT	25	69
	l			
		Total for TYLER ISD (212905)	110	267
	UNION GROVE ISD (230908)			×
		MANDATORY PLACEMENT		

Total for UNION GROVE ISD (230908) \* \*

NSE#	SE#	District Placement Type	Region
5	*	UNION HILL ISD (230904) DISCRETIONARY PLACEMENT	7
C	*	MANDATORY PLACEMENT	
5	*	Total for UNION HILL ISD (230904)	
10	8	VAN ISD (234906) DISCRETIONARY PLACEMENT	
10	5	MANDATORY PLACEMENT	
20	13	Total for VAN ISD (234906)	
ł	*	WASKOM ISD (102903) DISCRETIONARY PLACEMENT	
ł	*	MANDATORY PLACEMENT	
19	20	Total for WASKOM ISD (102903)	
C	*	WELLS ISD (037909) MANDATORY PLACEMENT	
0	*	Total for WELLS ISD (037909)	
15	*	WEST RUSK ISD (201914) DISCRETIONARY PLACEMENT	
4	*	MANDATORY PLACEMENT	
19	*	Total for WEST RUSK ISD (201914)	
ł	*	WESTWOOD ISD (001908) DISCRETIONARY PLACEMENT	
ł	*	MANDATORY PLACEMENT	
32	13	Total for WESTWOOD ISD (001908)	
ł	*	WHITE OAK ISD (092908) DISCRETIONARY EXPULSION	
5	*	DISCRETIONARY PLACEMENT	
ł	*	MANDATORY EXPULSION	
11	*	MANDATORY PLACEMENT	
19	*	Total for WHITE OAK ISD (092908)	
4	*	WHITEHOUSE ISD (212906) DISCRETIONARY EXPULSION	
65	19	DISCRETIONARY PLACEMENT	
ł	*	MANDATORY EXPULSION	
81	24	Total for WHITEHOUSE ISD (212906)	
ł	*	WINNSBORO ISD (250907) DISCRETIONARY PLACEMENT	
ł	*	MANDATORY PLACEMENT	
11	*	Total for WINNSBORO ISD (250907)	
ł	*	WINONA ISD (212910) DISCRETIONARY EXPULSION	
16	5	DISCRETIONARY PLACEMENT	
ł	*	MANDATORY PLACEMENT	
20	5	Total for WINONA ISD (212910)	
ł	*	WODEN ISD (174906) DISCRETIONARY EXPULSION	
ł	*	DISCRETIONARY PLACEMENT	
ł	*	MANDATORY EXPULSION	
ł	*	MANDATORY PLACEMENT	
7	5	Total for WODEN ISD (174906)	
ł	*	YANTIS ISD (250905) DISCRETIONARY EXPULSION	
ł	*	DISCRETIONARY PLACEMENT	
11	*	Total for YANTIS ISD (250905)	
ډ	*	ZAVALLA ISD (003906) DISCRETIONARY EXPULSION	
1	*	DISCRETIONARY PLACEMENT	
1	*	MANDATORY EXPULSION	
1	*	MANDATORY PLACEMENT	
6	*	Total for ZAVALLA ISD (003906)	
3,239	1,135	Total for 07	
3,239	1,135		Grand To
	,		

Region	District	Placement Type	SE#	NSE#
6	ANDERSON-SHIRO CISD (093901)	DISCRETIONARY PLACEMENT	*	*
		MANDATORY PLACEMENT	*	*
		Total for ANDERSON-SHIRO CISD (093901)	*	*
	APPLE SPRINGS ISD (228905)	MANDATORY PLACEMENT	*	*
		Total for APPLE SPRINGS ISD (228905)	*	*
	BELLVILLE ISD (008901)	DISCRETIONARY PLACEMENT	8	16
		MANDATORY EXPULSION	*	*
		MANDATORY PLACEMENT	*	*
		Total for BELLVILLE ISD (008901)	9	25
	BIG SANDY ISD (187901)	MANDATORY PLACEMENT	*	*
		Total for BIG SANDY ISD (187901)	*	*
	BRAZOS ISD (008903)	DISCRETIONARY EXPULSION	*	*
		DISCRETIONARY PLACEMENT	11	21
		MANDATORY PLACEMENT	*	*
		Total for BRAZOS ISD (008903)	13	25
	BRAZOS SCHOOL FOR INQUIRY & CREAT	I (02180 DISCRETIONARY EXPULSION	*	10
		Total for BRAZOS SCHOOL FOR INQUIRY & CREATI (021803)	*	10
	BREMOND ISD (198901)	DISCRETIONARY PLACEMENT	*	*
		Total for BREMOND ISD (198901)	*	*
	BRENHAM ISD (239901)	DISCRETIONARY PLACEMENT	58	167
		MANDATORY EXPULSION	*	0
		MANDATORY PLACEMENT	*	7
		Total for BRENHAM ISD (239901)	61	174
	BRYAN ISD (021902)	DISCRETIONARY EXPULSION	*	*
		DISCRETIONARY PLACEMENT	62	318
		MANDATORY EXPULSION	*	*
		MANDATORY PLACEMENT	31	93
		Total for BRYAN ISD (021902)	94	415
	BUCKHOLTS ISD (166907)	DISCRETIONARY PLACEMENT	*	*
	· · ·	Total for BUCKHOLTS ISD (166907)	*	*
	BUFFALO ISD (145901)	DISCRETIONARY EXPULSION	*	*
		DISCRETIONARY PLACEMENT	*	16
		MANDATORY PLACEMENT	*	
		Total for BUFFALO ISD (145901)	*	19
	CALDWELL ISD (026901)	DISCRETIONARY PLACEMENT	*	24
		MANDATORY PLACEMENT	*	8
		Total for CALDWELL ISD (026901)	9	32
	CAMERON ISD (166901)	DISCRETIONARY PLACEMENT	15	*
		MANDATORY PLACEMENT	0	*
		Total for CAMERON ISD (166901)	15	48
	CENTERVILLE ISD (145902)	DISCRETIONARY PLACEMENT	*	*
		MANDATORY PLACEMENT	*	*
		Total for CENTERVILLE ISD (145902)	*	6
	CENTERVILLE ISD (228904)	MANDATORY PLACEMENT	0	*
		Total for CENTERVILLE ISD (228904)	Ŭ	*

NSE#	SE#	Placement Type	District
*	*	DISCRETIONARY PLACEMENT	COLDSPRING-OAKHURST CISD (204901)
*	*	MANDATORY PLACEMENT	
102	26	Total for COLDSPRING-OAKHURST CISD (204901)	
69	33	DISCRETIONARY PLACEMENT	COLLEGE STATION ISD (021901)
7	0	MANDATORY PLACEMENT	
76	33	Total for COLLEGE STATION ISD (021901)	
73	16	DISCRETIONARY EXPULSION	CONROE ISD (170902)
1,355	316	DISCRETIONARY PLACEMENT	
71	17	MANDATORY EXPULSION	
230	48	MANDATORY PLACEMENT	
1,729	397	Total for CONROE ISD (170902)	•
9	*	DISCRETIONARY PLACEMENT	CORRIGAN-CAMDEN ISD (187904)
14	*	MANDATORY PLACEMENT	
23	7	Total for CORRIGAN-CAMDEN ISD (187904)	
63	8	DISCRETIONARY PLACEMENT	CROCKETT ISD (113901)
63	8	Total for CROCKETT ISD (113901)	
7	*	DISCRETIONARY PLACEMENT	FRANKLIN ISD (198903)
7	*	Total for FRANKLIN ISD (198903)	
5	*	DISCRETIONARY PLACEMENT	GOODRICH ISD (187903)
0	*	MANDATORY PLACEMENT	
5	*	Total for GOODRICH ISD (187903)	
18	*	DISCRETIONARY PLACEMENT	GRAPELAND ISD (113902)
0	*	MANDATORY PLACEMENT	
18	16	Total for GRAPELAND ISD (113902)	
13	*	DISCRETIONARY PLACEMENT	GROVETON ISD (228901)
0	*	MANDATORY PLACEMENT	GROVETON ISD (228901)
13	6	Total for GROVETON ISD (228901)	
35	*	DISCRETIONARY PLACEMENT	HEARNE ISD (198905)
<u> </u>	*	MANDATORY PLACEMENT	HEARINE ISD (196905)
35	14	Total for HEARNE ISD (198905)	
<u> </u>			
405	11	DISCRETIONARY EXPULSION	HUNTSVILLE ISD (236902)
185	76	DISCRETIONARY PLACEMENT	
	*		
64	-	MANDATORY PLACEMENT	
261	98	Total for HUNTSVILLE ISD (236902)	
*	*	DISCRETIONARY PLACEMENT	IOLA ISD (093903)
*	*	MANDATORY EXPULSION	
	*		
6	*	Total for IOLA ISD (093903)	
*	*	DISCRETIONARY PLACEMENT	KENNARD ISD (113906)
*	*	MANDATORY PLACEMENT	
21	5	Total for KENNARD ISD (113906)	
*	*	DISCRETIONARY PLACEMENT	LATEXO ISD (113905)
*	*	MANDATORY PLACEMENT	
*	*	Total for LATEXO ISD (113905)	
*	0	DISCRETIONARY PLACEMENT	LEGGETT ISD (187906)

Total for LEGGETT ISD (187906) 0

\*

Region	District	Placement Type	SE#	NSE#
6	LEON ISD (145911)	DISCRETIONARY PLACEMENT	0	i
		Total for LEON ISD (145911)	0	1
	LIVINGSTON ISD (187907)	DISCRETIONARY PLACEMENT	*	74
		MANDATORY EXPULSION	*	*
		MANDATORY PLACEMENT	20	*
		Total for LIVINGSTON ISD (187907)	40	121
	LOVELADY ISD (113903)	DISCRETIONARY PLACEMENT	*	*
		MANDATORY EXPULSION	*	*
		Total for LOVELADY ISD (113903)	*	*
	MADISONVILLE CISD (154901)	DISCRETIONARY PLACEMENT	*	*
		MANDATORY PLACEMENT	*	*
		Total for MADISONVILLE CISD (154901)	14	35
	MAGNOLIA ISD (170906)	DISCRETIONARY EXPULSION	7	*
		DISCRETIONARY PLACEMENT	24	74
		MANDATORY EXPULSION	0	*
		MANDATORY PLACEMENT	23	73
		Total for MAGNOLIA ISD (170906)	54	163
	MILANO ISD (166903)	DISCRETIONARY PLACEMENT	*	*
		MANDATORY EXPULSION	*	*
		MANDATORY PLACEMENT	*	*
		Total for MILANO ISD (166903)	7	*
	MONTGOMERY ISD (170903)	DISCRETIONARY EXPULSION	*	*
		DISCRETIONARY PLACEMENT	12	41
		MANDATORY EXPULSION	*	*
		MANDATORY PLACEMENT	5	23
		Total for MONTGOMERY ISD (170903)	19	81
	NAVASOTA ISD (093904)	DISCRETIONARY EXPULSION	0	*
		DISCRETIONARY PLACEMENT	26	155
		MANDATORY PLACEMENT	6	*
		Total for NAVASOTA ISD (093904)	32	188
	NEW CANEY ISD (170908)	DISCRETIONARY EXPULSION	*	14
		DISCRETIONARY PLACEMENT	80	213
		MANDATORY EXPULSION	*	19
		MANDATORY PLACEMENT	34	100
		Total for NEW CANEY ISD (170908)	122	346
	NEW WAVERLY ISD (236901)	DISCRETIONARY EXPULSION	*	*
		DISCRETIONARY PLACEMENT	8	18
		MANDATORY PLACEMENT	*	*
		Total for NEW WAVERLY ISD (236901)	10	20
	OAKWOOD ISD (145907)	DISCRETIONARY EXPULSION	0	*
		DISCRETIONARY EXPOSSION	0	*
		MANDATORY EXPULSION	0	*
		MANDATORY EXPOSION MANDATORY PLACEMENT	0	*
		Total for OAKWOOD ISD (145907)	0	9
			U *	-
	ONALASKA ISD (187910)	DISCRETIONARY PLACEMENT		23
		MANDATORY PLACEMENT	×	8

Total for ONALASKA ISD (187910) 14 31

Region	District	Placement Type	SE#	NSE#
6	RICHARDS ISD (093905)	DISCRETIONARY EXPULSION	0	*
		DISCRETIONARY PLACEMENT	0	*
		Total for RICHARDS ISD (093905)	0	5
	ROCKDALE ISD (166904)	DISCRETIONARY EXPULSION	0	*
		DISCRETIONARY PLACEMENT	30	57
		MANDATORY PLACEMENT	6	*
		Total for ROCKDALE ISD (166904)	36	62
	SEALY ISD (008902)	DISCRETIONARY PLACEMENT	15	31
		Total for SEALY ISD (008902)	15	31
	SHEPHERD ISD (204904)	DISCRETIONARY PLACEMENT	*	30
		MANDATORY PLACEMENT	*	11
		Total for SHEPHERD ISD (204904)	5	41
	SNOOK ISD (026903)	DISCRETIONARY PLACEMENT	*	8
		MANDATORY EXPULSION	*	*
		MANDATORY PLACEMENT	*	*
		Total for SNOOK ISD (026903)	*	13
	SOMERVILLE ISD (026902)	DISCRETIONARY PLACEMENT	*	*
		MANDATORY PLACEMENT	*	*
		Total for SOMERVILLE ISD (026902)	7	10
	SPLENDORA ISD (170907)	DISCRETIONARY EXPULSION	0	*
		DISCRETIONARY PLACEMENT	14	93
		MANDATORY EXPULSION	*	*
		MANDATORY PLACEMENT	*	38
		Total for SPLENDORA ISD (170907)	19	142
	TRINITY ISD (228903)	DISCRETIONARY PLACEMENT	15	53
		MANDATORY EXPULSION	0	*
		MANDATORY PLACEMENT	0	*
		Total for TRINITY ISD (228903)	15	57
	WILLIS ISD (170904)	DISCRETIONARY EXPULSION	*	12
L		DISCRETIONARY PLACEMENT	23	88
		MANDATORY EXPULSION	*	*
		MANDATORY PLACEMENT	*	*
		Total for WILLIS ISD (170904)	25	106
		Total for 06	1,270	4,597
Grand To	otal		1,270	4,597

NSE	SE#	District Placement Type
5	*	BEAUMONT ISD (123910) DISCRETIONARY EXPULSION
70	110	DISCRETIONARY PLACEMENT
14	*	MANDATORY EXPULSION
90	17	MANDATORY PLACEMENT
86	135	Total for BEAUMONT ISD (123910)
	*	BRIDGE CITY ISD (181901)         DISCRETIONARY EXPULSION
29	7	DISCRETIONARY PLACEMENT
	*	MANDATORY PLACEMENT
38	8	Total for BRIDGE CITY ISD (181901)
(	*	BROOKELAND ISD (121902) MANDATORY PLACEMENT
(	*	Total for BROOKELAND ISD (121902)
ç	*	BUNA ISD (121903) DISCRETIONARY PLACEMENT
Ę	*	MANDATORY PLACEMENT
14	7	Total for BUNA ISD (121903)
	*	BURKEVILLE ISD (176901) DISCRETIONARY PLACEMENT
	*	MANDATORY PLACEMENT
10	*	Total for BURKEVILLE ISD (176901)
-	*	CHESTER ISD (229906) DISCRETIONARY PLACEMENT
	*	Total for CHESTER ISD (229906)
	*	COLMESNEIL ISD (229901) DISCRETIONARY PLACEMENT
8	*	MANDATORY PLACEMENT
10	*	Total for COLMESNEIL ISD (229901)
	*	DEWEYVILLE ISD (176903) DISCRETIONARY EXPULSION
	*	DISCRETIONARY PLACEMENT
	*	MANDATORY PLACEMENT
-	*	Total for DEWEYVILLE ISD (176903)
	0	EVADALE ISD (121906) DISCRETIONARY EXPULSION
	Ő	Total for EVADALE ISD (121906)
(	*	HAMSHIRE-FANNETT ISD (123914) DISCRETIONARY EXPULSION
38	8	DISCRETIONARY PLACEMENT
	*	MANDATORY EXPULSION
	*	MANDATORY PLACEMENT
5	9	Total for HAMSHIRE-FANNETT ISD (123914)
	*	HARDIN-JEFFERSON ISD (100905) DISCRETIONARY EXPULSION
10	7	DISCRETIONARY PLACEMENT
	*	MANDATORY EXPULSION
(	*	MANDATORY PLACEMENT
20	10	Total for HARDIN-JEFFERSON ISD (100905)
	0	HIGH ISLAND ISD (084903) DISCRETIONARY PLACEMENT
(	0	MANDATORY PLACEMENT
10	0	Total for HIGH ISLAND ISD (084903)
	*	JASPER ISD (121904) DISCRETIONARY EXPULSION
16	57	DISCRETIONARY EXPOLSION DISCRETIONARY PLACEMENT

MANDATORY PLACEMENT		*	*
	Total for JASPER ISD (121904)	58	163

Region	District	Placement Type	SE#	NSE#
5	KIRBYVILLE CISD (121905)	DISCRETIONARY PLACEMENT	8	27
		MANDATORY EXPULSION	0	*
		MANDATORY PLACEMENT	5	*
		Total for KIRBYVILLE CISD (121905)	13	39
	KOUNTZE ISD (100903)	DISCRETIONARY EXPULSION	*	*
		DISCRETIONARY PLACEMENT	*	*
		MANDATORY EXPULSION	*	*
		MANDATORY PLACEMENT	6	*
		Total for KOUNTZE ISD (100903)	12	8
	LITTLE CYPRESS-MAURICEVILLE CISD (	1 DISCRETIONARY EXPULSION	*	*
		DISCRETIONARY PLACEMENT	36	86
		MANDATORY EXPULSION	*	*
		MANDATORY PLACEMENT	19	29
		Total for LITTLE CYPRESS-MAURICEVILLE CISD (181908)	61	120
	LUMBERTON ISD (100907)	DISCRETIONARY EXPULSION	*	9
		DISCRETIONARY PLACEMENT	9	136
		MANDATORY PLACEMENT	*	6
		Total for LUMBERTON ISD (100907)	14	151
	NEDERLAND ISD (123905)	DISCRETIONARY EXPULSION	*	*
		DISCRETIONARY PLACEMENT	39	104
		MANDATORY EXPULSION	*	*
		MANDATORY PLACEMENT	14	53
		Total for NEDERLAND ISD (123905)	57	163
	NEWTON ISD (176902)	DISCRETIONARY EXPULSION	*	*
		DISCRETIONARY PLACEMENT	21	88
		MANDATORY EXPULSION	*	*
		MANDATORY PLACEMENT	*	*
		Total for NEWTON ISD (176902)	22	94
	ORANGEFIELD ISD (181905)	DISCRETIONARY EXPULSION	*	*
		DISCRETIONARY PLACEMENT	*	13
		MANDATORY PLACEMENT	*	*
		Total for ORANGEFIELD ISD (181905)	6	16
	PORT ARTHUR ISD (123907)	DISCRETIONARY EXPULSION	6	*
		DISCRETIONARY PLACEMENT	60	230
		MANDATORY EXPULSION	0	*
		MANDATORY PLACEMENT	20	80
		Total for PORT ARTHUR ISD (123907)	86	342
	PORT NECHES-GROVES ISD (123908)	DISCRETIONARY EXPULSION	0	*
		DISCRETIONARY PLACEMENT	20	*
		MANDATORY PLACEMENT	20	48
		Total for PORT NECHES-GROVES ISD (123908)	40	92
	SABINE PASS ISD (123913)	DISCRETIONARY PLACEMENT	0	*
		MANDATORY PLACEMENT	0	4
		Total for SABINE PASS ISD (123913)	0	ť

Region	District	Placement Type	SE#	NSE#
5	SILSBEE ISD (100904)	DISCRETIONARY EXPULSION	*	19
		DISCRETIONARY PLACEMENT	37	89
		MANDATORY EXPULSION	*	*
		MANDATORY PLACEMENT	6	*
		Total for SILSBEE ISD (100904)	49	121
	SPURGER ISD (229905)	DISCRETIONARY PLACEMENT	*	6
		MANDATORY PLACEMENT	*	*
		Total for SPURGER ISD (229905)	5	6
	VIDOR ISD (181907)	DISCRETIONARY EXPULSION	13	13
		DISCRETIONARY PLACEMENT	56	91
		MANDATORY EXPULSION	*	0
		MANDATORY PLACEMENT	*	7
		Total for VIDOR ISD (181907)	72	111
	WARREN ISD (229904)	DISCRETIONARY PLACEMENT	7	7
		MANDATORY PLACEMENT	0	6
		Total for WARREN ISD (229904)	7	13
	WEST HARDIN COUNTY CISD (100908)	DISCRETIONARY PLACEMENT	*	*
		MANDATORY PLACEMENT	*	*
		Total for WEST HARDIN COUNTY CISD (100908)	*	5
	WEST ORANGE-COVE CISD (181906)	DISCRETIONARY EXPULSION	*	*
		DISCRETIONARY PLACEMENT	13	61
		MANDATORY PLACEMENT	*	*
		Total for WEST ORANGE-COVE CISD (181906)	19	67
	WOODVILLE ISD (229903)	DISCRETIONARY EXPULSION	*	*
		DISCRETIONARY PLACEMENT	*	42
		MANDATORY PLACEMENT	*	*
		Total for WOODVILLE ISD (229903)	11	50
		Total for 05	715	2,610
Grand To	otal		715	2,610

Region	District	Placement Type	SE#	NSE#
4	ALDINE ISD (101902)	DISCRETIONARY EXPULSION	*	48
		DISCRETIONARY PLACEMENT	250	1,483
		MANDATORY EXPULSION	*	44
		MANDATORY PLACEMENT	121	592
-		Total for ALDINE ISD (101902)	381	2,167
	ALIEF ISD (101903)	DISCRETIONARY EXPULSION	*	89
		DISCRETIONARY PLACEMENT	200	893
		MANDATORY EXPULSION	*	19
		MANDATORY PLACEMENT	121	450
		Total for ALIEF ISD (101903)	335	1,451
	ALVIN ISD (020901)	DISCRETIONARY EXPULSION	*	13
		DISCRETIONARY PLACEMENT	262	905
		MANDATORY EXPULSION	*	24
		MANDATORY PLACEMENT	44	148
		Total for ALVIN ISD (020901)	321	1,090
	AMERICAN ACADEMY OF EXCELLENC	E CHA (101DISCRETIONARY EXPULSION	0	*
		MANDATORY EXPULSION	0	*
	•	Total for AMERICAN ACADEMY OF EXCELLENCE CHA (101818)	0	26
	ANAHUAC ISD (036901)	DISCRETIONARY EXPULSION	*	*
		DISCRETIONARY PLACEMENT	*	17
		MANDATORY EXPULSION	*	*
		MANDATORY PLACEMENT	*	14
		Total for ANAHUAC ISD (036901)	7	33
	ANGLETON ISD (020902)	DISCRETIONARY EXPULSION	*	21
		DISCRETIONARY PLACEMENT	21	93
		MANDATORY EXPULSION	*	5
		MANDATORY PLACEMENT	8	32
		Total for ANGLETON ISD (020902)	35	151
	BARBERS HILL ISD (036902)	DISCRETIONARY PLACEMENT	*	10
		MANDATORY EXPULSION	*	0
		MANDATORY PLACEMENT	*	19
		Total for BARBERS HILL ISD (036902)	7	29
	BENJI'S SPECIAL EDUCATIONAL ACAT	DE (101820) DISCRETIONARY EXPULSION	*	*
		MANDATORY EXPULSION	*	*
	1	Total for BENJI'S SPECIAL EDUCATIONAL ACADE (101820)	*	9
	BRAZOSPORT ISD (020905)	DISCRETIONARY EXPULSION	9	25
		DISCRETIONARY PLACEMENT	95	325
		MANDATORY EXPULSION	*	17
		MANDATORY PLACEMENT	26	103
		Total for BRAZOSPORT ISD (020905)	134	470

Region	District	Placement Type	SE#	NSE#
4	CHANNELVIEW ISD (101905)	DISCRETIONARY EXPULSION	*	25
		DISCRETIONARY PLACEMENT	79	453
		MANDATORY EXPULSION	*	15
		MANDATORY PLACEMENT	12	97
	•	Total for CHANNELVIEW ISD (101905)	100	590
	CLEAR CREEK ISD (084910)	DISCRETIONARY EXPULSION	*	*
		DISCRETIONARY PLACEMENT	35	167
		MANDATORY EXPULSION	*	*
		MANDATORY PLACEMENT	55	261
	·	Total for CLEAR CREEK ISD (084910)	91	441
	CLEVELAND ISD (146901)	DISCRETIONARY EXPULSION	*	*
		DISCRETIONARY PLACEMENT	20	68
		MANDATORY EXPULSION	*	*
		MANDATORY PLACEMENT	*	26
		Total for CLEVELAND ISD (146901)	27	97
	COLUMBIA-BRAZORIA ISD (020907)	DISCRETIONARY EXPULSION	*	11
		DISCRETIONARY PLACEMENT	8	37
		MANDATORY PLACEMENT	*	7
	-	Total for COLUMBIA-BRAZORIA ISD (020907)	10	55
	CROSBY ISD (101906)	DISCRETIONARY PLACEMENT	54	141
		MANDATORY EXPULSION	*	0
		MANDATORY PLACEMENT	*	48
		Total for CROSBY ISD (101906)	65	189
	CYPRESS-FAIRBANKS ISD (101907)	DISCRETIONARY EXPULSION	11	99
	CTERESS-FAIRBANKS ISD (101907)	DISCRETIONARY PLACEMENT	79	570
		MANDATORY EXPULSION	13	61
		MANDATORY PLACEMENT	125	763
		Total for CYPRESS-FAIRBANKS ISD (101907)	228	1,493
	DANBURY ISD (020904)	DISCRETIONARY EXPULSION	*	1,493
	DANBOR (13D (020904)	DISCRETIONARY PLACEMENT	*	*
		MANDATORY PLACEMENT	*	*
			*	
	DAX(TON 10D (440000)	Total for DANBURY ISD (020904)	*	7
	DAYTON ISD (146902)	DISCRETIONARY EXPULSION	10	11
		DISCRETIONARY PLACEMENT	13	62
				5
			11	64
		Total for DAYTON ISD (146902)	28	142
	DEER PARK ISD (101908)	DISCRETIONARY EXPULSION	-	
		DISCRETIONARY PLACEMENT	72	253
		MANDATORY EXPULSION	*	*
		MANDATORY PLACEMENT	11	46
		Total for DEER PARK ISD (101908)	89	327
	DICKINSON ISD (084901)	DISCRETIONARY EXPULSION	*	24
		DISCRETIONARY PLACEMENT	17	60
		MANDATORY EXPULSION	*	14
		MANDATORY PLACEMENT	22	78
	1	Total for DICKINSON ISD (084901)	47	176
	EAST CHAMBERS ISD (036903)	DISCRETIONARY PLACEMENT	*	9
		MANDATORY PLACEMENT	*	7

Total for EAST CHAMBERS ISD (036903) 5 16

Region	District	Placement Type	SE#	NSE#
4	FORT BEND ISD (079907)	DISCRETIONARY EXPULSION	0	29
		DISCRETIONARY PLACEMENT	212	1,382
		MANDATORY EXPULSION	19	65
		MANDATORY PLACEMENT	135	485
		Total for FORT BEND ISD (079907)	366	1,961
	FRIENDSWOOD ISD (084911)	DISCRETIONARY EXPULSION	*	*
		DISCRETIONARY PLACEMENT	*	5
		MANDATORY EXPULSION	*	*
		MANDATORY PLACEMENT	*	19
		Total for FRIENDSWOOD ISD (084911)	*	27
	GALENA PARK ISD (101910)	DISCRETIONARY EXPULSION	*	35
		DISCRETIONARY PLACEMENT	44	253
		MANDATORY EXPULSION	5	30
		MANDATORY PLACEMENT	*	6
		Total for GALENA PARK ISD (101910)	58	324
	GALVESTON ISD (084902)	DISCRETIONARY EXPULSION	*	17
		DISCRETIONARY PLACEMENT	48	218
		MANDATORY EXPULSION	*	*
		MANDATORY PLACEMENT	18	72
		Total for GALVESTON ISD (084902)	69	310
	GOOSE CREEK CISD (101911)	DISCRETIONARY EXPULSION	*	14
		DISCRETIONARY PLACEMENT	279	1,344
		MANDATORY EXPULSION	*	1,344
		MANDATORY PLACEMENT	49	199
		Total for GOOSE CREEK CISD (101911)	333	1,569
	HARDIN ISD (146904)	DISCRETIONARY PLACEMENT	*	1,505
	TIARDIN ISD (140904)	MANDATORY PLACEMENT	*	10
		Total for HARDIN ISD (146904)	*	16
	HEMPSTEAD ISD (237902)	DISCRETIONARY EXPULSION	*	*
	HEIMFSTEAD ISD (237902)	DISCRETIONARY PLACEMENT	7	45
		MANDATORY PLACEMENT	*	45
			8	52
		Total for HEMPSTEAD ISD (237902) DISCRETIONARY EXPULSION	8	52
	HITCHCOCK ISD (084908)	DISCRETIONARY EXPOLSION DISCRETIONARY PLACEMENT	12	37
			12	31
		MANDATORY EXPULSION MANDATORY PLACEMENT	*	
				38
		Total for HITCHCOCK ISD (084908)	14	38
	HOUSTON CAN ACADEMY CHARTER SCHO		0	^
		Total for HOUSTON CAN ACADEMY CHARTER SCHOOL (101812)	0	
	HOUSTON ISD (101912)	DISCRETIONARY EXPULSION	74	149
		DISCRETIONARY PLACEMENT	312	2,722
		MANDATORY EXPULSION	14	102
		MANDATORY PLACEMENT	233	1,158
		Total for HOUSTON ISD (101912)	633	4,131
	HUFFMAN ISD (101925)	DISCRETIONARY EXPULSION	*	*
		DISCRETIONARY PLACEMENT	26	141
		MANDATORY EXPULSION	*	*
		MANDATORY PLACEMENT	*	8

Total for HUFFMAN ISD (101925) 30 156

Region	District	Placement Type	SE#	NSE#
4	HULL-DAISETTA ISD (146905)	DISCRETIONARY EXPULSION	*	*
		DISCRETIONARY PLACEMENT	*	11
		MANDATORY PLACEMENT	*	*
	•	Total for HULL-DAISETTA ISD (146905)	*	14
	HUMBLE ISD (101913)	DISCRETIONARY EXPULSION	*	*
		DISCRETIONARY PLACEMENT	28	216
		MANDATORY EXPULSION	*	*
		MANDATORY PLACEMENT	49	181
		Total for HUMBLE ISD (101913)	80	410
	KATY ISD (101914)	DISCRETIONARY EXPULSION	*	16
		DISCRETIONARY PLACEMENT	39	119
		MANDATORY EXPULSION	*	46
		MANDATORY PLACEMENT	64	236
		Total for KATY ISD (101914)	113	417
	KLEIN ISD (101915)	DISCRETIONARY EXPULSION	52	166
-		DISCRETIONARY PLACEMENT	90	243
		MANDATORY EXPULSION	8	23
		MANDATORY PLACEMENT	50	171
		Total for KLEIN ISD (101915)	200	603
-	LA MARQUE ISD (084904)	DISCRETIONARY EXPULSION	*	*
		DISCRETIONARY PLACEMENT	21	105
		MANDATORY EXPULSION	*	*
		MANDATORY PLACEMENT	12	69
-		Total for LA MARQUE ISD (084904)	35	194
	LA PORTE ISD (101916)	DISCRETIONARY PLACEMENT	15	55
		MANDATORY EXPULSION	*	7
		MANDATORY PLACEMENT	*	60
		Total for LA PORTE ISD (101916)	26	122
	LAMAR CISD (079901)	DISCRETIONARY EXPULSION	*	8
	EAMAR CISD (079901)	DISCRETIONARY PLACEMENT	81	251
		MANDATORY EXPULSION	0 I *	201
		MANDATORY PLACEMENT	26	89
		Total for LAMAR CISD (079901)	109	354
	LIBERTY ISD (146906)	DISCRETIONARY EXPULSION	109	304
	LIBERT 1 ISD (140906)	DISCRETIONARY EXPOSSION	7	40
		MANDATORY PLACEMENT	*	40
			40	40
		Total for LIBERTY ISD (146906)	<b>10</b>	48
	MAINLAND PREPARATORY ACADEMY (084801)		0	*
		Total for MAINLAND PREPARATORY ACADEMY (084801)	U	
	NEEDVILLE ISD (079906)	DISCRETIONARY EXPULSION		0
			12	46
			*	0
				12
		Total for NEEDVILLE ISD (079906)	18	58
	NORTH FOREST ISD (101909)	DISCRETIONARY EXPULSION	*	*
		DISCRETIONARY PLACEMENT	35	202
L		MANDATORY PLACEMENT	*	*
1		Total for NORTH FOREST ISD (101909)	39	233

ODYSSEY ACADEMY INC (084802)	DISCRETIONARY EXPULSION	0	*
	Total for ODYSSEY ACADEMY INC (084802)	0	*

Region	District	Placement Type	SE#	NSE#
ļ	PASADENA ISD (101917)	DISCRETIONARY EXPULSION	*	8
		DISCRETIONARY PLACEMENT	565	3,833
		MANDATORY EXPULSION	*	16
		MANDATORY PLACEMENT	48	410
	·	Total for PASADENA ISD (101917)	618	4,267
	PEARLAND ISD (020908)	DISCRETIONARY EXPULSION	*	*
	, , , , , , , , , , , , , , , , , , ,	DISCRETIONARY PLACEMENT	* 565 48 618 * 52 * 17 77 0	149
		MANDATORY EXPULSION	*	*
		MANDATORY PLACEMENT	17	46
	•	Total for PEARLAND ISD (020908)	77	220
	RAUL YZAGUIRRE SCHOOL FOR SUCCE		* 17 77 0 0 * 9 * * 11 * 27 * 6 36 * * * 7 10 * * * * * * * * * * * * * * * * * *	*
		Total for RAUL YZAGUIRRE SCHOOL FOR SUCCESS (101806)	0	*
	ROYAL ISD (237905)	DISCRETIONARY EXPULSION	*	*
		DISCRETIONARY PLACEMENT	9	23
		MANDATORY EXPULSION	*	*
		MANDATORY PLACEMENT	*	*
		Total for ROYAL ISD (237905)	11	32
	SANTA FE ISD (084909)	DISCRETIONARY EXPULSION	*	*
	SANTATE ISD (004909)	DISCRETIONARY PLACEMENT	27	157
		MANDATORY EXPULSION	*	*
		MANDATORY PLACEMENT	6	47
		Total for SANTA FE ISD (084909)	-	239
	SHELDON ISD (101924)	DISCRETIONARY EXPULSION		239
	SHEEDON ISD (101924)	DISCRETIONARY PLACEMENT	*	58
		MANDATORY EXPULSION	*	6
		MANDATORY PLACEMENT	7	31
		Total for SHELDON ISD (101924)		
	SOUTHWEST SCHOOL (101838)	DISCRETIONARY EXPULSION	10	<u>90</u> 14
	SOUTHWEST SCHOOL (101838)	Total for SOUTHWEST SCHOOL (101838)	*	14
			* 17 77 0 0 * 9 * 11 * 11 * 11 * 6 36 * * * 7 10 * * 100 * * 32 144 * *	
	SPRING BRANCH ISD (101920)	DISCRETIONARY EXPULSION		43
		DISCRETIONARY PLACEMENT		259
				18
			36 * * * 7 7 10 * * * * * * * * * * 32	143
		Total for SPRING BRANCH ISD (101920)		463
	SPRING ISD (101919)	DISCRETIONARY EXPULSION	*	36
		DISCRETIONARY PLACEMENT	64	383
		MANDATORY EXPULSION	*	12
		MANDATORY PLACEMENT	-	159
		Total for SPRING ISD (101919)	-	590
	STAFFORD MSD (079910)	DISCRETIONARY PLACEMENT	11	88
		MANDATORY PLACEMENT	-	27
		Total for STAFFORD MSD (079910)	17	115
	SWEENY ISD (020906)	DISCRETIONARY EXPULSION	*	*
		DISCRETIONARY PLACEMENT	9	9
		MANDATORY EXPULSION	*	*
		MANDATORY PLACEMENT	*	6
		Total for SWEENY ISD (020906)	12	17

Region	District	Placement Type	SE#	NSE#
4	TARKINGTON ISD (146907)	DISCRETIONARY PLACEMENT	9	51
		MANDATORY EXPULSION	*	*
		MANDATORY PLACEMENT	*	*
		Total for TARKINGTON ISD (146907)	11 * 26 * 12 44 * 41 * 23 65	64
	TEXAS CITY ISD (084906)	DISCRETIONARY EXPULSION	*	47
		DISCRETIONARY PLACEMENT	26	102
		MANDATORY EXPULSION	*	6
		MANDATORY PLACEMENT	12	66
		Total for TEXAS CITY ISD (084906)	44	221
	TOMBALL ISD (101921)	DISCRETIONARY EXPULSION	*	*
		DISCRETIONARY PLACEMENT	41	132
		MANDATORY EXPULSION	*	*
		MANDATORY PLACEMENT	23	62
		Total for TOMBALL ISD (101921)	65	207
		DISCRETIONARY PLACEMENT	18	106
		MANDATORY EXPULSION	*	7
		MANDATORY PLACEMENT	*	59
		Total for WALLER ISD (237904)	24	176
		Total for 04	5,240	26,722
Grand To	tal		5,240	26,722

Region	District	Placement Type	SE#	NSE#
3	BAY CITY ISD (158901)	DISCRETIONARY EXPULSION	*	ł
		DISCRETIONARY PLACEMENT	25	124
		MANDATORY EXPULSION	*	*
		MANDATORY PLACEMENT	*	21
		Total for BAY CITY ISD (158901)	27	151
	BLOOMINGTON ISD (235901)	DISCRETIONARY EXPULSION	*	*
		DISCRETIONARY PLACEMENT	8	48
		MANDATORY EXPULSION	*	*
		MANDATORY PLACEMENT	*	18
	-	Total for BLOOMINGTON ISD (235901)	13	70
	BOLING ISD (241901)	DISCRETIONARY PLACEMENT	7	45
		Total for BOLING ISD (241901)	7	45
	CALHOUN COUNTY ISD (029901)	DISCRETIONARY EXPULSION	*	÷
		DISCRETIONARY PLACEMENT	28	211
		MANDATORY EXPULSION	*	ł
		MANDATORY PLACEMENT	8	32
		Total for CALHOUN COUNTY ISD (029901)	38	258
	COLUMBUS ISD (045902)	DISCRETIONARY PLACEMENT	16	
		MANDATORY PLACEMENT	5	4
		Total for COLUMBUS ISD (045902)	21	29
	CUERO ISD (062901)	DISCRETIONARY EXPULSION	*	,
		DISCRETIONARY PLACEMENT	14	59
		MANDATORY EXPULSION	*	,
		MANDATORY PLACEMENT	*	10
		Total for CUERO ISD (062901)	16	77
	EAST BERNARD ISD (241902)	DISCRETIONARY EXPULSION	*	,
		DISCRETIONARY PLACEMENT	*	10
		MANDATORY PLACEMENT	*	
		Total for EAST BERNARD ISD (241902)	*	13
	EDNA ISD (120901)	DISCRETIONARY EXPULSION	*	
	EDINA ISD (120901)	DISCRETIONARY PLACEMENT	13	31
		MANDATORY EXPULSION	*	31
		MANDATORY PLACEMENT	*	6
		Total for EDNA ISD (120901)	14	41
	EL CAMPO ISD (241903)	DISCRETIONARY EXPULSION	*	41
	EL CAMPO ISD (241903)	DISCRETIONARY EXPOSION DISCRETIONARY PLACEMENT	13	
		MANDATORY PLACEMENT	13	44
		Total for EL CAMPO ISD (241903)	20	58
	FALLS CITY ISD (128904)	DISCRETIONARY PLACEMENT	0	
		Total for FALLS CITY ISD (128904)	0	,
	GANADO ISD (120902)	DISCRETIONARY PLACEMENT	*	1
		MANDATORY EXPULSION	*	1
		Total for GANADO ISD (120902)	*	e

Region	District	Placement Type	SE#	NSE#
3	GOLIAD ISD (088902)	DISCRETIONARY PLACEMENT	*	40
		MANDATORY PLACEMENT	*	8
		Total for GOLIAD ISD (088902)	22	48
	HALLETTSVILLE ISD (143901)	DISCRETIONARY EXPULSION	*	3
		DISCRETIONARY PLACEMENT	*	13
		MANDATORY PLACEMENT	*	ŕ
		Total for HALLETTSVILLE ISD (143901)	*	17
	INDUSTRIAL ISD (120905)	DISCRETIONARY PLACEMENT	9	ť
		MANDATORY PLACEMENT	0	,
		Total for INDUSTRIAL ISD (120905)	9	21
	KARNES CITY ISD (128901)	DISCRETIONARY PLACEMENT	0	,
		MANDATORY PLACEMENT	0	*
		Total for KARNES CITY ISD (128901)	0	8
	KENEDY ISD (128902)	DISCRETIONARY PLACEMENT	*	16
		MANDATORY PLACEMENT	*	6
		Total for KENEDY ISD (128902)	5	22
	LOUISE ISD (241906)	DISCRETIONARY PLACEMENT	0	*
		MANDATORY PLACEMENT	0	,
		Total for LOUISE ISD (241906)	0	*
	PALACIOS ISD (158905)	DISCRETIONARY EXPULSION	*	*
		DISCRETIONARY PLACEMENT	7	15
		MANDATORY PLACEMENT	*	*
		Total for PALACIOS ISD (158905)	8	25
	REFUGIO ISD (196903)	DISCRETIONARY PLACEMENT	*	*
		MANDATORY PLACEMENT	*	*
		Total for REFUGIO ISD (196903)	*	5
	RICE CISD (045903)	DISCRETIONARY PLACEMENT	16	30
		Total for RICE CISD (045903)	16	30
	RUNGE ISD (128903)	DISCRETIONARY EXPULSION	*	*
		DISCRETIONARY PLACEMENT	*	*
		Total for RUNGE ISD (128903)	*	*
	SHINER ISD (143903)	DISCRETIONARY EXPULSION	*	ť
		DISCRETIONARY PLACEMENT	*	,
		Total for SHINER ISD (143903)	*	*
	TIDEHAVEN ISD (158902)	DISCRETIONARY EXPULSION	*	ŕ
		DISCRETIONARY PLACEMENT	*	ł
		Total for TIDEHAVEN ISD (158902)	*	14
	VAN VLECK ISD (158906)	DISCRETIONARY EXPULSION	*	1
		DISCRETIONARY PLACEMENT	*	13
		MANDATORY EXPULSION	*	1
		MANDATORY PLACEMENT	*	1
		Total for VAN VLECK ISD (158906)	5	18
	VICTORIA ISD (235902)	DISCRETIONARY EXPULSION	*	50
		DISCRETIONARY PLACEMENT	102	429
		MANDATORY EXPULSION	*	23
		MANDATORY PLACEMENT	34	138

Total for VICTORIA ISD (235902) 146 640

Region	District	Placement Type	SE#	NSE#
3	WHARTON ISD (241904)	DISCRETIONARY EXPULSION	0	*
		DISCRETIONARY PLACEMENT	21	94
		MANDATORY PLACEMENT	10	*
		Total for WHARTON ISD (241904)	31	122
	YOAKUM ISD (062903)	DISCRETIONARY PLACEMENT	*	*
		MANDATORY PLACEMENT	*	*
		Total for YOAKUM ISD (062903)	13	25
	YORKTOWN ISD (062904)	DISCRETIONARY PLACEMENT	*	44
		MANDATORY PLACEMENT	*	0
		Total for YORKTOWN ISD (062904)	11	44
		Total for 03	437	1,799
Grand To	tal		437	1,799

Region	District	Placement Type	SE#	NSE#
2	ALICE ISD (125901)	DISCRETIONARY EXPULSION	0	
		DISCRETIONARY PLACEMENT	26	73
		MANDATORY PLACEMENT	11	-
	•	Total for ALICE ISD (125901)	37	102
	ARANSAS COUNTY ISD (004901)	DISCRETIONARY EXPULSION	*	6
		DISCRETIONARY PLACEMENT	12	50
		MANDATORY PLACEMENT	*	18
		Total for ARANSAS COUNTY ISD (004901)	19	74
	ARANSAS PASS ISD (205901)	DISCRETIONARY PLACEMENT	17	36
		MANDATORY PLACEMENT	8	7
		Total for ARANSAS PASS ISD (205901)	25	43
	BANQUETE ISD (178913)	DISCRETIONARY PLACEMENT	*	14
		MANDATORY PLACEMENT	*	ç
		Total for BANQUETE ISD (178913)	5	23
	BEEVILLE ISD (013901)	DISCRETIONARY EXPULSION	0	-
		DISCRETIONARY PLACEMENT	15	69
		MANDATORY PLACEMENT	5	-
		Total for BEEVILLE ISD (013901)	20	90
	BEN BOLT-PALITO BLANCO ISD (125902)	DISCRETIONARY EXPULSION	*	1
		DISCRETIONARY PLACEMENT	*	1
		MANDATORY EXPULSION	*	1
		MANDATORY PLACEMENT	*	
		Total for BEN BOLT-PALITO BLANCO ISD (125902)	*	11
	BENAVIDES ISD (066901)	DISCRETIONARY PLACEMENT	*	
		MANDATORY PLACEMENT	*	
		Total for BENAVIDES ISD (066901)	*	24
	BISHOP CISD (178902)	DISCRETIONARY PLACEMENT	8	32
		MANDATORY EXPULSION	0	
		MANDATORY PLACEMENT	0	
	Total for BISHOP CISD (178902)			37
	BROOKS COUNTY ISD (024901)	DISCRETIONARY EXPULSION	*	
		DISCRETIONARY PLACEMENT	13	55
		MANDATORY EXPULSION	*	
		MANDATORY PLACEMENT	*	
	Total for BROOKS COUNTY ISD (024901)			65
	CALALLEN ISD (178903)	DISCRETIONARY EXPULSION	0	
		DISCRETIONARY PLACEMENT	6	3
		MANDATORY EXPULSION	0	
	ł	MANDATORY PLACEMENT	15	4
	1	Total for CALALLEN ISD (178903)	21	79

Region	District	Placement Type	SE#	NSE#
2	CORPUS CHRISTI ISD (178904)	DISCRETIONARY EXPULSION	7	23
		DISCRETIONARY PLACEMENT	123	480
		MANDATORY EXPULSION	11	13
		MANDATORY PLACEMENT	162	430
		Total for CORPUS CHRISTI ISD (178904)	303	946
	DRISCOLL ISD (178905)	DISCRETIONARY PLACEMENT	*	*
		MANDATORY PLACEMENT	*	*
		Total for DRISCOLL ISD (178905)	*	5
	FLOUR BLUFF ISD (178914)	DISCRETIONARY EXPULSION	6	29
		DISCRETIONARY PLACEMENT	27	190
		MANDATORY PLACEMENT	7	44
		Total for FLOUR BLUFF ISD (178914)	40	263
	FREER ISD (066903)	DISCRETIONARY PLACEMENT	*	*
		MANDATORY PLACEMENT	*	*
		Total for FREER ISD (066903)	*	18
	GEORGE WEST ISD (149901)	DISCRETIONARY EXPULSION	*	*
		DISCRETIONARY PLACEMENT	5	26
		MANDATORY PLACEMENT	*	18
		Total for GEORGE WEST ISD (149901)	8	46
	GREGORY-PORTLAND ISD (205902)	DISCRETIONARY PLACEMENT	16	61
		MANDATORY EXPULSION	*	0
		MANDATORY PLACEMENT	*	33
		Total for GREGORY-PORTLAND ISD (205902)	25	94
	INGLESIDE ISD (205903)	DISCRETIONARY EXPULSION	*	*
		DISCRETIONARY PLACEMENT	15	27
		MANDATORY PLACEMENT	*	5
		Total for INGLESIDE ISD (205903)	19	33
	KINGSVILLE ISD (137901)	DISCRETIONARY EXPULSION	*	8
		DISCRETIONARY PLACEMENT	9	75
		MANDATORY EXPULSION	*	0
		MANDATORY PLACEMENT	11	25
		Total for KINGSVILLE ISD (137901)	24	108
	MATHIS ISD (205904)	DISCRETIONARY PLACEMENT	*	49
		MANDATORY PLACEMENT	*	30
		Total for MATHIS ISD (205904)	18	79
	ODEM-EDROY ISD (205905)	DISCRETIONARY PLACEMENT	7	35
		MANDATORY EXPULSION	*	*
		MANDATORY PLACEMENT	*	*
		Total for ODEM-EDROY ISD (205905)	8	42
	ORANGE GROVE ISD (125903)	DISCRETIONARY EXPULSION	*	*
		DISCRETIONARY PLACEMENT	*	23
		MANDATORY EXPULSION	*	*
		MANDATORY PLACEMENT	*	5
	÷	Total for ORANGE GROVE ISD (125903)	6	29

NSE#	SE#	Placement Type	District
*	*	DISCRETIONARY PLACEMENT	PETTUS ISD (013903)
*	*	MANDATORY PLACEMENT	
*	*	Total for PETTUS ISD (013903)	
*	*	DISCRETIONARY PLACEMENT	PORT ARANSAS ISD (178908)
*	*	MANDATORY PLACEMENT	
13	*	Total for PORT ARANSAS ISD (178908)	
5	0	DISCRETIONARY EXPULSION	PREMONT ISD (125905)
36	8	DISCRETIONARY PLACEMENT	
41	8	Total for PREMONT ISD (125905)	
*	*	DISCRETIONARY EXPULSION	RICARDO ISD (137902)
*	*	DISCRETIONARY PLACEMENT	
*	*	Total for RICARDO ISD (137902)	
*	0	(178804) DISCRETIONARY EXPULSION	RICHARD MILBURN ALTER HIGH SCHOOL
*	Ö	Total for RICHARD MILBURN ALTER HIGH SCHOOL (178804)	
*	0	DISCRETIONARY PLACEMENT	RIVIERA ISD (137903)
*	0	MANDATORY PLACEMENT	
*	0	Total for RIVIERA ISD (137903)	
*	*	DISCRETIONARY EXPULSION	ROBSTOWN ISD (178909)
135	38	DISCRETIONARY PLACEMENT	
*	*	MANDATORY EXPULSION	
54	18	MANDATORY PLACEMENT	
191	57	Total for ROBSTOWN ISD (178909)	
61	7	DISCRETIONARY PLACEMENT	SAN DIEGO ISD (066902)
61	7	Total for SAN DIEGO ISD (066902)	
8	*	DISCRETIONARY PLACEMENT	SANTA GERTRUDIS ISD (137904)
5	*	MANDATORY PLACEMENT	
13	*	Total for SANTA GERTRUDIS ISD (137904)	
*	*	DISCRETIONARY EXPULSION	SINTON ISD (205906)
31	13	DISCRETIONARY PLACEMENT	
*	*	MANDATORY EXPULSION	
8	5	MANDATORY PLACEMENT	
45	21	Total for SINTON ISD (205906)	
7	*	DISCRETIONARY PLACEMENT	SKIDMORE-TYNAN ISD (013905)
7	*	Total for SKIDMORE-TYNAN ISD (013905)	
25	10	DISCRETIONARY PLACEMENT	TAFT ISD (205907)
*	*	MANDATORY PLACEMENT	
27	11	Total for TAFT ISD (205907)	
*	6	DISCRETIONARY PLACEMENT	THREE RIVERS ISD (149902)
*	0	MANDATORY PLACEMENT	(*******
12	6	Total for THREE RIVERS ISD (149902)	
34	10	DISCRETIONARY PLACEMENT	TULOSO-MIDWAY ISD (178912)
*	0	MANDATORY EXPULSION	
*	8	MANDATORY PLACEMENT	
61	18	Total for TULOSO-MIDWAY ISD (178912)	
*	0	DISCRETIONARY EXPULSION	WEST OSO ISD (178915)
36	7	DISCRETIONARY PLACEMENT	
*	9	MANDATORY PLACEMENT	T
55	16	Total for WEST OSO ISD (178915)	1
2,747	771	Total for 02	
2,747	771		otal
2,141			

Region	District	Placement Type	SE#	NSE#
	BROWNSVILLE ISD (031901)	DISCRETIONARY EXPULSION	8	10
		DISCRETIONARY PLACEMENT	184	556
		MANDATORY EXPULSION	32	74
		MANDATORY PLACEMENT	91	251
		Total for BROWNSVILLE ISD (031901)	315	891
	DONNA ISD (108902)	DISCRETIONARY EXPULSION	0	*
		DISCRETIONARY PLACEMENT	70	269
		MANDATORY EXPULSION	0	*
		MANDATORY PLACEMENT	49	178
		Total for DONNA ISD (108902)	119	460
	EDCOUCH-ELSA ISD (108903)	DISCRETIONARY EXPULSION	*	*
		DISCRETIONARY PLACEMENT	*	21
		MANDATORY EXPULSION	*	*
		MANDATORY PLACEMENT	*	15
		Total for EDCOUCH-ELSA ISD (108903)	9	38
	EDINBURG CISD (108904)	DISCRETIONARY EXPULSION	*	6
		DISCRETIONARY PLACEMENT	42	174
		MANDATORY EXPULSION	*	31
		MANDATORY PLACEMENT	45	181
		Total for EDINBURG CISD (108904)	93	392
	GATEWAY (STUDENT ALTERNATIVE PR	ROGR (24 MANDATORY EXPULSION	0	*
		otal for GATEWAY (STUDENT ALTERNATIVE PROGR (240801)	0	*
	HARLINGEN CISD (031903)	DISCRETIONARY EXPULSION	*	17
	()	DISCRETIONARY PLACEMENT	292	1.060
		MANDATORY EXPULSION	*	11
		MANDATORY PLACEMENT	35	129
		Total for HARLINGEN CISD (031903)	335	1,217
	HIDALGO ISD (108905)	DISCRETIONARY PLACEMENT	*	25
	()	MANDATORY EXPULSION	*	*
		MANDATORY PLACEMENT	*	*
		Total for HIDALGO ISD (108905)	*	32
	JIM HOGG COUNTY ISD (124901)	DISCRETIONARY EXPULSION	*	*
		DISCRETIONARY PLACEMENT	11	61
		MANDATORY EXPULSION	*	*
		MANDATORY PLACEMENT	*	*
	Total for JIM HOGG COUNTY ISD (124901)			68
	LA FERIA ISD (031905)	DISCRETIONARY EXPULSION	*	10
		DISCRETIONARY PLACEMENT	*	63
		Total for LA FERIA ISD (031905)	13	73
	LA JOYA ISD (108912)	DISCRETIONARY EXPULSION	*	25
		DISCRETIONARY PLACEMENT	120	365
		MANDATORY EXPULSION	*	39
		MANDATORY PLACEMENT	31	118
	1	Total for LA JOYA ISD (108912)	164	547
	LA VILLA ISD (108914)	DISCRETIONARY PLACEMENT	*	15
		MANDATORY PLACEMENT	*	6
		Total for LA VILLA ISD (108914)	*	21

Region	District	Placement Type	SE#	NSE#
1	LAREDO ISD (240901)	DISCRETIONARY EXPULSION	40	65
		DISCRETIONARY PLACEMENT	42	110
		MANDATORY EXPULSION	7	33
		MANDATORY PLACEMENT	124	190
		Total for LAREDO ISD (240901)	213	398
	LOS FRESNOS CISD (031906)	DISCRETIONARY EXPULSION	*	*
		DISCRETIONARY PLACEMENT	*	*
		MANDATORY EXPULSION	*	13
		MANDATORY PLACEMENT	14	51
		Total for LOS FRESNOS CISD (031906)	20	74
	LYFORD CISD (245902)	DISCRETIONARY EXPULSION	*	*
		DISCRETIONARY PLACEMENT	18	88
		MANDATORY EXPULSION	*	*
		MANDATORY PLACEMENT	*	*
		Total for LYFORD CISD (245902)	21	92
	MCALLEN ISD (108906)	DISCRETIONARY EXPULSION	*	18
		DISCRETIONARY PLACEMENT	80	647
		MANDATORY EXPULSION	*	11
		MANDATORY PLACEMENT	62	251
		Total for MCALLEN ISD (108906)	144	927
	MERCEDES ISD (108907)	DISCRETIONARY EXPULSION	0	*
		DISCRETIONARY PLACEMENT	7	99
		MANDATORY EXPULSION	0	*
		MANDATORY PLACEMENT	7	45
		Total for MERCEDES ISD (108907)	14	151
	MISSION CISD (108908)	DISCRETIONARY EXPULSION	0	5
		DISCRETIONARY PLACEMENT	72	289
		MANDATORY EXPULSION	5	28
		MANDATORY PLACEMENT	18	136
		Total for MISSION CISD (108908)	95	458
	PHARR-SAN JUAN-ALAMO ISD (108909)	DISCRETIONARY EXPULSION	*	38
		DISCRETIONARY PLACEMENT	204	958
		MANDATORY EXPULSION	*	35
		MANDATORY PLACEMENT	48	170
		Total for PHARR-SAN JUAN-ALAMO ISD (108909)	262	1,201
	POINT ISABEL ISD (031909)	DISCRETIONARY PLACEMENT	19	118
		MANDATORY EXPULSION	*	0
		MANDATORY PLACEMENT	*	14
	4	Total for POINT ISABEL ISD (031909)	21	132
	PROGRESO ISD (108910)	DISCRETIONARY PLACEMENT	*	*
		MANDATORY PLACEMENT	*	*
		Total for PROGRESO ISD (108910)	*	18
	RAYMONDVILLE ISD (245903)	DISCRETIONARY EXPULSION	*	5
		DISCRETIONARY PLACEMENT	19	52
		MANDATORY PLACEMENT	*	44
		Total for RAYMONDVILLE ISD (245903)	33	101
	RIO GRANDE CITY CISD (214901)	DISCRETIONARY PLACEMENT	*	110
		MANDATORY EXPULSION	*	,
		MANDATORY PLACEMENT	28	
	1	Total for RIO GRANDE CITY CISD (214901)	20 56	182

Region	District	Placement Type	SE#	NSE#
1	RIO HONDO ISD (031911)	DISCRETIONARY PLACEMENT	*	*
		MANDATORY PLACEMENT	*	*
		Total for RIO HONDO ISD (031911)	15	20
	ROMA ISD (214903)	DISCRETIONARY EXPULSION	*	*
		DISCRETIONARY PLACEMENT	*	92
		MANDATORY EXPULSION	*	*
		MANDATORY PLACEMENT	7	39
	•	Total for ROMA ISD (214903)	13	139
	SAN BENITO CISD (031912)	DISCRETIONARY EXPULSION	*	*
		DISCRETIONARY PLACEMENT	166	1,362
		MANDATORY EXPULSION	*	*
		MANDATORY PLACEMENT	24	74
	•	Total for SAN BENITO CISD (031912)	193	1,452
	SAN PERLITA ISD (245904)	DISCRETIONARY PLACEMENT	8	27
	• • • • •	Total for SAN PERLITA ISD (245904)	8	27
	SANTA MARIA ISD (031913)	DISCRETIONARY PLACEMENT	0	*
		MANDATORY PLACEMENT	0	*
		Total for SANTA MARIA ISD (031913)	Ő	*
	SANTA ROSA ISD (031914)	DISCRETIONARY EXPULSION	0	*
		DISCRETIONARY PLACEMENT	0	*
		MANDATORY EXPULSION	0	*
		MANDATORY PLACEMENT	0	7
		Total for SANTA ROSA ISD (031914)	Ő	10
	SHARYLAND ISD (108911)	DISCRETIONARY EXPULSION	0	*
		DISCRETIONARY PLACEMENT	14	57
		MANDATORY EXPULSION	0	*
		MANDATORY PLACEMENT	9	53
		Total for SHARYLAND ISD (108911)	23	113
	SOUTH TEXAS ISD (031916)	DISCRETIONARY EXPULSION	*	*
		DISCRETIONARY PLACEMENT	*	33
		MANDATORY PLACEMENT	*	*
		Total for SOUTH TEXAS ISD (031916)	*	38
	UNITED ISD (240903)	DISCRETIONARY EXPULSION	22	66
	UNITED 10D (240303)	DISCRETIONARY PLACEMENT	45	121
		MANDATORY EXPULSION	-43	27
		MANDATORY PLACEMENT	132	391
		Total for UNITED ISD (240903)	208	605
	VALLEY VIEW ISD (108916)	DISCRETIONARY PLACEMENT	13	62
		MANDATORY PLACEMENT	0	5
		Total for VALLEY VIEW ISD (108916)	13	67
	WEBB CISD (240904)	DISCRETIONARY EXPULSION	*	
	WEBB CISD (240904)	DISCRETIONARY PLACEMENT	*	
		Total for WEBB CISD (240904)	*	*
	WESLACO ISD (108913)	DISCRETIONARY PLACEMENT	111	371
	WESLACO ISD (106913)	MANDATORY EXPULSION	*	11
		MANDATORY EXPOLSION MANDATORY PLACEMENT	*	58
	1	Total for WESLACO ISD (108913)	127	58 440
				30
	ZAPATA COUNTY ISD (253901)	DISCRETIONARY PLACEMENT	7	
			13	48
L		Total for ZAPATA COUNTY ISD (253901)	20	78
Grand To		Total for 01	2,572	10,470
	otal		2,572	10,470

Region	District	Placement Type	SE#	NSE#
20	ALAMO HEIGHTS ISD (015901)	DISCRETIONARY EXPULSION	*	*
		DISCRETIONARY PLACEMENT	10	69
		MANDATORY PLACEMENT	*	26
	•	Total for ALAMO HEIGHTS ISD (015901)	11	99
	BANDERA ISD (010902)	DISCRETIONARY PLACEMENT	*	27
		MANDATORY PLACEMENT	*	14
		Total for BANDERA ISD (010902)	27	41
	BOERNE ISD (130901)	DISCRETIONARY EXPULSION	*	*
		DISCRETIONARY PLACEMENT	12	65
		MANDATORY EXPULSION	*	*
		MANDATORY PLACEMENT	8	33
		Total for BOERNE ISD (130901)	21	100
	BRACKETT ISD (136901)	DISCRETIONARY PLACEMENT	*	8
		MANDATORY PLACEMENT	*	0
		Total for BRACKETT ISD (136901)	6	8
	CARRIZO SPRINGS CISD (064903)	DISCRETIONARY PLACEMENT	*	93
		MANDATORY PLACEMENT	*	10
	•	Total for CARRIZO SPRINGS CISD (064903)	15	103
	CENTER POINT ISD (133901)	DISCRETIONARY PLACEMENT	*	*
		MANDATORY PLACEMENT	*	*
	•	Total for CENTER POINT ISD (133901)	5	6
	CHARLOTTE ISD (007901)	DISCRETIONARY EXPULSION	0	*
		Total for CHARLOTTE ISD (007901)	0	*
	COTULLA ISD (142901)	DISCRETIONARY PLACEMENT	9	27
		MANDATORY EXPULSION	*	*
		MANDATORY PLACEMENT	*	*
		Total for COTULLA ISD (142901)	10	32
	CRYSTAL CITY ISD (254901)	DISCRETIONARY EXPULSION	*	*
		DISCRETIONARY PLACEMENT	14	106
		MANDATORY EXPULSION	*	*
		MANDATORY PLACEMENT	*	16
		Total for CRYSTAL CITY ISD (254901)	22	126
	D'HANIS ISD (163902)	DISCRETIONARY PLACEMENT	0	*
	,	Total for D'HANIS ISD (163902)	0	*
	DEVINE ISD (163901)	DISCRETIONARY EXPULSION	*	*
	,	DISCRETIONARY PLACEMENT	10	45
		MANDATORY EXPULSION	*	*
		Total for DEVINE ISD (163901)	12	49
	DILLEY ISD (082902)	DISCRETIONARY EXPULSION	*	*
		DISCRETIONARY PLACEMENT	10	15
		MANDATORY EXPULSION	*	*
		MANDATORY PLACEMENT	*	*
	1	Total for DILLEY ISD (082902)	13	20

			05#	105
	District	Placement Type	SE#	NSE#
20	EAGLE PASS ISD (159901)	DISCRETIONARY EXPULSION	*	13
			16	76
		MANDATORY EXPULSION	*	17
		MANDATORY PLACEMENT	28	106
		Total for EAGLE PASS ISD (159901)	50	212
	EAST CENTRAL ISD (015911)	DISCRETIONARY EXPULSION		21
		DISCRETIONARY PLACEMENT	59	136
		MANDATORY EXPULSION	*	6
		MANDATORY PLACEMENT	38	101
		Total for EAST CENTRAL ISD (015911)	110	264
	EDGEWOOD ISD (015905)	DISCRETIONARY EXPULSION	×	*
		DISCRETIONARY PLACEMENT	30	103
		MANDATORY EXPULSION	×	*
		MANDATORY PLACEMENT	29	95
		Total for EDGEWOOD ISD (015905)	59	206
	FLORESVILLE ISD (247901)	DISCRETIONARY EXPULSION	*	15
		DISCRETIONARY PLACEMENT	40	119
		MANDATORY PLACEMENT	*	5
		Total for FLORESVILLE ISD (247901)	46	139
	FT SAM HOUSTON ISD (015914)	DISCRETIONARY PLACEMENT	*	9
		MANDATORY PLACEMENT	*	9
		Total for FT SAM HOUSTON ISD (015914)	5	18
	GABRIEL TAFOLLA CHARTER SCHOO		0	*
		Total for GABRIEL TAFOLLA CHARTER SCHOOL (232801)	0	*
	GEORGE GERVIN ACADEMY (015802)	DISCRETIONARY EXPULSION	*	*
		Total for GEORGE GERVIN ACADEMY (015802)	*	*
	HARLANDALE ISD (015904)	DISCRETIONARY EXPULSION	*	22
		DISCRETIONARY PLACEMENT	84	239
		MANDATORY EXPULSION	*	17
		MANDATORY PLACEMENT	46	142
		Total for HARLANDALE ISD (015904)	148	420
	HONDO ISD (163904)	DISCRETIONARY PLACEMENT	12	46
		MANDATORY PLACEMENT	0	8
		Total for HONDO ISD (163904)	12	54
	INGRAM ISD (133904)	DISCRETIONARY EXPULSION	*	*
		DISCRETIONARY PLACEMENT	24	77
		MANDATORY PLACEMENT	*	*
		Total for INGRAM ISD (133904)	28	93
	JOURDANTON ISD (007902)	DISCRETIONARY EXPULSION	*	*
		DISCRETIONARY PLACEMENT	*	18
		MANDATORY EXPULSION	*	*
		MANDATORY PLACEMENT	*	5
	•	Total for JOURDANTON ISD (007902)	6	25
	JUBILEE ACADEMIC CENTER (015822)	DISCRETIONARY PLACEMENT	*	0
	•	Total for JUBILEE ACADEMIC CENTER (015822)	*	0
	JUDSON ISD (015916)	DISCRETIONARY EXPULSION	*	*
		DISCRETIONARY PLACEMENT	97	407
		MANDATORY EXPULSION	*	.01
		MANDATORY PLACEMENT	51	231
	1	Total for JUDSON ISD (015916)	151	654

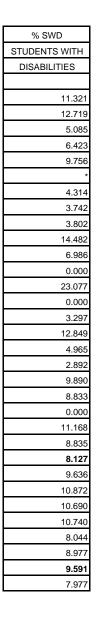
Region	District	Placement Type	SE#	NSE#
20	KERRVILLE ISD (133903)	DISCRETIONARY PLACEMENT	*	108
20		MANDATORY EXPULSION	*	*
		MANDATORY PLACEMENT	12	*
		Total for KERRVILLE ISD (133903)	21	162
	KIPP ASPIRE ACADEMY (015826)	MANDATORY EXPULSION	0	*
	(******	Total for KIPP ASPIRE ACADEMY (015826)	Ő	*
	KNIPPA ISD (232901)	DISCRETIONARY PLACEMENT	0	*
		Total for KNIPPA ISD (232901)	0	*
	LA PRYOR ISD (254902)	DISCRETIONARY PLACEMENT	*	*
		MANDATORY PLACEMENT	*	*
	•	Total for LA PRYOR ISD (254902)	*	*
	LA VERNIA ISD (247903)	DISCRETIONARY EXPULSION	*	*
		DISCRETIONARY PLACEMENT	16	29
		MANDATORY PLACEMENT	*	*
		Total for LA VERNIA ISD (247903)	19	35
	LEAKEY ISD (193902)	DISCRETIONARY PLACEMENT	*	*
		Total for LEAKEY ISD (193902)	*	*
	LYTLE ISD (007904)	DISCRETIONARY EXPULSION	*	*
		DISCRETIONARY PLACEMENT	5	31
		MANDATORY PLACEMENT	*	*
		Total for LYTLE ISD (007904)	7	42
	MEDINA ISD (010901)	DISCRETIONARY PLACEMENT	*	*
		MANDATORY PLACEMENT	*	*
		Total for MEDINA ISD (010901)	*	*
	MEDINA VALLEY ISD (163908)	DISCRETIONARY EXPULSION	*	*
		DISCRETIONARY PLACEMENT	5	34
		MANDATORY EXPULSION	*	*
		MANDATORY PLACEMENT	8	30
		Total for MEDINA VALLEY ISD (163908)	14	65
	NATALIA ISD (163903)	DISCRETIONARY PLACEMENT	8	34
		MANDATORY PLACEMENT	6	10
		Total for NATALIA ISD (163903)	14	44
	NORTH EAST ISD (015910)	DISCRETIONARY EXPULSION	61	151
		DISCRETIONARY PLACEMENT	824	1,970
		MANDATORY EXPULSION	5	34
		MANDATORY PLACEMENT	106	346
		Total for NORTH EAST ISD (015910)	996	2,501
	NORTHSIDE ISD (015915)	DISCRETIONARY EXPULSION	22	100
		DISCRETIONARY PLACEMENT	247	662
		MANDATORY EXPULSION	12 238	51
		MANDATORY PLACEMENT Total for NORTHSIDE ISD (015915)	230 519	661 1,474
		DISCRETIONARY EXPULSION	519	1,474
	PEARSALL ISD (082903)	DISCRETIONARY EXPOLSION DISCRETIONARY PLACEMENT	19	90
		MANDATORY PLACEMENT	6	90 22
	1	Total for PEARSALL ISD (082903)	6 31	128
	PLEASANTON ISD (007905)	DISCRETIONARY EXPULSION	5	21
		DISCRETIONARY EXPOSION DISCRETIONARY PLACEMENT	37	88
		MANDATORY PLACEMENT	57	00 12
	1	Total for PLACEMENT	49	121

Region		Placement Type	SE#	NSE#
20	POR VIDA ACADEMY (015801)	DISCRETIONARY EXPULSION	*	5
		Total for POR VIDA ACADEMY (015801)	*	5
	POTEET ISD (007906)	DISCRETIONARY EXPULSION	*	*
		DISCRETIONARY PLACEMENT	13	48
		MANDATORY PLACEMENT	*	*
		Total for POTEET ISD (007906)	15	52
	POTH ISD (247904)	DISCRETIONARY EXPULSION	*	*
		DISCRETIONARY PLACEMENT	9	5
			*	
		Total for POTH ISD (247904)	11	6
	SABINAL ISD (232902)	DISCRETIONARY PLACEMENT	*	12
		Total for SABINAL ISD (232902)	*	12
	SAN ANTONIO CAN HIGH SCHOOL (07		0	*
		Total for SAN ANTONIO CAN HIGH SCHOOL (015817)	0	*
	SAN ANTONIO ISD (015907)	DISCRETIONARY EXPULSION	12	29
		DISCRETIONARY PLACEMENT	57	217
		MANDATORY EXPULSION	14	24
		MANDATORY PLACEMENT	264	815
		Total for SAN ANTONIO ISD (015907)	347	1,085
	SOMERSET ISD (015909)	DISCRETIONARY EXPULSION	*	*
		DISCRETIONARY PLACEMENT	8	40
		MANDATORY EXPULSION	*	*
			14	23
		Total for SOMERSET ISD (015909)	24	76
	SOUTH SAN ANTONIO ISD (015908)	DISCRETIONARY EXPULSION		14
			25	141
		MANDATORY EXPULSION MANDATORY PLACEMENT	31	<u>16</u> 85
		Total for SOUTH SAN ANTONIO ISD (015908)	31 59	256
			59	200
	SOUTHSIDE ISD (015917)	DISCRETIONARY EXPULSION	37	181
		DISCRETIONARY PLACEMENT MANDATORY EXPULSION	3/	101
		MANDATORY EXPOLSION MANDATORY PLACEMENT	17	24
		Total for SOUTHSIDE ISD (015917)	61	218
	SOUTHWEST ISD (015912)	DISCRETIONARY EXPULSION	*	62
	3001HWE3113D (013912)	DISCRETIONARY PLACEMENT	68	279
		MANDATORY EXPULSION	*	279
		MANDATORY PLACEMENT	23	87
		Total for SOUTHWEST ISD (015912)	107	433
	SOUTHWEST PREPARATORY SCHOO		*	32
	SOUTHWEST FREFARATORT SCHOOL	MANDATORY PLACEMENT	*	24
		Total for SOUTHWEST PREPARATORY SCHOOL (015807)	9	56
	STOCKDALE ISD (247906)	DISCRETIONARY PLACEMENT	0	*
	3100RDALL 13D (247900)	MANDATORY PLACEMENT	0	*
		Total for STOCKDALE ISD (247906)	0	6
	UTOPIA ISD (232904)	DISCRETIONARY EXPULSION	0	*
	01011A10D (202004)	Total for UTOPIA ISD (232904)	0	*
-	UVALDE CISD (232903)	DISCRETIONARY EXPULSION	*	*
-		DISCRETIONARY EXPOSSION DISCRETIONARY PLACEMENT	59	210
	+	MANDATORY EXPULSION	39	210
	+	MANDATORY EXPOLSION MANDATORY PLACEMENT	16	42
	1	Total for UVALDE CISD (232903)	16 80	42 267
		Total for UVALDE CISD (232903) Total for 20		-
	otal	l otal for 20	3,151 3,151	9,736 9,736

Data Source: Special Education Ad Hoc Reporting System

					# SWOD	% SWOD	# SWD
SENATE	PEIMS	DISTRICT	DISTRICT	# TOTAL	STUDENTS WITHOUT	STUDENTS WITHOUT	STUDENTS WITH
DISTRICT	DISTRICT	NAME	CATEGORY	STUDENTS	DISABILITIES	DISABILITIES	DISABILITIES
23	057802	PEGASUS SCHOOL OF LIBERAL ARTS	Charters	318	282	88.679	36
23	057804	DALLAS CAN ACADEMY CHARTER	Charters	1824	1592	87.281	232
23	057805	DALLAS COMMUNITY CHARTER SCHOO	Charters	177	168	94.915	9
23	057806	EAGLE ADVANTAGE SCHOOLS	Charters	1448	1355	93.577	93
23	057807	LIFE SCHOOL	Charters	2829	2553	90.244	276
23	057809	NOVA ACADEMY	Charters	156	*	*	*
23	057810	ACADEMY OF DALLAS	Charters	510	488	95.686	22
23	057811	CHILDREN FIRST ACADEMY OF DALL	Charters	294	283	96.259	11
23	057813	TRINITY BASIN PREPARATORY	Charters	526	506	96.198	20
23	057814	DALLAS COUNTY JUVENILE JUSTICE	Charters	656	561	85.518	95
23	057815	FAITH FAMILY ACADEMY OF OAK CL	Charters	1231	1145	93.014	86
23	057816	AW BROWN-FELLOWSHIP CHARTER SC	Charters	1054	1054	100.000	0
23	057817	FOCUS LEARNING ACADEMY	Charters	325	250	76.923	75
23	057818	I AM THAT I AM ACADEMY	Charters	61	61	100.000	0
23	057821	SCHOOL OF LIBERAL ARTS AND SCI	Charters	637	616	96.703	21
23	057825	HONORS ACADEMY	Charters	825	719	87.152	106
23	057827	NOVA ACADEMY (SOUTHEAST)	Charters	282	268	95.035	14
23	057830	INSPIRED VISION ACADEMY	Charters	657	638	97.108	19
23	057831	GATEWAY CHARTER ACADEMY	Charters	637	574	90.110	63
23	057835	GOLDEN RULE CHARTER SCHOOL	Charters	600	547	91.167	53
23	057836	ST ANTHONY SCHOOL	Charters	221	221	100.000	0
23	057837	KIPP TRUTH ACADEMY	Charters	197	175	88.832	22
23	070801	WAXAHACHIE FAITH FAMILY ACADEM	Charters	249	227	91.165	22
23			Charters	15714	14437	91.873	1277
23	057904	CEDAR HILL ISD	Major Suburban	7856	7099	90.364	757
23	057906	DESOTO ISD	Major Suburban	8885	7919	89.128	966
23	057907	DUNCANVILLE ISD	Major Suburban	12451	11120	89.310	1331
23	057910	GRAND PRAIRIE ISD	Major Suburban	25308	22590	89.260	2718
23	057912	IRVING ISD	Major Suburban	32732	30099	91.956	2633
23	057913	LANCASTER ISD	Major Suburban	6238	5678	91.023	560
23			Major Suburban	93470	84505	90.409	8965
23	057905	DALLAS ISD	Major Urban	157495	144931	92.023	12564

					# SWOD	% SWOD	# SWD
SENATE	PEIMS	DISTRICT	DISTRICT	# TOTAL	STUDENTS WITHOUT	STUDENTS WITHOUT	STUDENTS WITH
DISTRICT	DISTRICT	NAME	CATEGORY	STUDENTS	DISABILITIES	DISABILITIES	DISABILITIES
23			Major Urban	157495	144931	92.023	12564
23		Senate District Total		266679	243873	91.448	22806



% SWD				
STUDENTS WITH				
DISABILITIES				
7.977				
8.552				

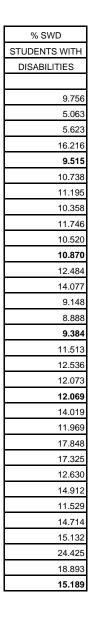
					# SWOD	% SWOD	# SWD
SENATE	PEIMS	DISTRICT	DISTRICT	# TOTAL	STUDENTS WITHOUT	STUDENTS WITHOUT	STUDENTS WITH
DISTRICT	DISTRICT	NAME	CATEGORY	STUDENTS	DISABILITIES	DISABILITIES	DISABILITIES
22	057807	LIFE SCHOOL	Charters	2829	2553	90.244	276
22	161801	WACO CHARTER SCHOOL	Charters	158	150	94.937	8
22	161802	AUDRE AND BERNARD RAPOPORT ACA	Charters	249	235	94.378	14
22	213801	BRAZOS RIVER CHARTER SCHOOL	Charters	148	124	83.784	24
22			Charters	3384	3062	90.485	322
22	050901	EVANT ISD	Independent Town	298	266	89.262	32
22	109904	HILLSBORO ISD	Independent Town	1858	1650	88.805	208
22	109911	WHITNEY ISD	Independent Town	1622	1454	89.642	168
22	111903	TOLAR ISD	Independent Town	613	541	88.254	72
22	175911	RICE ISD	Independent Town	770	689	89.481	81
22			Independent Town	5161	4600	89.130	561
22	070905	FERRIS ISD	Major Suburban	2371	2075	87.516	296
22	126911	GODLEY ISD	Major Suburban	1506	1294	85.923	212
22	220908	MANSFIELD ISD	Major Suburban	29691	26975	90.852	2716
22	220912	CROWLEY ISD	Major Suburban	14964	13634	91.112	1330
22			Major Suburban	48532	43978	90.617	4554
22	109901	ABBOTT ISD	Non-metropolitan Fast Gro	304	269	88.487	35
22	109913	BLUM ISD	Non-metropolitan Fast Gro	343	300	87.464	43
22	161920	CHINA SPRING ISD	Non-metropolitan Fast Gro	2137	1879	87.927	258
22			Non-metropolitan Fast Gro	2784	2448	87.931	336
22	014910	TROY ISD	Non-metropolitan Stable	1284	1104	85.981	180
22	018901	CLIFTON ISD	Non-metropolitan Stable	1178	1037	88.031	141
22	073903	MARLIN ISD	Non-metropolitan Stable	1171	962	82.152	209
22	073905	ROSEBUD-LOTT ISD	Non-metropolitan Stable	785	649	82.675	136
22	081902	FAIRFIELD ISD	Non-metropolitan Stable	1821	1591	87.370	230
22	161907	LORENA ISD	Non-metropolitan Stable	1596	1358	85.088	238
22	161909	MCGREGOR ISD	Non-metropolitan Stable	1249	1105	88.471	144
22	161910	MOODY ISD	Non-metropolitan Stable	768	655	85.286	113
22	161916	WEST ISD	Non-metropolitan Stable	1520	1290	84.868	230
22	161918	AXTELL ISD	Non-metropolitan Stable	782	591	75.575	191
22	161919	BRUCEVILLE-EDDY ISD	Non-metropolitan Stable	921	747	81.107	174
22			Non-metropolitan Stable	13075	11089	84.811	1986

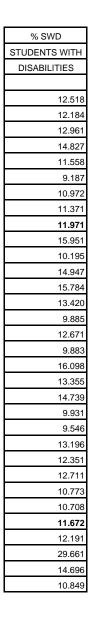
					# SWOD	% SWOD	# SWD
SENATE	PEIMS	DISTRICT	DISTRICT	# TOTAL	STUDENTS WITHOUT	STUDENTS WITHOUT	STUDENTS WITH
DISTRICT	DISTRICT	NAME	CATEGORY	STUDENTS	DISABILITIES	DISABILITIES	DISABILITIES
22	014906	KILLEEN ISD	Other Central City	38226	33441	87.482	4785
22	070903	ENNIS ISD	Other Central City	5737	5038	87.816	699
22	070908	MIDLOTHIAN ISD	Other Central City	6828	5943	87.039	885
22	070911	RED OAK ISD	Other Central City	5173	4406	85.173	767
22	070912	WAXAHACHIE ISD	Other Central City	6558	5800	88.442	758
22	126902	BURLESON ISD	Other Central City	9045	8214	90.813	831
22	126903	CLEBURNE ISD	Other Central City	6690	5956	89.028	734
22	161914	WACO ISD	Other Central City	15223	13492	88.629	1731
22			Other Central City	93480	82290	88.030	11190
22	050902	GATESVILLE ISD	Other Central City Suburb	2746	2308	84.050	438
22	050910	COPPERAS COVE ISD	Other Central City Suburb	7886	7082	89.805	804
22	070910	PALMER ISD	Other Central City Suburb	1124	956	85.053	168
22	070915	MAYPEARL ISD	Other Central City Suburb	1001	843	84.216	158
22	111901	GRANBURY ISD	Other Central City Suburb	6833	5916	86.580	917
22	126901	ALVARADO ISD	Other Central City Suburb	3308	2981	90.115	327
22	126904	GRANDVIEW ISD	Other Central City Suburb	1097	958	87.329	139
22	126905	JOSHUA ISD	Other Central City Suburb	4624	4167	90.117	457
22	126906	KEENE ISD	Other Central City Suburb	820	688	83.902	132
22	126907	RIO VISTA ISD	Other Central City Suburb	906	785	86.645	121
22	126908	VENUS ISD	Other Central City Suburb	1764	1504	85.261	260
22	161903	MIDWAY ISD	Other Central City Suburb	6404	5768	90.069	636
22	161906	LA VEGA ISD	Other Central City Suburb	2755	2492	90.454	263
22	161921	CONNALLY ISD	Other Central City Suburb	2622	2276	86.804	346
22	161922	ROBINSON ISD	Other Central City Suburb	2178	1909	87.649	269
22	175902	BLOOMING GROVE ISD	Other Central City Suburb	889	776	87.289	113
22	175903	CORSICANA ISD	Other Central City Suburb	5681	5069	89.227	612
22	213901	GLEN ROSE ISD	Other Central City Suburb	1681	1501	89.292	180
22			Other Central City Suburb	54319	47979	88.328	6340
22	018902	MERIDIAN ISD	Rural	525	461	87.810	64
22	018903	MORGAN ISD	Rural	118	83	70.339	35
22	018904	VALLEY MILLS ISD	Rural	592	505	85.304	87
22	018905	WALNUT SPRINGS ISD	Rural	212	189	89.151	23


					# SWOD	% SWOD	# SWD
SENATE	PEIMS	DISTRICT	DISTRICT	# TOTAL	STUDENTS WITHOUT	STUDENTS WITHOUT	STUDENTS WITH
DISTRICT	DISTRICT	NAME	CATEGORY	STUDENTS	DISABILITIES	DISABILITIES	DISABILITIES
22	018906	IREDELL ISD	Rural	132	107	81.061	25
22	018907	KOPPERL ISD	Rural	272	237	87.132	35
22	018908	CRANFILLS GAP ISD	Rural	97	84	86.598	13
22	050904	OGLESBY ISD	Rural	160	135	84.375	25
22	050909	JONESBORO ISD	Rural	150	134	89.333	16
22	070901	AVALON ISD	Rural	264	235	89.015	29
22	070907	ITALY ISD	Rural	609	548	89.984	61
22	070909	MILFORD ISD	Rural	228	199	87.281	29
22	072901	THREE WAY ISD	Rural	55	50	90.909	5
22	072904	BLUFF DALE ISD	Rural	90	*	*	*
22	073901	CHILTON ISD	Rural	426	369	86.620	57
22	073904	WESTPHALIA ISD	Rural	134	126	94.030	8
22	081905	WORTHAM ISD	Rural	478	421	88.075	57
22	097903	HICO ISD	Rural	717	642	89.540	75
22	109902	BYNUM ISD	Rural	248	212	85.484	36
22	109903	COVINGTON ISD	Rural	275	238	86.545	37
22	109905	HUBBARD ISD	Rural	457	401	87.746	56
22	109907	ITASCA ISD	Rural	693	574	82.828	119
22	109908	MALONE ISD	Rural	71	63	88.732	8
22	109910	MOUNT CALM ISD	Rural	122	107	87.705	15
22	109912	AQUILLA ISD	Rural	218	194	88.991	24
22	109914	PENELOPE ISD	Rural	173	145	83.815	28
22	111902	LIPAN ISD	Rural	313	282	90.096	31
22	161901	CRAWFORD ISD	Rural	627	560	89.314	67
22	161908	MART ISD	Rural	588	513	87.245	75
22	161912	RIESEL ISD	Rural	541	465	85.952	76
22	161923	BOSQUEVILLE ISD	Rural	485	427	88.041	58
22	161924	HALLSBURG ISD	Rural	103	89	86.408	14
22	161925	GHOLSON ISD	Rural	145	130	89.655	15
22	175904	DAWSON ISD	Rural	430	390	90.698	40
22	175905	FROST ISD	Rural	343	311	90.671	32
22	175907	KERENS ISD	Rural	668	586	87.725	82

Data Source: Public Education Information Management System \* = Masked due to small numbers

					# SWOD	% SWOD	# SWD
SENATE	PEIMS	DISTRICT	DISTRICT	# TOTAL	STUDENTS WITHOUT	STUDENTS WITHOUT	STUDENTS WITH
DISTRICT	DISTRICT	NAME	CATEGORY	STUDENTS	DISABILITIES	DISABILITIES	DISABILITIES
22	175910	MILDRED ISD	Rural	671	600	89.419	71
22	198901	BREMOND ISD	Rural	459	403	87.800	56
22			Rural	12889	11301	87.679	1588
22		Senate District Total		233624	206747	88.496	26877







% SWD
STUDENTS WITH
DISABILITIES
10.581
12.200
12.321
11.504

					# SWOD	% SWOD	# SWD	% SWD
SENATE	PEIMS	DISTRICT	DISTRICT	# TOTAL	STUDENTS WITHOUT	STUDENTS WITHOUT	STUDENTS WITH	STUDENTS WITH
DISTRICT	DISTRICT	NAME	CATEGORY	STUDENTS	DISABILITIES	DISABILITIES	DISABILITIES	DISABILITIES
21	013801	ST MARY'S ACADEMY CHARTER SCHO	Charters	299	270	90.301	29	9.699
21	015802	GEORGE GERVIN ACADEMY	Charters	574	519	90.418	55	9.582
21	015803	HIGGS CARTER KING GIFTED & TAL	Charters	495	467	94.343	28	5.657
21	015813	GUARDIAN ANGEL PERFORMANCE ART	Charters	7	7	100.000	0	0.000
21	015819	SHEKINAH RADIANCE ACADEMY	Charters	945	883	93.439	62	6.561
21	015825	LIGHTHOUSE CHARTER SCHOOL	Charters	127	112	88.189	15	11.811
21	240801	GATEWAY (STUDENT ALTERNATIVE P	Charters	318	227	71.384	91	28.616
21			Charters	2765	2485	89.873	280	10.127
21	007905	PLEASANTON ISD	Independent Town	3491	3130	89.659	361	10.341
21	013901	BEEVILLE ISD	Independent Town	3573	3230	90.400	343	9.600
21	205902	GREGORY-PORTLAND ISD	Independent Town	4341	3870	89.150	471	10.850
21	214903	ROMA ISD	Independent Town	6318	5899	93.368	419	6.632
21	232903	UVALDE CISD	Independent Town	4995	4504	90.170	491	9.830
21	247901	FLORESVILLE ISD	Independent Town	3680	3203	87.038	477	12.962
21	247903	LA VERNIA ISD	Independent Town	2830	2475	87.456	355	12.544
21			Independent Town	29228	26311	90.020	2917	9.980
21	015911	EAST CENTRAL ISD	Major Suburban	8802	7781	88.400	1021	11.600
21	015916	JUDSON ISD	Major Suburban	20625	18523	89.808	2102	10.192
21			Major Suburban	29427	26304	89.387	3123	10.613
21	015910	NORTH EAST ISD	Major Urban	62067	54915	88.477	7152	11.523
21			Major Urban	62067	54915	88.477	7152	11.523
21	007902	JOURDANTON ISD	Non-metropolitan Stable	1256	1129	89.889	127	10.112
21	007904	LYTLE ISD	Non-metropolitan Stable	1616	1496	92.574	120	7.426
21	007906	POTEET ISD	Non-metropolitan Stable	1744	1594	91.399	150	8.601
21	013905	SKIDMORE-TYNAN ISD	Non-metropolitan Stable	763	674	88.336	89	11.665
21	015906	RANDOLPH FIELD ISD	Non-metropolitan Stable	1161	1062	91.473	99	8.527
21	015909	SOMERSET ISD	Non-metropolitan Stable	3553	3220	90.628	333	9.372
21	066902	SAN DIEGO ISD	Non-metropolitan Stable	1372	1257	91.618	115	8.382
21	082902	DILLEY ISD	Non-metropolitan Stable	867	750	86.505	117	13.495
21	082903	PEARSALL ISD	Non-metropolitan Stable	2312	2093	90.528	219	9.472
21	089903	NIXON-SMILEY CISD	Non-metropolitan Stable	1001	909	90.809	92	9.191
21	124901	JIM HOGG COUNTY ISD	Non-metropolitan Stable	1101	1000	90.827	101	9.174

					# SWOD	% SWOD	# SWD	% SWD
SENATE	PEIMS	DISTRICT	DISTRICT	# TOTAL	STUDENTS WITHOUT	STUDENTS WITHOUT	STUDENTS WITH	STUDENTS WITH
DISTRICT	DISTRICT	NAME	CATEGORY	STUDENTS	DISABILITIES	DISABILITIES	DISABILITIES	DISABILITIES
21	125905	PREMONT ISD	Non-metropolitan Stable	710	621	87.465	89	12.535
21	128901	KARNES CITY ISD	Non-metropolitan Stable	943	836	88.653	107	11.347
21	149901	GEORGE WEST ISD	Non-metropolitan Stable	1119	989	88.382	130	11.618
21	163901	DEVINE ISD	Non-metropolitan Stable	1918	1715	89.416	203	10.584
21	205901	ARANSAS PASS ISD	Non-metropolitan Stable	2047	1760	85.979	287	14.021
21	205903	INGLESIDE ISD	Non-metropolitan Stable	2296	2063	89.852	233	10.148
21	205904	MATHIS ISD	Non-metropolitan Stable	1881	1683	89.474	198	10.526
21	205905	ODEM-EDROY ISD	Non-metropolitan Stable	1178	1060	89.983	118	10.017
21	205906	SINTON ISD	Non-metropolitan Stable	2132	1883	88.321	249	11.679
21	205907	TAFT ISD	Non-metropolitan Stable	1368	1159	84.722	209	15.278
21	247904	POTH ISD	Non-metropolitan Stable	821	732	89.160	89	10.840
21	254901	CRYSTAL CITY ISD	Non-metropolitan Stable	1983	1809	91.225	174	8.775
21			Non-metropolitan Stable	35142	31494	89.619	3648	10.381
21	094902	SCHERTZ-CIBOLO-U CITY ISD	Other Central City	10357	9288	89.678	1069	10.322
21	240903	UNITED ISD	Other Central City	38958	34938	89.681	4020	10.319
21			Other Central City	49315	44226	89.681	5089	10.319
21	064903	CARRIZO SPRINGS CISD	Other Central City Suburb	2388	2153	90.159	235	9.841
21	066903	FREER ISD	Other Central City Suburb	821	722	87.942	99	12.059
21	142901	COTULLA ISD	Other Central City Suburb	1220	1082	88.689	138	11.312
21	214901	RIO GRANDE CITY CISD	Other Central City Suburb	9907	8722	88.039	1185	11.961
21	240901	LAREDO ISD	Other Central City Suburb	25067	22568	90.031	2499	9.969
21	253901	ZAPATA COUNTY ISD	Other Central City Suburb	3646	3347	91.799	299	8.201
21			Other Central City Suburb	43049	38594	89.651	4455	10.349
21	007901	CHARLOTTE ISD	Rural	509	458	89.980	51	10.020
21	013902	PAWNEE ISD	Rural	139	131	94.245	8	5.755
21	013903	PETTUS ISD	Rural	415	354	85.301	61	14.699
21	066005	RAMIREZ CSD	Rural	44	*	*	*	*
21	066901	BENAVIDES ISD	Rural	453	418	92.274	35	7.726
21	128902	KENEDY ISD	Rural	703	610	86.771	93	13.229
21	128903	RUNGE ISD	Rural	313	284	90.735	29	9.265
21	128904	FALLS CITY ISD	Rural	330	295	89.394	35	10.606
21	149902	THREE RIVERS ISD	Rural	622	548	88.103	74	11.897

					# SWOD	% SWOD	# SWD	% SWD
SENATE	PEIMS	DISTRICT	DISTRICT	# TOTAL	STUDENTS WITHOUT	STUDENTS WITHOUT	STUDENTS WITH	STUDENTS WITH
DISTRICT	DISTRICT	NAME	CATEGORY	STUDENTS	DISABILITIES	DISABILITIES	DISABILITIES	DISABILITIES
21	162904	MCMULLEN COUNTY ISD	Rural	162	152	93.827	10	6.173
21	196903	REFUGIO ISD	Rural	738	639	86.585	99	13.415
21	214902	SAN ISIDRO ISD	Rural	276	236	85.507	40	14.493
21	240904	WEBB CISD	Rural	369	323	87.534	46	12.466
21	247906	STOCKDALE ISD	Rural	790	684	86.582	106	13.418
21	254902	LA PRYOR ISD	Rural	535	473	88.411	62	11.589
21			Rural	6398	5646	88.246	752	11.754
21		Senate District Total		257391	229975	89.349	27416	10.652

					# SWOD	% SWOD	# SWD	% SWD
SENATE	PEIMS	DISTRICT	DISTRICT	# TOTAL	STUDENTS WITHOUT	STUDENTS WITHOUT	STUDENTS WITH	STUDENTS WITH
DISTRICT	DISTRICT	NAME	CATEGORY	STUDENTS	DISABILITIES	DISABILITIES	DISABILITIES	DISABILITIES
8	057803	NORTH HILLS SCHOOL	Charters	1614	1549	95.973	65	4.027
8	057804	DALLAS CAN ACADEMY CHARTER	Charters	1824	1592	87.281	232	12.719
8	057808	UNIVERSAL ACADEMY	Charters	1301	1269	97.540	32	2.460
8	057828	WINFREE ACADEMY	Charters	1573	1573	100.000	0	0.000
8	057838	PEAK ACADEMY	Charters	898	878	97.773	20	2.227
8			Charters	7210	6861	95.160	349	4.841
8	043910	PLANO ISD	Major Suburban	53510	47494	88.757	6016	11.243
8	057903	CARROLLTON-FARMERS BRANCH ISD	Major Suburban	26383	23644	89.618	2739	10.382
8	057912	IRVING ISD	Major Suburban	32732	30099	91.956	2633	8.044
8	057916	RICHARDSON ISD	Major Suburban	34170	30151	88.238	4019	11.762
8	057922	COPPELL ISD	Major Suburban	9946	9157	92.067	789	7.933
8			Major Suburban	156741	140545	89.667	16196	10.333
8	057905	DALLAS ISD	Major Urban	157495	144931	92.023	12564	7.977
8			Major Urban	157495	144931	92.023	12564	7.977
8	043911	PRINCETON ISD	Non-metropolitan Stable	2674	2287	85.527	387	14.473
8			Non-metropolitan Stable	2674	2287	85.527	387	14.473
8	043905	FRISCO ISD	Other Central City	27410	25083	91.510	2327	8.490
8			Other Central City	27410	25083	91.510	2327	8.490
8	043901	ALLEN ISD	Other Central City Suburb	17101	15120	88.416	1981	11.584
8	043907	MCKINNEY ISD	Other Central City Suburb	22401	20298	90.612	2103	9.388
8	043912	PROSPER ISD	Other Central City Suburb	2671	2467	92.362	204	7.638
8	043914	WYLIE ISD	Other Central City Suburb	10740	9862	91.825	878	8.175
8	043919	LOVEJOY ISD	Other Central City Suburb	2500	2349	93.960	151	6.040
8			Other Central City Suburb	55413	50096	90.405	5317	9.595
8		Senate District Total		406943	369803	90.873	37140	9.127

					# SWOD	% SWOD	# SWD	% SWD
SENATE	PEIMS	DISTRICT	DISTRICT	# TOTAL	STUDENTS WITHOUT	STUDENTS WITHOUT	STUDENTS WITH	STUDENTS WITH
DISTRICT	DISTRICT	NAME	CATEGORY	STUDENTS	DISABILITIES	DISABILITIES	DISABILITIES	DISABILITIES
7	101802	SER-NINOS CHARTER SCHOOL	Charters	587	. 556	94.719	31	5.281
7	101803	WEST HOUSTON CHARTER SCHOOL	Charters	245	222	90.612	23	9.388
7	101811	HARRIS COUNTY JUVENILE JUSTICE	Charters	678	583	85.988	95	14.012
7	101819	AMIGOS POR VIDA-FRIENDS FOR LI	Charters	432	406	93.981	26	6.019
7	101822	JAMIE'S HOUSE CHARTER SCHOOL	Charters	83	45	54.217	38	45.783
7	101838	SOUTHWEST SCHOOL	Charters	1788	1668	93.289	120	6.711
7	101842	COMQUEST ACADEMY	Charters	88	*	*	*	*
7			Charters	3901	3564	91.361	337	8.639
7	237904	WALLER ISD	Independent Town	5119	4737	92.538	382	7.462
7			Independent Town	5119	4737	92.538	382	7.462
7	101902	ALDINE ISD	Major Suburban	60043	55111	91.786	4932	8.214
7	101907	CYPRESS-FAIRBANKS ISD	Major Suburban	96792	89158	92.113	7634	7.887
7	101913	HUMBLE ISD	Major Suburban	32890	29854	90.769	3036	9.231
7	101914	KATY ISD	Major Suburban	54049	49439	91.471	4610	8.529
7	101915	KLEIN ISD	Major Suburban	42909	39603	92.295	3306	7.705
7	101919	SPRING ISD	Major Suburban	33206	29753	89.601	3453	10.399
7	101920	SPRING BRANCH ISD	Major Suburban	31999	28570	89.284	3429	10.716
7	101921	TOMBALL ISD	Major Suburban	9382	8690	92.624	692	7.376
7			Major Suburban	361270	330178	91.394	31092	8.606
7	101912	HOUSTON ISD	Major Urban	199329	181176	90.893	18153	9.107
7			Major Urban	199329	181176	90.893	18153	9.107
7		Senate District Total		569619	519655	91.229	49964	8.772


					# SWOD	% SWOD	# SWD	% SWD
SENATE	PEIMS	DISTRICT	DISTRICT	# TOTAL	FUDENTS WITHOU	FUDENTS WITHOU	STUDENTS WITH	STUDENTS WITH
DISTRICT	DISTRICT	NAME	CATEGORY	STUDENTS	DISABILITIES	DISABILITIES	DISABILITIES	DISABILITIES
5	021803	BRAZOS SCHOOL FOR INQUIRY & CR	Charters	468	446	95.299	22	4.701
5	236801	RAVEN SCHOOL	Charters	170	130	76.471	40	23.529
5			Charters	638	576	90.282	62	9.718
5	166901	CAMERON ISD	Independent Town	1567	1376	87.811	191	12.189
5	166904	ROCKDALE ISD	Independent Town	1845	1621	87.859	224	12.141
5	236902	HUNTSVILLE ISD	Independent Town	6162	5485	89.013	677	10.987
5			Independent Town	9574	8482	88.594	1092	11.406
5	246909	ROUND ROCK ISD	Major Suburban	40459	37228	92.014	3231	7.986
5	246913	LEANDER ISD	Major Suburban	26546	23906	90.055	2640	9.945
5			Major Suburban	67005	61134	91.238	5871	8.762
5	011902	ELGIN ISD	Non-metropolitan Fast Gro	3708	3315	89.401	393	10.599
5	014905	HOLLAND ISD	Non-metropolitan Fast Gro	575	519	90.261	56	9.739
5	198906	MUMFORD ISD	Non-metropolitan Fast Gro	521	458	87.908	63	12.092
5			Non-metropolitan Fast Gro	4804	4292	89.342	512	10.658
5	001903	ELKHART ISD	Non-metropolitan Stable	1376	1208	87.791	168	12.209
5	014907	ROGERS ISD	Non-metropolitan Stable	838	742	88.544	96	11.456
5	073905	ROSEBUD-LOTT ISD	Non-metropolitan Stable	785	649	82.675	136	17.325
5	081902	FAIRFIELD ISD	Non-metropolitan Stable	1821	1591	87.370	230	12.630
5	081904	TEAGUE ISD	Non-metropolitan Stable	1208	1083	89.652	125	10.348
5	093904	NAVASOTA ISD	Non-metropolitan Stable	2935	2706	92.198	229	7.802
5	113901	CROCKETT ISD	Non-metropolitan Stable	1485	1341	90.303	144	9.697
5	144901	GIDDINGS ISD	Non-metropolitan Stable	1860	1699	91.344	161	8.656
5	144902	LEXINGTON ISD	Non-metropolitan Stable	984	893	90.752	91	9.248
5	145901	BUFFALO ISD	Non-metropolitan Stable	793	700	88.272	93	11.728
5	145902	CENTERVILLE ISD	Non-metropolitan Stable	725	629	86.759	96	13.241
5	147902	GROESBECK ISD	Non-metropolitan Stable	1497	1290	86.172	207	13.828
5	147903	MEXIA ISD	Non-metropolitan Stable	2203	1837	83.386	366	16.614
5	154901	MADISONVILLE CISD	Non-metropolitan Stable	2243	2014	89.790	229	10.210
5	161918	AXTELL ISD	Non-metropolitan Stable	782	591	75.575	191	24.425
5	228903	TRINITY ISD	Non-metropolitan Stable	1169	1014	86.741	155	13.259
5	236901	NEW WAVERLY ISD	Non-metropolitan Stable	874	786	89.931	88	10.069
5	246902	FLORENCE ISD	Non-metropolitan Stable	1066	943	88.462	123	11.539

					# SWOD	% SWOD	# SWD	% SWD
SENATE	PEIMS	DISTRICT	DISTRICT	# TOTAL	FUDENTS WITHOU	IUDENTS WITHOU	STUDENTS WITH	STUDENTS WITH
DISTRICT	DISTRICT	NAME	CATEGORY	STUDENTS	DISABILITIES	DISABILITIES	DISABILITIES	DISABILITIES
5			Non-metropolitan Stable	24644	21716	88.119	2928	11.881
5	021902	BRYAN ISD	Other Central City	14809	13660	92.241	1149	7.759
5	246904	GEORGETOWN ISD	Other Central City	9936	9131	91.898	805	8.102
5			Other Central City	24745	22791	92.103	1954	7.897
5	021901	COLLEGE STATION ISD	Other Central City Suburb	9204	8412	91.395	792	8.605
5	026901	CALDWELL ISD	Other Central City Suburb	1884	1635	86.783	249	13.217
5	027903	BURNET CISD	Other Central City Suburb	3357	. 2944	87.697	413	12.303
5	198903	FRANKLIN ISD	Other Central City Suburb	1023	921	90.029	102	9.971
5	198905	HEARNE ISD	Other Central City Suburb	1102	944	85.662	158	14.338
5	246906	HUTTO ISD	Other Central City Suburb	4349	3984	91.607	365	8.393
5	246908	LIBERTY HILL ISD	Other Central City Suburb	2369	2121	89.531	248	10.469
5	246911	TAYLOR ISD	Other Central City Suburb	3147	2820	89.609	327	10.391
5			Other Central City Suburb	27537	24725	89.788	2812	10.212
5	014902	BARTLETT ISD	Rural	397	362	91.184	35	8.816
5	026902	SOMERVILLE ISD	Rural	512	443	86.523	69	13.477
5	026903	SNOOK ISD	Rural	504	. 447	88.690	57	11.310
5	081905	WORTHAM ISD	Rural	478	421	88.075	57	11.925
5	081906	DEW ISD	Rural	160	152	95.000	8	5.000
5	093901	ANDERSON-SHIRO CISD	Rural	621	568	91.465	53	8.535
5	093903	IOLA ISD	Rural	508	455	89.567	53	10.433
5	093905	RICHARDS ISD	Rural	120	104	86.667	16	13.333
5	109905	HUBBARD ISD	Rural	457	401	87.746	56	12.254
5	109910	MOUNT CALM ISD	Rural	122	107	87.705	15	12.295
5	113902	GRAPELAND ISD	Rural	518	455	87.838	63	12.162
5	113903	LOVELADY ISD	Rural	578	527	91.176	51	8.824
5	113905	LATEXO ISD	Rural	466	410	87.983	56	12.017
5	113906	KENNARD ISD	Rural	338	292	86.391	46	13.610
5	144903	DIME BOX ISD	Rural	160	131	81.875	29	18.125
5	145906	NORMANGEE ISD	Rural	536	484	90.299	52	9.702
5	145907	OAKWOOD ISD	Rural	238	201	84.454	37	15.546
5	145911	LEON ISD	Rural	728	647	88.874	81	11.126
5	147901	COOLIDGE ISD	Rural	299	255	85.284	44	14.716

					# SWOD	% SWOD	# SWD	% SWD
SENATE	PEIMS	DISTRICT	DISTRICT	# TOTAL	FUDENTS WITHOU	UDENTS WITHOU	STUDENTS WITH	STUDENTS WITH
DISTRICT	DISTRICT	NAME	CATEGORY	STUDENTS	DISABILITIES	DISABILITIES	DISABILITIES	DISABILITIES
5	154903	NORTH ZULCH ISD	Rural	340	311	91.471	29	8.529
5	161908	MART ISD	Rural	588	513	87.245	75	12.755
5	166902	GAUSE ISD	Rural	152	129	84.868	23	15.132
5	166903	MILANO ISD	Rural	434	357	82.258	77	17.742
5	166905	THORNDALE ISD	Rural	567	485	85.538	82	14.462
5	166907	BUCKHOLTS ISD	Rural	200	170	85.000	30	15.000
5	198901	BREMOND ISD	Rural	459	403	87.800	56	12.200
5	198902	CALVERT ISD	Rural	213	180	84.507	33	15.493
5	228901	GROVETON ISD	Rural	686	606	88.338	80	11.662
5	228904	CENTERVILLE ISD	Rural	161	145	90.062	16	9.938
5	228905	APPLE SPRINGS ISD	Rural	207	172	83.092	35	16.908
5	246905	GRANGER ISD	Rural	472	414	87.712	58	12.288
5	246907	JARRELL ISD	Rural	843	762	90.391	81	9.609
5	246912	THRALL ISD	Rural	627	559	89.155	68	10.845
5	246914	COUPLAND ISD	Rural	131	122	93.130	9	6.870
5			Rural	13820	12190	88.205	1630	11.795
5		Senate District Total		172767	155906	90.241	16861	9.759

					# SWOD	% SWOD	# SWD
SENATE	PEIMS	DISTRICT	DISTRICT	# TOTAL	STUDENTS WITHOUT	STUDENTS WITHOUT	STUDENTS WITH
DISTRICT	DISTRICT	NAME	CATEGORY	STUDENTS	DISABILITIES	DISABILITIES	DISABILITIES
4	123801	ACADEMY OF BEAUMONT	Charters	321	304	94.704	17
4	123804	RICHARD MILBURN ACADEMY (BEAUM	Charters	201	182	90.547	19
4	123805	EHRHART SCHOOL	Charters	186	173	93.011	13
4			Charters	708	659	93.079	49
4	036902	BARBERS HILL ISD	Independent Town	3707	3433	92.609	274
4	146902	DAYTON ISD	Independent Town	4896	4439	90.666	457
4	181908	LITTLE CYPRESS-MAURICEVILLE CI	Independent Town	3717	3181	85.580	536
4			Independent Town	12320	11053	89.716	1267
4	101906	CROSBY ISD	Major Suburban	4882	4396	90.045	486
4	101911	GOOSE CREEK CISD	Major Suburban	20335	18246	89.727	2089
4	101913	HUMBLE ISD	Major Suburban	32890	29854	90.769	3036
4			Major Suburban	58107	52496	90.344	5611
4	036901	ANAHUAC ISD	Non-metropolitan Stable	1423	1266	88.967	157
4	036903	EAST CHAMBERS ISD	Non-metropolitan Stable	1258	1101	87.520	157
4	101925	HUFFMAN ISD	Non-metropolitan Stable	3091	2818	91.168	273
4	146904	HARDIN ISD	Non-metropolitan Stable	1246	1139	91.413	107
4	146906	LIBERTY ISD	Non-metropolitan Stable	2289	2115	92.398	174
4	146907	TARKINGTON ISD	Non-metropolitan Stable	1994	1835	92.026	159
4	181901	BRIDGE CITY ISD	Non-metropolitan Stable	2485	2206	88.773	279
4	181906	WEST ORANGE-COVE CISD	Non-metropolitan Stable	2696	2303	85.423	393
4			Non-metropolitan Stable	16482	14783	89.692	1699
4	123910	BEAUMONT ISD	Other Central City	19269	17501	90.825	1768
4	170902	CONROE ISD	Other Central City	46495	42155	90.666	4340
4			Other Central City	65764	59656	90.712	6108
4	100905	HARDIN-JEFFERSON ISD	Other Central City Suburb	2053	1814	88.358	239
4	123905	NEDERLAND ISD	Other Central City Suburb	5098	4444	87.171	654
4	123907	PORT ARTHUR ISD	Other Central City Suburb	9229	8365	90.638	864
4	123908	PORT NECHES-GROVES ISD	Other Central City Suburb	4635	4128	89.061	507
4	123914	HAMSHIRE-FANNETT ISD	Other Central City Suburb	1748	1571	89.874	177
4	146901	CLEVELAND ISD	Other Central City Suburb	3535	3185	90.099	350
4	170903	MONTGOMERY ISD	Other Central City Suburb	6093	5482	89.972	611
4	170906	MAGNOLIA ISD	Other Central City Suburb	11046	9602	86.927	1444

					# SWOD	% SWOD	# SWD
SENATE	PEIMS	DISTRICT	DISTRICT	# TOTAL	STUDENTS WITHOUT	STUDENTS WITHOUT	STUDENTS WITH
DISTRICT	DISTRICT	NAME	CATEGORY	STUDENTS	DISABILITIES	DISABILITIES	DISABILITIES
4	170907	SPLENDORA ISD	Other Central City Suburb	3377	3099	91.768	278
4	170908	NEW CANEY ISD	Other Central City Suburb	8671	7719	89.021	952
4	181905	ORANGEFIELD ISD	Other Central City Suburb	1670	1481	88.683	189
4	181907	VIDOR ISD	Other Central City Suburb	4863	3998	82.213	865
4			Other Central City Suburb	62018	54888	88.503	7130
4	146903	DEVERS ISD	Rural	138	131	94.928	7
4	146905	HULL-DAISETTA ISD	Rural	556	494	88.849	62
4			Rural	694	625	90.058	69
4		Senate District Total		216093	194160	89.850	21933



% SWD						
STUDENTS WITH						
DISABILITIES						
8.232						
10.979						
11.317						
17.787						
11.497						
5.073						
11.151						
9.942						
10.150						

				# SWOD	% SWOD	# SWD	% SWD
SENATE	PEIMS	DISTRICT	# TOTAL	STUDENTS WITHOUT	STUDENTS WITHOUT	STUDENTS WITH	STUDENTS WITH
DISTRICT	DISTRICT	NAME	STUDENTS	DISABILITIES	DISABILITIES	DISABILITIES	DISABILITIES
26	015801	POR VIDA ACADEMY	371	298	80.323	73	19.677
26	015806	SCHOOL OF EXCELLENCE IN EDUCAT	2658	2391	89.955	267	10.045
26	015807	SOUTHWEST PREPARATORY SCHOOL	955	831	87.016	124	12.984
26	015808	JOHN H WOOD JR CHARTER SCHOOL	257	126	49.027	131	50.973
26	015809	BEXAR COUNTY ACADEMY	504	478	94.841	26	5.159
26	015811	LA ESCUELA DE LAS AMERICAS	149	142	95.302	7	4.698
26	015812	GEORGE I SANCHEZ CHARTER HS SA	118	94	79.661	24	20.339
26	015814	POSITIVE SOLUTIONS CHARTER SCH	161	145	90.062	16	9.938
26	015815	RADIANCE ACADEMY OF LEARNING	632	574	90.823	58	9.177
26	015816	ACADEMY OF CAREERS AND TECHNOL	137	137	100.000	0	0.000
26	015820	SAN ANTONIO SCHOOL FOR INQUIRY	269	231	85.874	38	14.126
26	015823	SAN ANTONIO TECHNOLOGY ACADEM	89	75	84.270	14	15.730
26	015824	SAN ANTONIO PREPARATORY ACADEM	279	259	92.832	20	7.169
26	015826	KIPP ASPIRE ACADEMY	353	322	91.218	31	8.782
26	015905	EDGEWOOD ISD	11782	10316	87.557	1466	12.443
26	015907	SAN ANTONIO ISD	54749	48122	87.896	6627	12.104
26	015910	NORTH EAST ISD	62067	54915	88.477	7152	11.523
26	015912	SOUTHWEST ISD	10982	9711	88.427	1271	11.574
26	015914	FT SAM HOUSTON ISD	1424	1258	88.343	166	11.657
26	015915	NORTHSIDE ISD	86101	75288	87.441	10813	12.559
26		Senate District Total	236695	208104	87.921	28591	12.079

Data Source: Public Education Information Management System

\* = Masked due to small numbers

				# SWOD	% SWOD	# SWD	% SWD
SENATE	PEIMS	DISTRICT	# TOTAL	STUDENTS WITHOUT	STUDENTS WITHOUT	STUDENTS WITH	STUDENTS WITH
DISTRICT	DISTRICT	NAME	STUDENTS	DISABILITIES	DISABILITIES	DISABILITIES	DISABILITIES
23	057802	PEGASUS SCHOOL OF LIBERAL ARTS	318	282	88.679	36	11.321
23	057804	DALLAS CAN ACADEMY CHARTER	1824	1592	87.281	232	12.719
23	057805	DALLAS COMMUNITY CHARTER SCHOO	177	168	94.915	9	5.085
23	057806	EAGLE ADVANTAGE SCHOOLS	1448	1355	93.577	93	6.423
23	057807	LIFE SCHOOL	2829	2553	90.244	276	9.756
23	057809	NOVA ACADEMY	156	*	*	*	,
23	057810	ACADEMY OF DALLAS	510	488	95.686	22	4.314
23	057811	CHILDREN FIRST ACADEMY OF DALL	294	283	96.259	11	3.742
23	057813	TRINITY BASIN PREPARATORY	526	506	96.198	20	3.802
23	057814	DALLAS COUNTY JUVENILE JUSTICE	656	561	85.518	95	14.482
23	057815	FAITH FAMILY ACADEMY OF OAK CL	1231	1145	93.014	86	6.986
23	057816	AW BROWN-FELLOWSHIP CHARTER SC	1054	1054	100.000	0	0.000
23	057817	FOCUS LEARNING ACADEMY	325	250	76.923	75	23.077
23	057818	I AM THAT I AM ACADEMY	61	61	100.000	0	0.000
23	057821	SCHOOL OF LIBERAL ARTS AND SCI	637	616	96.703	21	3.297
23	057825	HONORS ACADEMY	825	719	87.152	106	12.849
23	057827	NOVA ACADEMY (SOUTHEAST)	282	268	95.035	14	4.965
23	057830	INSPIRED VISION ACADEMY	657	638	97.108	19	2.892
23	057831	GATEWAY CHARTER ACADEMY	637	574	90.110	63	9.890
23	057835	GOLDEN RULE CHARTER SCHOOL	600	547	91.167	53	8.833
23	057836	ST ANTHONY SCHOOL	221	221	100.000	0	0.000
23	057837	KIPP TRUTH ACADEMY	197	175	88.832	22	11.168
23	057904	CEDAR HILL ISD	7856	7099	90.364	757	9.636
23	057905	DALLAS ISD	157495	144931	92.023	12564	7.977
23	057906	DESOTO ISD	8885	7919	89.128	966	10.872
23	057907	DUNCANVILLE ISD	12451	11120	89.310	1331	10.690
23	057910	GRAND PRAIRIE ISD	25308	22590	89.260	2718	10.740
23	057912	IRVING ISD	32732	30099	91.956	2633	8.044
23	057913	LANCASTER ISD	6238	5678	91.023	560	8.97
23	070801	WAXAHACHIE FAITH FAMILY ACADEM	249	227	91.165	22	8.83
23		Senate District Total	266679	243873	91.448	22806	8.552

				# SWOD	% SWOD	# SWD	% SWD
SENATE	PEIMS	DISTRICT	# TOTAL	STUDENTS WITHOUT	STUDENTS WITHOUT	STUDENTS WITH	STUDENTS WITH
DISTRICT	DISTRICT	NAME	STUDENTS	DISABILITIES	DISABILITIES	DISABILITIES	DISABILITIES
22	014906	KILLEEN ISD	38226	33441	87.482	4785	12.518
22	014910	TROY ISD	1284	1104	85.981	180	14.019
22	018901	CLIFTON ISD	1178	1037	88.031	141	11.969
22	018902	MERIDIAN ISD	525	461	87.810	64	12.191
22	018903	MORGAN ISD	118	83	70.339	35	29.661
22	018904	VALLEY MILLS ISD	592	505	85.304	87	14.696
22	018905	WALNUT SPRINGS ISD	212	189	89.151	23	10.849
22	018906	IREDELL ISD	132	107	81.061	25	18.939
22	018907	KOPPERL ISD	272	237	87.132	35	12.868
22	018908	CRANFILLS GAP ISD	97	84	86.598	13	13.402
22	050901	EVANT ISD	298	266	89.262	32	10.738
22	050902	GATESVILLE ISD	2746	2308	84.050	438	15.951
22	050904	OGLESBY ISD	160	135	84.375	25	15.625
22	050909	JONESBORO ISD	150	134	89.333	16	10.667
22	050910	COPPERAS COVE ISD	7886	7082	89.805	804	10.195
22	057807	LIFE SCHOOL	2829	2553	90.244	276	9.756
22	070901	AVALON ISD	264	235	89.015	29	10.985
22	070903	ENNIS ISD	5737	5038	87.816	699	12.184
22	070905	FERRIS ISD	2371	2075	87.516	296	12.484
22	070907	ITALY ISD	609	548	89.984	61	10.016
22	070908	MIDLOTHIAN ISD	6828	5943	87.039	885	12.961
22	070909	MILFORD ISD	228	199	87.281	29	12.719
22	070910	PALMER ISD	1124	956	85.053	168	14.947
22	070911	RED OAK ISD	5173	4406	85.173	767	14.827
22	070912	WAXAHACHIE ISD	6558	5800	88.442	758	11.558
22	070915	MAYPEARL ISD	1001	843	84.216	158	15.784
22	072901	THREE WAY ISD	55	50	90.909	5	9.091
22	072904	BLUFF DALE ISD	90	*	*	*	*
22	073901	CHILTON ISD	426	369	86.620	57	13.380
22	073903	MARLIN ISD	1171	962	82.152	209	17.848
22	073904	WESTPHALIA ISD	134	126	94.030	8	5.970
22	073905	ROSEBUD-LOTT ISD	785	649	82.675	136	17.325

Data Source: Public Education Information Management System

\* = Masked due to small numbers

				# SWOD	% SWOD	# SWD	% SWD
SENATE	PEIMS	DISTRICT	# TOTAL	STUDENTS WITHOUT	STUDENTS WITHOUT	STUDENTS WITH	STUDENTS WITH
DISTRICT	DISTRICT	NAME	STUDENTS	DISABILITIES	DISABILITIES	DISABILITIES	DISABILITIES
22	081902	FAIRFIELD ISD	1821	1591	87.370	230	12.630
22	081905	WORTHAM ISD	478	421	88.075	57	11.925
22	097903	HICO ISD	717	642	89.540	75	10.460
22	109901	ABBOTT ISD	304	269	88.487	35	11.513
22	109902	BYNUM ISD	248	212	85.484	36	14.516
22	109903	COVINGTON ISD	275	238	86.545	37	13.455
22	109904	HILLSBORO ISD	1858	1650	88.805	208	11.195
22	109905	HUBBARD ISD	457	401	87.746	56	12.254
22	109907	ITASCA ISD	693	574	82.828	119	17.172
22	109908	MALONE ISD	71	63	88.732	8	11.268
22	109910	MOUNT CALM ISD	122	107	87.705	15	12.295
22	109911	WHITNEY ISD	1622	1454	89.642	168	10.358
22	109912	AQUILLA ISD	218	194	88.991	24	11.009
22	109913	BLUM ISD	343	300	87.464	43	12.536
22	109914	PENELOPE ISD	173	145	83.815	28	16.185
22	111901	GRANBURY ISD	6833	5916	86.580	917	13.420
22	111902	LIPAN ISD	313	282	90.096	31	9.904
22	111903	TOLAR ISD	613	541	88.254	72	11.746
22	126901	ALVARADO ISD	3308	2981	90.115	327	9.885
22	126902	BURLESON ISD	9045	8214	90.813	831	9.187
22	126903	CLEBURNE ISD	6690	5956	89.028	734	10.972
22	126904	GRANDVIEW ISD	1097	958	87.329	139	12.671
22	126905	JOSHUA ISD	4624	4167	90.117	457	9.883
22	126906	KEENE ISD	820	688	83.902	132	16.098
22	126907	RIO VISTA ISD	906	785	86.645	121	13.355
22	126908	VENUS ISD	1764	1504	85.261	260	14.739
22	126911	GODLEY ISD	1506	1294	85.923	212	14.077
22	161801	WACO CHARTER SCHOOL	158	150	94.937	8	5.063
22	161802	AUDRE AND BERNARD RAPOPORT ACA	249	235	94.378	14	5.623
22	161901	CRAWFORD ISD	627	560	89.314	67	10.686
22	161903	MIDWAY ISD	6404	5768	90.069	636	9.931
22	161906	LA VEGA ISD	2755	2492	90.454	263	9.546

Data Source: Public Education Information Management System

\* = Masked due to small numbers

				# SWOD	% SWOD	# SWD	% SWD
SENATE	PEIMS	DISTRICT	# TOTAL	STUDENTS WITHOUT	STUDENTS WITHOUT	STUDENTS WITH	STUDENTS WITH
DISTRICT	DISTRICT	NAME	STUDENTS	DISABILITIES	DISABILITIES	DISABILITIES	DISABILITIES
22	161907	LORENA ISD	1596	1358	85.088	238	14.912
22	161908	MART ISD	588	513	87.245	75	12.755
22	161909	MCGREGOR ISD	1249	1105	88.471	144	11.529
22	161910	MOODY ISD	768	655	85.286	113	14.714
22	161912	RIESEL ISD	541	465	85.952	76	14.048
22	161914	WACO ISD	15223	13492	88.629	1731	11.371
22	161916	WEST ISD	1520	1290	84.868	230	15.132
22	161918	AXTELL ISD	782	591	75.575	191	24.425
22	161919	BRUCEVILLE-EDDY ISD	921	747	81.107	174	18.893
22	161920	CHINA SPRING ISD	2137	1879	87.927	258	12.073
22	161921	CONNALLY ISD	2622	2276	86.804	346	13.196
22	161922	ROBINSON ISD	2178	1909	87.649	269	12.351
22	161923	BOSQUEVILLE ISD	485	427	88.041	58	11.959
22	161924	HALLSBURG ISD	103	89	86.408	14	13.592
22	161925	GHOLSON ISD	145	130	89.655	15	10.345
22	161926	MCLENNAN CO ST JUVENILE CORREC	177	146	82.486	31	17.514
22	161927	MCLENNAN CO ST JUVENILE CORREC	311	178	57.235	133	42.765
22	175902	BLOOMING GROVE ISD	889	776	87.289	113	12.711
22	175903	CORSICANA ISD	5681	5069	89.227	612	10.773
22	175904	DAWSON ISD	430	390	90.698	40	9.302
22	175905	FROST ISD	343	311	90.671	32	9.329
22	175907	KERENS ISD	668	586	87.725	82	12.275
22	175909	CORSICANA RESIDENTIAL TREATMEN	143	28	19.580	115	80.420
22	175910	MILDRED ISD	671	600	89.419	71	10.581
22	175911	RICE ISD	770	689	89.481	81	10.520
22	198901	BREMOND ISD	459	403	87.800	56	12.200
22	213801	BRAZOS RIVER CHARTER SCHOOL	148	124	83.784	24	16.216
22	213901	GLEN ROSE ISD	1681	1501	89.292	180	10.708
22	220908	MANSFIELD ISD	29691	26975	90.852	2716	9.148
22	220912	CROWLEY ISD	14964	13634	91.112	1330	8.888
22		Senate District Total	234255	207099	88.408	27156	11.593

				# SWOD	% SWOD	# SWD	% SWD
SENATE	PEIMS	DISTRICT	# TOTAL	STUDENTS WITHOUT	STUDENTS WITHOUT	STUDENTS WITH	STUDENTS WITH
DISTRICT	DISTRICT	NAME	STUDENTS	DISABILITIES	DISABILITIES	DISABILITIES	DISABILITIES
21	007901	CHARLOTTE ISD	509	458	89.980	51	10.020
21	007902	JOURDANTON ISD	1256	1129	89.889	127	10.112
21	007904	LYTLE ISD	1616	1496	92.574	120	7.426
21	007905	PLEASANTON ISD	3491	3130	89.659	361	10.341
21	007906	POTEET ISD	1744	1594	91.399	150	8.601
21	013801	ST MARY'S ACADEMY CHARTER SCHO	299	270	90.301	29	9.699
21	013901	BEEVILLE ISD	3573	3230	90.400	343	9.600
21	013902	PAWNEE ISD	139	131	94.245	8	5.755
21	013903	PETTUS ISD	415	354	85.301	61	14.699
21	013905	SKIDMORE-TYNAN ISD	763	674	88.336	89	11.665
21	015802	GEORGE GERVIN ACADEMY	574	519	90.418	55	9.582
21	015803	HIGGS CARTER KING GIFTED & TAL	495	467	94.343	28	5.657
21	015813	GUARDIAN ANGEL PERFORMANCE ART	7	7	100.000	0	0.000
21	015819	SHEKINAH RADIANCE ACADEMY	945	883	93.439	62	6.561
21	015825	LIGHTHOUSE CHARTER SCHOOL	127	112	88.189	15	11.811
21	015906	RANDOLPH FIELD ISD	1161	1062	91.473	99	8.527
21	015909	SOMERSET ISD	3553	3220	90.628	333	9.372
21	015910	NORTH EAST ISD	62067	54915	88.477	7152	11.523
21	015911	EAST CENTRAL ISD	8802	7781	88.400	1021	11.600
21	015916	JUDSON ISD	20625	18523	89.808	2102	10.192
21	064903	CARRIZO SPRINGS CISD	2388	2153	90.159	235	9.841
21	066005	RAMIREZ CSD	44	*	*	*	*
21	066901	BENAVIDES ISD	453	418	92.274	35	7.726
21	066902	SAN DIEGO ISD	1372	1257	91.618	115	8.382
21	066903	FREER ISD	821	722	87.942	99	12.059
21	082902	DILLEY ISD	867	750	86.505	117	13.495
21	082903	PEARSALL ISD	2312	2093	90.528	219	9.472
21	089903	NIXON-SMILEY CISD	1001	909	90.809	92	9.191
21	094902	SCHERTZ-CIBOLO-U CITY ISD	10357	9288	89.678	1069	10.322
21	124901	JIM HOGG COUNTY ISD	1101	1000	90.827	101	9.174
21	125905	PREMONT ISD	710	621	87.465	89	12.535
21	128901	KARNES CITY ISD	943	836	88.653	107	11.347

TEA | Division of IDEA Coordination August 2008

				# SWOD	% SWOD	# SWD	% SWD
SENATE	PEIMS	DISTRICT	# TOTAL	STUDENTS WITHOUT	STUDENTS WITHOUT	STUDENTS WITH	STUDENTS WITH
DISTRICT	DISTRICT	NAME	STUDENTS	DISABILITIES	DISABILITIES	DISABILITIES	DISABILITIES
21	128902	KENEDY ISD	703	610	86.771	93	13.229
21	128903	RUNGE ISD	313	284	90.735	29	9.265
21	128904	FALLS CITY ISD	330	295	89.394	35	10.606
21	142901	COTULLA ISD	1220	1082	88.689	138	11.312
21	149901	GEORGE WEST ISD	1119	989	88.382	130	11.618
21	149902	THREE RIVERS ISD	622	548	88.103	74	11.897
21	162904	MCMULLEN COUNTY ISD	162	152	93.827	10	6.173
21	163901	DEVINE ISD	1918	1715	89.416	203	10.584
21	196903	REFUGIO ISD	738	639	86.585	99	13.415
21	205901	ARANSAS PASS ISD	2047	1760	85.979	287	14.021
21	205902	GREGORY-PORTLAND ISD	4341	3870	89.150	471	10.850
21	205903	INGLESIDE ISD	2296	2063	89.852	233	10.148
21	205904	MATHIS ISD	1881	1683	89.474	198	10.526
21	205905	ODEM-EDROY ISD	1178	1060	89.983	118	10.017
21	205906	SINTON ISD	2132	1883	88.321	249	11.679
21	205907	TAFT ISD	1368	1159	84.722	209	15.278
21	214901	RIO GRANDE CITY CISD	9907	8722	88.039	1185	11.961
21	214902	SAN ISIDRO ISD	276	236	85.507	40	14.493
21	214903	ROMA ISD	6318	5899	93.368	419	6.632
21	232903	UVALDE CISD	4995	4504	90.170	491	9.830
21	240801	GATEWAY (STUDENT ALTERNATIVE P	318	227	71.384	91	28.616
21	240901	LAREDO ISD	25067	22568	90.031	2499	9.969
21	240903	UNITED ISD	38958	34938	89.681	4020	10.319
21	240904	WEBB CISD	369	323	87.534	46	12.466
21	247901	FLORESVILLE ISD	3680	3203	87.038	477	12.962
21	247903	LA VERNIA ISD	2830	2475	87.456	355	12.544
21	247904	POTH ISD	821	732	89.160	89	10.840
21	247906	STOCKDALE ISD	790	684	86.582	106	13.418
21	253901	ZAPATA COUNTY ISD	3646	3347	91.799	299	8.201
21	254901	CRYSTAL CITY ISD	1983	1809	91.225	174	8.775
21	254902	LA PRYOR ISD	535	473	88.411	62	11.589
21		Senate District Total	257391	229975	89.349	27416	10.652

Data Source: Public Education Information Management System \* = Masked due to small numbers TEA | Division of IDEA Coordination August 2008

				# SWOD	% SWOD	# SWD	% SWD
SENATE	PEIMS	DISTRICT	# TOTAL	STUDENTS WITHOUT	STUDENTS WITHOUT	STUDENTS WITH	STUDENTS WITH
DISTRICT	DISTRICT	NAME	STUDENTS	DISABILITIES	DISABILITIES	DISABILITIES	DISABILITIES
8	043901	ALLEN ISD	17101	15120	88.416	1981	11.584
8	043905	FRISCO ISD	27410	25083	91.510	2327	8.490
8	043907	MCKINNEY ISD	22401	20298	90.612	2103	9.388
8	043910	PLANO ISD	53510	47494	88.757	6016	11.243
8	043911	PRINCETON ISD	2674	2287	85.527	387	14.473
8	043912	PROSPER ISD	2671	2467	92.362	204	7.638
8	043914	WYLIE ISD	10740	9862	91.825	878	8.175
8	043919	LOVEJOY ISD	2500	2349	93.960	151	6.040
8	057803	NORTH HILLS SCHOOL	1614	1549	95.973	65	4.027
8	057804	DALLAS CAN ACADEMY CHARTER	1824	1592	87.281	232	12.719
8	057808	UNIVERSAL ACADEMY	1301	1269	97.540	32	2.460
8	057828	WINFREE ACADEMY	1573	1573	100.000	0	0.000
8	057838	PEAK ACADEMY	898	878	97.773	20	2.227
8	057903	CARROLLTON-FARMERS BRANCH ISD	26383	23644	89.618	2739	10.382
8	057905	DALLAS ISD	157495	144931	92.023	12564	7.977
8	057912	IRVING ISD	32732	30099	91.956	2633	8.044
8	057916	RICHARDSON ISD	34170	30151	88.238	4019	11.762
8	057922	COPPELL ISD	9946	9157	92.067	789	7.933
8		Senate District Total	406943	369803	90.873	37140	9.127

				# SWOD	% SWOD	# SWD	% SWD
SENATE	PEIMS	DISTRICT	# TOTAL	STUDENTS WITHOUT	STUDENTS WITHOUT	STUDENTS WITH	STUDENTS WITH
DISTRICT	DISTRICT	NAME	STUDENTS	DISABILITIES	DISABILITIES	DISABILITIES	DISABILITIES
7	101802	SER-NINOS CHARTER SCHOOL	587	556	94.719	31	5.281
7	101803	WEST HOUSTON CHARTER SCHOOL	245	222	90.612	23	9.388
7	101811	HARRIS COUNTY JUVENILE JUSTICE	678	583	85.988	95	14.012
7	101819	AMIGOS POR VIDA-FRIENDS FOR LI	432	406	93.981	26	6.019
7	101822	JAMIE'S HOUSE CHARTER SCHOOL	83	45	54.217	38	45.783
7	101838	SOUTHWEST SCHOOL	1788	1668	93.289	120	6.711
7	101842	COMQUEST ACADEMY	88	*	*	*	*
7	101902	ALDINE ISD	60043	55111	91.786	4932	8.214
7	101907	CYPRESS-FAIRBANKS ISD	96792	89158	92.113	7634	7.887
7	101912	HOUSTON ISD	199329	181176	90.893	18153	9.107
7	101913	HUMBLE ISD	32890	29854	90.769	3036	9.231
7	101914	KATY ISD	54049	49439	91.471	4610	8.529
7	101915	KLEIN ISD	42909	39603	92.295	3306	7.705
7	101919	SPRING ISD	33206	29753	89.601	3453	10.399
7	101920	SPRING BRANCH ISD	31999	28570	89.284	3429	10.716
7	101921	TOMBALL ISD	9382	8690	92.624	692	7.376
7	237904	WALLER ISD	5119	4737	92.538	382	7.462
7		Senate District Total	569619	519655	91.229	49964	8.772

				# SWOD	% SWOD	# SWD	% SWD
SENATE	PEIMS	DISTRICT	# TOTAL	STUDENTS WITHOUT	STUDENTS WITHOUT	STUDENTS WITH	STUDENTS WITH
DISTRICT	DISTRICT	NAME	STUDENTS	DISABILITIES	DISABILITIES	DISABILITIES	DISABILITIES
5	001903	ELKHART ISD	1376	1208	87.791	168	12.209
5	011902	ELGIN ISD	3708	3315	89.401	393	10.599
5	014902	BARTLETT ISD	397	362	91.184	35	8.816
5	014905	HOLLAND ISD	575	519	90.261	56	9.739
5	014907	ROGERS ISD	838	742	88.544	96	11.456
5	021803	BRAZOS SCHOOL FOR INQUIRY & CR	468	446	95.299	22	4.701
5	021901	COLLEGE STATION ISD	9204	8412	91.395	792	8.605
5	021902	BRYAN ISD	14809	13660	92.241	1149	7.759
5	026901	CALDWELL ISD	1884	1635	86.783	249	13.217
5	026902	SOMERVILLE ISD	512	443	86.523	69	13.477
5	026903	SNOOK ISD	504	447	88.690	57	11.310
5	027903	BURNET CISD	3357	2944	87.697	413	12.303
5	073905	ROSEBUD-LOTT ISD	785	649	82.675	136	17.325
5	081902	FAIRFIELD ISD	1821	1591	87.370	230	12.630
5	081904	TEAGUE ISD	1208	1083	89.652	125	10.348
5	081905	WORTHAM ISD	478	421	88.075	57	11.925
5	081906	DEW ISD	160	152	95.000	8	5.000
5	093901	ANDERSON-SHIRO CISD	621	568	91.465	53	8.535
5	093903	IOLA ISD	508	455	89.567	53	10.433
5	093904	NAVASOTA ISD	2935	2706	92.198	229	7.802
5	093905	RICHARDS ISD	120	104	86.667	16	13.333
5	109905	HUBBARD ISD	457	401	87.746	56	12.254
5	109910	MOUNT CALM ISD	122	107	87.705	15	12.295
5	113901	CROCKETT ISD	1485	1341	90.303	144	9.697
5	113902	GRAPELAND ISD	518	455	87.838	63	12.162
5	113903	LOVELADY ISD	578	527	91.176	51	8.824
5	113904	CROCKETT STATE SCHOOL	232	126	54.310	106	45.690
5	113905	LATEXO ISD	466	410	87.983	56	12.017
5	113906	KENNARD ISD	338	292	86.391	46	13.610
5	144901	GIDDINGS ISD	1860	1699	91.344	161	8.656
5	144902	LEXINGTON ISD	984	893	90.752	91	9.248
5	144903	DIME BOX ISD	160	131	81.875	29	18.125

\* = Masked due to small numbers

				# SWOD	% SWOD	# SWD	% SWD	
SENATE	PEIMS	DISTRICT	# TOTAL	STUDENTS WITHOUT	STUDENTS WITHOUT	STUDENTS WITH	STUDENTS WITH	
DISTRICT	DISTRICT	NAME	STUDENTS	DISABILITIES	DISABILITIES	DISABILITIES	DISABILITIES	
5	144905	GIDDINGS STATE SCHOOL	373	255	68.365	118	31.635	
5	145901	BUFFALO ISD	793	700	88.272	93	11.728	
5	145902	CENTERVILLE ISD	725	629	86.759	96	13.241	
5	145906	NORMANGEE ISD	536	484	90.299	52	9.702	
5	145907	OAKWOOD ISD	238	201	84.454	37	15.546	
5	145911	LEON ISD	728	647	88.874	81	11.126	
5	147901	COOLIDGE ISD	299	255	85.284	44	14.716	
5	147902	GROESBECK ISD	1497	1290	86.172	207	13.828	
5	147903	MEXIA ISD	2203	1837	83.386	366	16.614	
5	154901	MADISONVILLE CISD	2243	2014	89.790	229	10.210	
5	154903	NORTH ZULCH ISD	340	311	91.471	29	8.529	
5	161908	MART ISD	588	513	87.245	75	12.755	
5	161918	AXTELL ISD	782	591	75.575	191	24.425	
5	166901	CAMERON ISD	1567	1376	87.811	191	12.189	
5	166902	GAUSE ISD	152	129	84.868	23	15.132	
5	166903	MILANO ISD	434	357	82.258	77	17.742	
5	166904	ROCKDALE ISD	1845	1621	87.859	224	12.141	
5	166905	THORNDALE ISD	567	485	85.538	82	14.462	
5	166907	BUCKHOLTS ISD	200	170	85.000	30	15.000	
5	198901	BREMOND ISD	459	403	87.800	56	12.200	
5	198902	CALVERT ISD	213	180	84.507	33	15.493	
5	198903	FRANKLIN ISD	1023	921	90.029	102	9.971	
5	198905	HEARNE ISD	1102	944	85.662	158	14.338	
5	198906	MUMFORD ISD	521	458	87.908	63	12.092	
5	228901	GROVETON ISD	686	606	88.338	80	11.662	
5	228903	TRINITY ISD	1169	1014	86.741	155	13.259	
5	228904	CENTERVILLE ISD	161	145	90.062	16	9.938	
5	228905	APPLE SPRINGS ISD	207	172	83.092	35	16.908	
5	236801	RAVEN SCHOOL	170	130	76.471	40	23.529	
5	236901	NEW WAVERLY ISD	874	786	89.931	88	10.069	
5	236902	HUNTSVILLE ISD	6162	5485	89.013	677	10.987	

\* = Masked due to small numbers

				# SWOD	% SWOD	# SWD	% SWD
SENATE	PEIMS	DISTRICT	# TOTAL	STUDENTS WITHOUT	STUDENTS WITHOUT	STUDENTS WITH	STUDENTS WITH
DISTRICT	DISTRICT	NAME	STUDENTS	DISABILITIES	DISABILITIES	DISABILITIES	DISABILITIES
5	246902	FLORENCE ISD	1066	943	88.462	123	11.539
5	246904	GEORGETOWN ISD	9936	9131	91.898	805	8.102
5	246905	GRANGER ISD	472	414	87.712	58	12.288
5	246906	HUTTO ISD	4349	3984	91.607	365	8.393
5	246907	JARRELL ISD	843	762	90.391	81	9.609
5	246908	LIBERTY HILL ISD	2369	2121	89.531	248	10.469
5	246909	ROUND ROCK ISD	40459	37228	92.014	3231	7.986
5	246911	TAYLOR ISD	3147	2820	89.609	327	10.391
5	246912	THRALL ISD	627	559	89.155	68	10.845
5	246913	LEANDER ISD	26546	23906	90.055	2640	9.945
5	246914	COUPLAND ISD	131	122	93.130	9	6.870
5		Senate District Total	173372	156287	90.145	17085	9.855

				# SWOD	% SWOD	# SWD	% SWD
SENATE	PEIMS	DISTRICT	# TOTAL	STUDENTS WITHOUT	STUDENTS WITHOUT	STUDENTS WITH	STUDENTS WITH
DISTRICT	DISTRICT	NAME	STUDENTS	DISABILITIES	DISABILITIES	DISABILITIES	DISABILITIES
4	036901	ANAHUAC ISD	1423	1266	88.967	157	11.033
4	036902	BARBERS HILL ISD	3707	3433	92.609	274	7.391
4	036903	EAST CHAMBERS ISD	1258	1101	87.520	157	12.480
4	100905	HARDIN-JEFFERSON ISD	2053	1814	88.358	239	11.642
4	101906	CROSBY ISD	4882	4396	90.045	486	9.955
4	101911	GOOSE CREEK CISD	20335	18246	89.727	2089	10.273
4	101913	HUMBLE ISD	32890	29854	90.769	3036	9.231
4	101925	HUFFMAN ISD	3091	2818	91.168	273	8.832
4	123801	ACADEMY OF BEAUMONT	321	304	94.704	17	5.296
4	123804	RICHARD MILBURN ACADEMY (BEAUM	201	182	90.547	19	9.453
4	123805	EHRHART SCHOOL	186	173	93.011	13	6.989
4	123905	NEDERLAND ISD	5098	4444	87.171	654	12.829
4	123907	PORT ARTHUR ISD	9229	8365	90.638	864	9.362
4	123908	PORT NECHES-GROVES ISD	4635	4128	89.061	507	10.939
4	123910	BEAUMONT ISD	19269	17501	90.825	1768	9.175
4	123914	HAMSHIRE-FANNETT ISD	1748	1571	89.874	177	10.126
4	123915	AL PRICE STATE JUVENILE CORREC	252	168	66.667	84	33.333
4	146901	CLEVELAND ISD	3535	3185	90.099	350	9.901
4	146902	DAYTON ISD	4896	4439	90.666	457	9.334
4	146903	DEVERS ISD	138	131	94.928	7	5.073
4	146904	HARDIN ISD	1246	1139	91.413	107	8.588
4	146905	HULL-DAISETTA ISD	556	494	88.849	62	11.151
4	146906	LIBERTY ISD	2289	2115	92.398	174	7.602
4	146907	TARKINGTON ISD	1994	1835	92.026	159	7.974
4	170902	CONROE ISD	46495	42155	90.666	4340	9.334
4	170903	MONTGOMERY ISD	6093	5482	89.972	611	10.028
4	170906	MAGNOLIA ISD	11046	9602	86.927	1444	13.073
4	170907	SPLENDORA ISD	3377	3099	91.768	278	8.232
4	170908	NEW CANEY ISD	8671	7719	89.021	952	10.979
4	181901	BRIDGE CITY ISD	2485	2206	88.773	279	11.227
4	181905	ORANGEFIELD ISD	1670	1481	88.683	189	11.317
4	181906	WEST ORANGE-COVE CISD	2696	2303	85.423	393	14.577

Data Source: Public Education Information Management System

\* = Masked due to small numbers

4		Senate District Total	216345	194328	89.823	22017	10.177
4	181908	LITTLE CYPRESS-MAURICEVILLE CI	3717	3181	85.580	536	14.420
4	181907	VIDOR ISD	4863	3998	82.213	865	17.787
DISTRICT	DISTRICT	NAME	STUDENTS	DISABILITIES	DISABILITIES	DISABILITIES	DISABILITIES
SENATE	PEIMS	DISTRICT	# TOTAL	STUDENTS WITHOUT	STUDENTS WITHOUT	STUDENTS WITH	STUDENTS WITH
				# SWOD	% SWOD	# SWD	% SWD

					# SWOD	% SWOD	# SWD	% SWD
SENATE	PEIMS	DISTRICT	DISTRICT	# TOTAL	STUDENTS WITHOUT	STUDENTS WITHOUT	STUDENTS WITH	STUDENTS WITH
DISTRICT	DISTRICT	NAME	CATEGORY	STUDENTS	DISABILITIES	DISABILITIES	DISABILITIES	DISABILITIES
26	015801	POR VIDA ACADEMY	Charters	371	298	80.323	73	19.677
26	015806	SCHOOL OF EXCELLENCE IN EDUCAT	Charters	2658	2391	89.955	267	10.045
26	015807	SOUTHWEST PREPARATORY SCHOOL	Charters	955	831	87.016	124	12.984
26	015808	JOHN H WOOD JR CHARTER SCHOOL	Charters	257	126	49.027	131	50.973
26	015809	BEXAR COUNTY ACADEMY	Charters	504	478	94.841	26	5.159
26	015811	LA ESCUELA DE LAS AMERICAS	Charters	149	142	95.302	7	4.698
26	015812	GEORGE I SANCHEZ CHARTER HS SA	Charters	118	94	79.661	24	20.339
26	015814	POSITIVE SOLUTIONS CHARTER SCH	Charters	161	145	90.062	16	9.938
26	015815	RADIANCE ACADEMY OF LEARNING	Charters	632	574	90.823	58	9.177
26	015816	ACADEMY OF CAREERS AND TECHNOL	Charters	137	137	100.000	0	0.000
26	015820	SAN ANTONIO SCHOOL FOR INQUIRY	Charters	269	231	85.874	38	14.126
26	015823	SAN ANTONIO TECHNOLOGY ACADEM	Charters	89	75	84.270	14	15.730
26	015824	SAN ANTONIO PREPARATORY ACADEM	Charters	279	259	92.832	20	7.169
26	015826	KIPP ASPIRE ACADEMY	Charters	353	322	91.218	31	8.782
26			Charters	9590	8494	88.571	1096	11.429
26	015905	EDGEWOOD ISD	Major Suburban	11782	10316	87.557	1466	12.443
26	015912	SOUTHWEST ISD	Major Suburban	10982	9711	88.427	1271	11.574
26			Major Suburban	22764	20027	87.977	2737	12.023
26	015907	SAN ANTONIO ISD	Major Urban	54749	48122	87.896	6627	12.104
26	015910	NORTH EAST ISD	Major Urban	62067	54915	88.477	7152	11.523
26	015915	NORTHSIDE ISD	Major Urban	86101	75288	87.441	10813	12.559
26			Major Urban	202917	178325	87.881	24592	12.119
26	015914	FT SAM HOUSTON ISD	Non-metropolitan Stable	1424	1258	88.343	166	11.657
26			Non-metropolitan Stable	1424	1258	88.343	166	11.657
26		Senate District Total		236695	208104	87.921	28591	12.079

# State Funding Projection Chart

Сс	ounty-District Number:						Adjusted A	llotment:	
_	me of District:						AEIS Atten		centage:
Sta	ate Funding Projections:		[Based on studen	ts who are	in attendan	ce 180 days	s in the sam	ne instructio	onal setting]
		Hmbnd	Res, M-M, Sev	Speech	Hospital	VAC	Off Home	Res C & T	Mainstream
А	Days Present	180	180	180	180		180	180	180
В	Contact Hour Factor	1	2.859	0.25			4.25	5.5	6
С	Total Contact Hours [A xB]	180		45			765	990	1080
D	Days Taught x 6	1080		1080				1080	1080
Е	Full-time Equivalent [C / D]	0.166667	0.4765	0.041667	0.75		0.708333	0.916667	1
F	Funding Weight	5		5			2.7	4	1.1
G	Weighted FTE [E x F]	0.833333		0.208333					1.1
Н	Adjusted Allotment	3000		3000			3000	3000	3000
I	Spec Ed Funds-1 student[G x H]	2500	4288.5	625	6750	6325	5737.5	11000	3300
J	Number of Students	1	1	1	1	1	1	1	1
Κ	AEIS Attendance %	100%		100%				100%	
L	Est. Spec. Ed. Funds [I x J x K]	2500	4288.5	625	6750	6325	5737.5	11000	3300
Μ	Student ADA	1	1	1	1	1	1	1	1
Ν	Spec. Ed FTE {Line E}	0.166667	0.4765	0.041667	0.75				1
0	Reg. Program ADA [M - N]	0.833333		0.958333				0.083333	0
Ρ	Adjusted Allotment {Line H}	3000		3000				3000	
Q	FSP Funds - 1 student [O x P]	2500	1570.5	2875	750	250	875	250	3000
R	Number of Students	1	1	1	1	1	1	1	1
S	AEIS Attendance %	1	1	1	1	1	1	1	1
Т	Est. FSP Funds [Q x R x S}	2500	1570.5	2875	750	250	875	250	3000
U	Spec Ed + FSP Funds [L + T]	5000	5859	3500	7500	6575	6612.5	11250	6300
	Spec. Ed. Block Grant Funds	40526							
L	Regular Foundation Funds	12070.5							
	Funds Generated by Sp. Ed. Stu	52596.5							

#### Senate District: 4

	Number of C	(1)(a) Complaints		(1)(b) complaints missed or	Complair	(1)(c) hts Eligible R		(1)(d) omplaints d Through S		(1)(e) omplaints ated (inc.	Compl	(1)(f) aints Not	Investig	(1)(g) jations in		(1)(h) stigations npleted in		(1)(i) tigations
LEA		Filed	٧	Vithdrawn	to	nvestigate	Inv	estigation		Partial)	Subs	stantiated	A	Abeyance		Timeline	Extended	Timeline
BARBERS HILL ISD (036902)	1	100.0%	1	100.0%	0	0.0%	0	0.0%	0	0.0%	0	0.0%	0	0.0%	0	0.0%	0	0.0%
BEAUMONT ISD (123910)	5	100.0%	4	80.0%	1	20.0%	1	100.0%	1	100.0%	0	0.0%	0	0.0%	1	100.0%	0	0.0%
CLEVELAND ISD (146901)	1	100.0%	1	100.0%	0	0.0%	0	0.0%	0	0.0%	0	0.0%	0	0.0%	0	0.0%	0	0.0%
CONROE ISD (170902)	4	100.0%	2	50.0%	2	50.0%	2	100.0%	2	100.0%	0	0.0%	0	0.0%	2	100.0%	0	0.0%
CROSBY ISD (101906)	0	0.0%	0	0.0%	0	0.0%	0	0.0%	0	0.0%	0	0.0%	0	0.0%	0	0.0%	0	0.0%
HUFFMAN ISD (101925)	1	100.0%	1	100.0%	0	0.0%	0	0.0%	0	0.0%	0	0.0%	0	0.0%	0	0.0%	0	0.0%
HUMBLE ISD (101913)	7	100.0%	3	42.9%	4	57.1%	4	100.0%	3	75.0%	1	25.0%	0	0.0%	4	100.0%	0	0.0%
LITTLE CYPRESS-MAURICEVILLE																		
CISD (181908)	0	0.0%	0	0.0%	0	0.0%	0	0.0%	0	0.0%	0	0.0%	0	0.0%	0	0.0%	0	0.0%
MAGNOLIA ISD (170906)	1	100.0%	0	0.0%	1	100.0%	1	100.0%	1	100.0%	0	0.0%	0	0.0%	1	100.0%	0	0.0%
MONTGOMERY ISD (170903)	2	100.0%	1	50.0%	1	50.0%	1	100.0%	0	0.0%	1	100.0%	0	0.0%	1	100.0%	0	0.0%
NEDERLAND ISD (123905)	1	100.0%	1	100.0%	0	0.0%	0	0.0%	0	0.0%	0	0.0%	0	0.0%	0	0.0%	0	0.0%
NEW CANEY ISD (170908)	2	100.0%	2	100.0%	0	0.0%	0	0.0%	0	0.0%	0	0.0%	0	0.0%	0	0.0%	0	0.0%
PORT ARTHUR ISD (123907)	1	100.0%	1	100.0%	0	0.0%	0	0.0%	0	0.0%	0	0.0%	0	0.0%	0	0.0%	0	0.0%
VIDOR ISD (181907)	6	100.0%	1	16.7%	5	83.3%	4	80.0%	2	50.0%	2	50.0%	1	20.0%	4	100.0%	0	0.0%
Senatorial District Totals	32	100.0%	18	56.3%	14	43.8%	13	92.9%	9	69.2%	4	30.8%	1	7.1%	13	100.0%	0	0.0%
State Totals	450	100.0%	260	57.8%	190	42.2%	168	88.4%	112	66.7%	56	33.3%	22	11.6%	163	97.0%	5	3.0%

		(2)(a)		(2)(b)				(3)(a)		(3)(b)		(3)(c)				(3)(e)		(3)(f)
	Requests fro	m Parents	Mediation	Sessions		(2)(c)	Tota	al Hearing	Resolve	d Without	Heari	ngs Fully		(3)(d)	Hearing	s Held in	Hearin	gs Held in
	c	or Districts		Held	Agreeme	nts Signed		Requests		Hearing	Ad	udicated	Adverse	Decisions		Timeline	Extende	d Timeline
BARBERS HILL ISD (036902)	1	100.0%	0	0.0%	0	0.0%	0	0.0%	0	0.0%	0	0.0%	0	0.0%	0	0.0%	0	0.0%
BEAUMONT ISD (123910)	3	100.0%	2	66.7%	1	50.0%	3	100.0%	3	100.0%	0	0.0%	0	0.0%	0	0.0%	0	0.0%
CLEVELAND ISD (146901)	1	100.0%	1	100.0%	1	100.0%	1	100.0%	1	100.0%	0	0.0%	0	0.0%	0	0.0%	0	0.0%
CONROE ISD (170902)	1	100.0%	1	100.0%	1	100.0%	2	100.0%	2	100.0%	0	0.0%	0	0.0%	0	0.0%	0	0.0%
CROSBY ISD (101906)	0	0.0%	0	0.0%	0	0.0%	0	0.0%	0	0.0%	0	0.0%	0	0.0%	0	0.0%	0	0.0%
HUFFMAN ISD (101925)	1	100.0%	1	100.0%	1	100.0%	0	0.0%	0	0.0%	0	0.0%	0	0.0%	0	0.0%	0	0.0%
HUMBLE ISD (101913)	10	100.0%	5	50.0%	2	40.0%	9	100.0%	8	88.9%	1	11.1%	0	0.0%	0	0.0%	1	100.0%
LITTLE CYPRESS-MAURICEVILLE																		
CISD (181908)	0	0.0%	0	0.0%	0	0.0%	1	100.0%	1	100.0%	0	0.0%	0	0.0%	0	0.0%	0	0.0%
MAGNOLIA ISD (170906)	0	0.0%	0	0.0%	0	0.0%	1	100.0%	1	100.0%	0	0.0%	0	0.0%	0	0.0%	0	0.0%
MONTGOMERY ISD (170903)	0	0.0%	0	0.0%	0	0.0%	1	100.0%	1	100.0%	0	0.0%	0	0.0%	0	0.0%	0	0.0%
NEDERLAND ISD (123905)	0	0.0%	0	0.0%	0	0.0%	1	100.0%	1	100.0%	0	0.0%	0	0.0%	0	0.0%	0	0.0%
NEW CANEY ISD (170908)	0	0.0%	0	0.0%	0	0.0%	0	0.0%	0	0.0%	0	0.0%	0	0.0%	0	0.0%	0	0.0%
PORT ARTHUR ISD (123907)	0	0.0%	0	0.0%	0	0.0%	1	100.0%	0	0.0%	1	100.0%	1	100.0%	0	0.0%	1	100.0%
VIDOR ISD (181907)	6	100.0%	3	50.0%	3	100.0%	4	100.0%	3	75.0%	1	25.0%	0	0.0%	0	0.0%	1	100.0%
Senatorial District Totals	23	100.0%	13	56.5%	9	69.2%	24	100.0%	21	87.5%	3	12.5%	1	33.3%	0	0.0%	3	100.0%
State Totals	238	100.0%	145	60.9%	107	73.8%	329	100.0%	267	81.2%	62	18.8%	16	25.8%	5	8.1%	56	90.3%

Number of LEAs omitted due to no statelevel dispute activity: 20

Data Source: CDRMS 8.7.08

#### Senate District: 5

		(1)(a)	с	(1)(b) omplaints		(1)(c)	C	(1)(d) omplaints	Co	(1)(e) omplaints		(1)(f)		(1)(g)	Inve	(1)(h) stigations	Inve	(1)(i) stigations
	Number of C	omplaints	Dis	missed or	Compla	aints Eligible R	esolved	l Through S	ubstanti	ated (inc.	Compl	aints Not	Investig	gations in	Cor	npleted in	Con	pleted in
LEA		Filed	V	Vithdrawn	to	o Investigate	Inv	estigation		Partial)	Subs	tantiated	1	Abeyance		Timeline	Extended	<b>Timeline</b>
BARTLETT ISD (014902)	1	100.0%	0	0.0%	1	100.0%	1	100.0%	0	0.0%	1	100.0%	0	0.0%	1	100.0%	0	0.0%
BRYAN ISD (021902)	3	100.0%	2	66.7%	1	33.3%	1	100.0%	1	100.0%	0	0.0%	0	0.0%	1	100.0%	0	0.0%
CAMERON ISD (166901)	1	100.0%	1	100.0%	0	0.0%	0	0.0%	0	0.0%	0	0.0%	0	0.0%	0	0.0%	0	0.0%
COLLEGE STATION ISD (021901)	5	100.0%	1	20.0%	4	80.0%	4	100.0%	4	100.0%	0	0.0%	0	0.0%	4	100.0%	0	0.0%
GROVETON ISD (228901)	1	100.0%	0	0.0%	1	100.0%	1	100.0%	0	0.0%	1	100.0%	0	0.0%	1	100.0%	0	0.0%
HUNTSVILLE ISD (236902)	1	100.0%	1	100.0%	0	0.0%	0	0.0%	0	0.0%	0	0.0%	0	0.0%	0	0.0%	0	0.0%
HUTTO ISD (246906)	1	100.0%	1	100.0%	0	0.0%	0	0.0%	0	0.0%	0	0.0%	0	0.0%	0	0.0%	0	0.0%
LEANDER ISD (246913)	4	100.0%	1	25.0%	3	75.0%	3	100.0%	3	100.0%	0	0.0%	0	0.0%	3	100.0%	0	0.0%
LEXINGTON ISD (144902)	0	0.0%	0	0.0%	0	0.0%	0	0.0%	0	0.0%	0	0.0%	0	0.0%	0	0.0%	0	0.0%
MADISONVILLE CISD (154901)	1	100.0%	1	100.0%	0	0.0%	0	0.0%	0	0.0%	0	0.0%	0	0.0%	0	0.0%	0	0.0%
MEXIA ISD (147903)	0	0.0%	0	0.0%	0	0.0%	0	0.0%	0	0.0%	0	0.0%	0	0.0%	0	0.0%	0	0.0%
NAVASOTA ISD (093904)	1	100.0%	1	100.0%	0	0.0%	0	0.0%	0	0.0%	0	0.0%	0	0.0%	0	0.0%	0	0.0%
ROCKDALE ISD (166904)	2	100.0%	2	100.0%	0	0.0%	0	0.0%	0	0.0%	0	0.0%	0	0.0%	0	0.0%	0	0.0%
ROSEBUD-LOTT ISD (073905)	0	0.0%	0	0.0%	0	0.0%	0	0.0%	0	0.0%	0	0.0%	0	0.0%	0	0.0%	0	0.0%
ROUND ROCK ISD (246909)	0	0.0%	0	0.0%	0	0.0%	0	0.0%	0	0.0%	0	0.0%	0	0.0%	0	0.0%	0	0.0%
TAYLOR ISD (246911)	1	100.0%	0	0.0%	1	100.0%	0	0.0%	0	0.0%	0	0.0%	1	100.0%	0	0.0%	0	0.0%
Senatorial District Totals	22	100.0%	11	50.0%	11	50.0%	10	90.9%	8	80.0%	2	20.0%	1	9.1%	10	100.0%	0	0.0%
State Totals	450	100.0%	260	57.8%	190	42.2%	168	88.4%	112	66.7%	56	33.3%	22	11.6%	163	97.0%	5	3.0%

		(2)(a)		(2)(b)				(3)(a)		(3)(b)		(3)(c)				(3)(e)		(3)(f)
	Requests fro		Mediation			(2)(c)	Tota		Resolve	d Without	Heari	ngs Fully		(3)(d)	Hearing	s Held in	Hearin	gs Held in
	c	or Districts		Held	Agreeme	nts Signed		Requests		Hearing	Ad	judicated	Adverse D	Decisions		Timeline	Extende	d Timeline
BARTLETT ISD (014902)	0	0.0%	0	0.0%	0	0.0%	0	0.0%	0	0.0%	0	0.0%	0	0.0%	0	0.0%	0	0.0%
BRYAN ISD (021902)	0	0.0%	0	0.0%	0	0.0%	0	0.0%	0	0.0%	0	0.0%	0	0.0%	0	0.0%	0	0.0%
CAMERON ISD (166901)	0	0.0%	0	0.0%	0	0.0%	1	100.0%	1	100.0%	0	0.0%	0	0.0%	0	0.0%	0	0.0%
COLLEGE STATION ISD (021901)	1	100.0%	1	100.0%	0	0.0%	0	0.0%	0	0.0%	0	0.0%	0	0.0%	0	0.0%	0	0.0%
GROVETON ISD (228901)	0	0.0%	0	0.0%	0	0.0%	0	0.0%	0	0.0%	0	0.0%	0	0.0%	0	0.0%	0	0.0%
HUNTSVILLE ISD (236902)	0	0.0%	0	0.0%	0	0.0%	0	0.0%	0	0.0%	0	0.0%	0	0.0%	0	0.0%	0	0.0%
HUTTO ISD (246906)	1	100.0%	1	100.0%	0	0.0%	1	100.0%	0	0.0%	1	100.0%	0	0.0%	0	0.0%	1	100.0%
LEANDER ISD (246913)	4	100.0%	2	50.0%	2	100.0%	4	100.0%	3	75.0%	1	25.0%	0	0.0%	0	0.0%	1	100.0%
LEXINGTON ISD (144902)	1	100.0%	1	100.0%	1	100.0%	1	100.0%	1	100.0%	0	0.0%	0	0.0%	0	0.0%	0	0.0%
MADISONVILLE CISD (154901)	0	0.0%	0	0.0%	0	0.0%	0	0.0%	0	0.0%	0	0.0%	0	0.0%	0	0.0%	0	0.0%
MEXIA ISD (147903)	0	0.0%	0	0.0%	0	0.0%	1	100.0%	1	100.0%	0	0.0%	0	0.0%	0	0.0%	0	0.0%
NAVASOTA ISD (093904)	0	0.0%	0	0.0%	0	0.0%	0	0.0%	0	0.0%	0	0.0%	0	0.0%	0	0.0%	0	0.0%
ROCKDALE ISD (166904)	0	0.0%	0	0.0%	0	0.0%	0	0.0%	0	0.0%	0	0.0%	0	0.0%	0	0.0%	0	0.0%
ROSEBUD-LOTT ISD (073905)	0	0.0%	0	0.0%	0	0.0%	1	100.0%	1	100.0%	0	0.0%	0	0.0%	0	0.0%	0	0.0%
ROUND ROCK ISD (246909)	1	100.0%	1	100.0%	1	100.0%	2	100.0%	2	100.0%	0	0.0%	0	0.0%	0	0.0%	0	0.0%
TAYLOR ISD (246911)	0	0.0%	0	0.0%	0	0.0%	0	0.0%	0	0.0%	0	0.0%	0	0.0%	0	0.0%	0	0.0%
Senatorial District Totals	8	100.0%	6	75.0%	4	66.7%	11	100.0%	9	81.8%	2	18.2%	0	0.0%	0	0.0%	2	100.0%
State Totals	238	100.0%	145	60.9%	107	73.8%	329	100.0%	267	81.2%	62	18.8%	16	25.8%	5	8.1%	56	90.3%

Number of LEAs omitted due to no state-

level dispute activity: 59 Data Source: CDRMS 8.7.08

#### Senate District: 7

	Number of C	(1)(a) Complaints		(1)(b) omplaints missed or	Complai	(1)(c) nts Eligible R		(1)(d) omplaints I Through S		(1)(e) omplaints ated (inc.	Compla	(1)(f) aints Not	Investi	(1)(g) gations in		(1)(h) stigations npleted in		(1)(i) stigations npleted in
LEA		Filed	v	Vithdrawn	to	Investigate	Inve	estigation		Partial)	Subs	tantiated		Abeyance		Timeline	Extended	l Timeline
CYPRESS-FAIRBANKS ISD (101907)	5	100.0%	3	60.0%	2	40.0%	2	100.0%	0	0.0%	2	100.0%	0	0.0%	2	100.0%	0	0.0%
HOUSTON ISD (101912)	24	100.0%	8	33.3%	16	66.7%	16	100.0%	13	81.3%	3	18.8%	0	0.0%	14	87.5%	2	12.5%
HUMBLE ISD (101913)	7	100.0%	3	42.9%	4	57.1%	4	100.0%	3	75.0%	1	25.0%	0	0.0%	4	100.0%	0	0.0%
KATY ISD (101914)	3	100.0%	1	33.3%	2	66.7%	1	50.0%	1	100.0%	0	0.0%	1	50.0%	1	100.0%	0	0.0%
KLEIN ISD (101915)	6	100.0%	5	83.3%	1	16.7%	1	100.0%	1	100.0%	0	0.0%	0	0.0%	1	100.0%	0	0.0%
SOUTHWEST SCHOOL (101838)	1	100.0%	1	100.0%	0	0.0%	0	0.0%	0	0.0%	0	0.0%	0	0.0%	0	0.0%	0	0.0%
SPRING BRANCH ISD (101920)	0	0.0%	0	0.0%	0	0.0%	0	0.0%	0	0.0%	0	0.0%	0	0.0%	0	0.0%	0	0.0%
SPRING ISD (101919)	1	100.0%	0	0.0%	1	100.0%	0	0.0%	0	0.0%	0	0.0%	1	100.0%	0	0.0%	0	0.0%
TOMBALL ISD (101921)	0	0.0%	0	0.0%	0	0.0%	0	0.0%	0	0.0%	0	0.0%	0	0.0%	0	0.0%	0	0.0%
WEST HOUSTON CHARTER SCHOOL																		
(101803)	1	100.0%	0	0.0%	1	100.0%	1	100.0%	1	100.0%	0	0.0%	0	0.0%	1	100.0%	0	0.0%
Senatorial District Totals	48	100.0%	21	43.8%	27	56.3%	25	92.6%	19	76.0%	6	24.0%	2	7.4%	23	92.0%	2	8.0%
State Totals	450	100.0%	260	57.8%	190	42.2%	168	88.4%	112	66.7%	56	33.3%	22	11.6%	163	97.0%	5	3.0%

		(2)(a)		(2)(b)				(3)(a)		(3)(b)		(3)(c)				(3)(e)		(3)(f)
	Requests fro		Mediation			(2)(c)		al Hearing	Resolve			ngs Fully		(3)(d)	Hearing	s Held in		gs Held in
	c	or Districts		Held	Agreeme	nts Signed		Requests		Hearing	Adj	udicated	Adverse [	Decisions		Timeline	Extende	d Timeline
CYPRESS-FAIRBANKS ISD (101907)	2	100.0%	1	50.0%	0	0.0%	1	100.0%	0	0.0%	1	100.0%	0	0.0%	0	0.0%	1	100.0%
HOUSTON ISD (101912)	10	100.0%	2	20.0%	2	100.0%	19	100.0%	13	68.4%	6	31.6%	1	16.7%	0	0.0%	6	100.0%
HUMBLE ISD (101913)	10	100.0%	5	50.0%	2	40.0%	9	100.0%	8	88.9%	1	11.1%	0	0.0%	0	0.0%	1	100.0%
KATY ISD (101914)	2	100.0%	2	100.0%	1	50.0%	5	100.0%	1	20.0%	4	80.0%	0	0.0%	0	0.0%	4	100.0%
KLEIN ISD (101915)	3	100.0%	0	0.0%	0	0.0%	2	100.0%	1	50.0%	1	50.0%	0	0.0%	0	0.0%	1	100.0%
SOUTHWEST SCHOOL (101838)	0	0.0%	0	0.0%	0	0.0%	0	0.0%	0	0.0%	0	0.0%	0	0.0%	0	0.0%	0	0.0%
SPRING BRANCH ISD (101920)	0	0.0%	0	0.0%	0	0.0%	2	100.0%	2	100.0%	0	0.0%	0	0.0%	0	0.0%	0	0.0%
SPRING ISD (101919)	3	100.0%	2	66.7%	1	50.0%	4	100.0%	3	75.0%	1	25.0%	0	0.0%	0	0.0%	1	100.0%
TOMBALL ISD (101921)	3	100.0%	3	100.0%	1	33.3%	0	0.0%	0	0.0%	0	0.0%	0	0.0%	0	0.0%	0	0.0%
WEST HOUSTON CHARTER SCHOOL																		
(101803)	0	0.0%	0	0.0%	0	0.0%	0	0.0%	0	0.0%	0	0.0%	0	0.0%	0	0.0%	0	0.0%
Senatorial District Totals	33	100.0%	15	45.5%	7	46.7%	42	100.0%	28	66.7%	14	33.3%	1	7.1%	0	0.0%	14	100.0%
State Totals	238	100.0%	145	60.9%	107	73.8%	329	100.0%	267	81.2%	62	18.8%	16	25.8%	5	8.1%	56	90.3%

Number of LEAs omitted due to no statelevel dispute activity: 7 Data Source: CDRMS 8.7.08

#### Senate District: 8

	Number of C	•	Dis	(1)(b) omplaints missed or	•	(1)(c) its Eligible R	esolved	•		•		(1)(f) aints Not		(1)(g) gations in		(1)(h) stigations npleted in	Com	(1)(i) tigations pleted in
LEA		Filed	V	Vithdrawn	tol	nvestigate	Inve	estigation		Partial)	Subs	tantiated	1	Abeyance		Timeline	Extended	Timeline
ALLEN ISD (043901)	2	100.0%	0	0.0%	2	100.0%	2	100.0%	2	100.0%	0	0.0%	0	0.0%	2	100.0%	0	0.0%
CARROLLTON-FARMERS BRANCH																		
ISD (057903)	1	100.0%	0	0.0%	1	100.0%	1	100.0%	1	100.0%	0	0.0%	0	0.0%	1	100.0%	0	0.0%
COPPELL ISD (057922)	1	100.0%	1	100.0%	0	0.0%	0	0.0%	0	0.0%	0	0.0%	0	0.0%	0	0.0%	0	0.0%
DALLAS ISD (057905)	10	100.0%	6	60.0%	4	40.0%	4	100.0%	4	100.0%	0	0.0%	0	0.0%	4	100.0%	0	0.0%
FRISCO ISD (043905)	5	100.0%	3	60.0%	2	40.0%	2	100.0%	0	0.0%	2	100.0%	0	0.0%	2	100.0%	0	0.0%
MCKINNEY ISD (043907)	5	100.0%	1	20.0%	4	80.0%	4	100.0%	4	100.0%	0	0.0%	0	0.0%	4	100.0%	0	0.0%
PLANO ISD (043910)	4	100.0%	2	50.0%	2	50.0%	2	100.0%	2	100.0%	0	0.0%	0	0.0%	2	100.0%	0	0.0%
PRINCETON ISD (043911)	0	0.0%	0	0.0%	0	0.0%	0	0.0%	0	0.0%	0	0.0%	0	0.0%	0	0.0%	0	0.0%
PROSPER ISD (043912)	1	100.0%	1	100.0%	0	0.0%	0	0.0%	0	0.0%	0	0.0%	0	0.0%	0	0.0%	0	0.0%
RICHARDSON ISD (057916)	2	100.0%	1	50.0%	1	50.0%	0	0.0%	0	0.0%	0	0.0%	1	100.0%	0	0.0%	0	0.0%
Senatorial District Totals	31	100.0%	15	48.4%	16	51.6%	15	93.8%	13	86.7%	2	13.3%	1	6.3%	15	100.0%	0	0.0%
State Totals	450	100.0%	260	57.8%	190	42.2%	168	88.4%	112	66.7%	56	33.3%	22	11.6%	163	97.0%	5	3.0%

	Requests fro	(2)(a) m Parents	Mediation	(2)(b) Sessions		(2)(c)	Tota	(3)(a) al Hearing	Resolve	(3)(b) d Without	Hearir	(3)(c) ngs Fully		(3)(d)	Hearing	(3)(e) js Held in	Hearin	(3)(f) gs Held in
	c	or Districts		Held	Agreeme	nts Signed		Requests		Hearing	Adj	udicated /	Adverse [	Decisions		Timeline	Extende	d Timeline
ALLEN ISD (043901)	1	100.0%	0	0.0%	0	0.0%	1	100.0%	1	100.0%	0	0.0%	0	0.0%	0	0.0%	0	0.0%
CARROLLTON-FARMERS BRANCH																		
ISD (057903)	0	0.0%	0	0.0%	0	0.0%	1	100.0%	1	100.0%	0	0.0%	0	0.0%	0	0.0%	0	0.0%
COPPELL ISD (057922)	4	100.0%	2	50.0%	2	100.0%	2	100.0%	2	100.0%	0	0.0%	0	0.0%	0	0.0%	0	0.0%
DALLAS ISD (057905)	5	100.0%	3	60.0%	3	100.0%	5	100.0%	3	60.0%	2	40.0%	1	50.0%	0	0.0%	2	100.0%
FRISCO ISD (043905)	0	0.0%	0	0.0%	0	0.0%	1	100.0%	1	100.0%	0	0.0%	0	0.0%	0	0.0%	0	0.0%
MCKINNEY ISD (043907)	3	100.0%	1	33.3%	1	100.0%	1	100.0%	1	100.0%	0	0.0%	0	0.0%	0	0.0%	0	0.0%
PLANO ISD (043910)	3	100.0%	1	33.3%	1	100.0%	1	100.0%	1	100.0%	0	0.0%	0	0.0%	0	0.0%	0	0.0%
PRINCETON ISD (043911)	1	100.0%	1	100.0%	1	100.0%	0	0.0%	0	0.0%	0	0.0%	0	0.0%	0	0.0%	0	0.0%
PROSPER ISD (043912)	0	0.0%	0	0.0%	0	0.0%	1	100.0%	1	100.0%	0	0.0%	0	0.0%	0	0.0%	0	0.0%
RICHARDSON ISD (057916)	0	0.0%	0	0.0%	0	0.0%	6	100.0%	2	33.3%	4	66.7%	0	0.0%	0	0.0%	4	100.0%
Senatorial District Totals	17	100.0%	8	47.1%	8	100.0%	19	100.0%	13	68.4%	6	31.6%	1	16.7%	0	0.0%	6	100.0%
State Totals	238	100.0%	145	60.9%	107	73.8%	329	100.0%	267	81.2%	62	18.8%	16	25.8%	5	8.1%	56	90.3%

Number of LEAs omitted due to no state-

level dispute activity: 8

Data Source: CDRMS 8.7.08

#### Senate District: 21

	Number of C	(1)(a) Complaints		(1)(b) omplaints missed or	Complai	(1)(c) nts Eligible R		(1)(d) omplaints d Through S		(1)(e) omplaints ated (inc.	Compl	(1)(f) aints Not	Investig	(1)(g) gations in		(1)(h) stigations npleted in		(1)(i) stigations pleted in
LEA		Filed	V	Vithdrawn	to	Investigate	Inv	estigation		Partial)	Subs	tantiated		Abeyance		Timeline	Extended	Timeline
CARRIZO SPRINGS CISD (064903)	1	100.0%	0	0.0%	1	100.0%	1	100.0%	1	100.0%	0	0.0%	0	0.0%	1	100.0%	0	0.0%
CRYSTAL CITY ISD (254901)	2	100.0%	2	100.0%	0	0.0%	0	0.0%	0	0.0%	0	0.0%	0	0.0%	0	0.0%	0	0.0%
DEVINE ISD (163901)	0	0.0%	0	0.0%	0	0.0%	0	0.0%	0	0.0%	0	0.0%	0	0.0%	0	0.0%	0	0.0%
EAST CENTRAL ISD (015911)	1	100.0%	0	0.0%	1	100.0%	1	100.0%	1	100.0%	0	0.0%	0	0.0%	1	100.0%	0	0.0%
INGLESIDE ISD (205903)	1	100.0%	1	100.0%	0	0.0%	0	0.0%	0	0.0%	0	0.0%	0	0.0%	0	0.0%	0	0.0%
JUDSON ISD (015916)	4	100.0%	2	50.0%	2	50.0%	2	100.0%	1	50.0%	1	50.0%	0	0.0%	2	100.0%	0	0.0%
LA PRYOR ISD (254902)	0	0.0%	0	0.0%	0	0.0%	0	0.0%	0	0.0%	0	0.0%	0	0.0%	0	0.0%	0	0.0%
LYTLE ISD (007904)	1	100.0%	1	100.0%	0	0.0%	0	0.0%	0	0.0%	0	0.0%	0	0.0%	0	0.0%	0	0.0%
MCMULLEN COUNTY ISD (162904)	0	0.0%	0	0.0%	0	0.0%	0	0.0%	0	0.0%	0	0.0%	0	0.0%	0	0.0%	0	0.0%
NORTH EAST ISD (015910)	6	100.0%	4	66.7%	2	33.3%	2	100.0%	2	100.0%	0	0.0%	0	0.0%	2	100.0%	0	0.0%
PLEASANTON ISD (007905)	1	100.0%	0	0.0%	1	100.0%	1	100.0%	1	100.0%	0	0.0%	0	0.0%	1	100.0%	0	0.0%
POTEET ISD (007906)	0	0.0%	0	0.0%	0	0.0%	0	0.0%	0	0.0%	0	0.0%	0	0.0%	0	0.0%	0	0.0%
PREMONT ISD (125905)	1	100.0%	1	100.0%	0	0.0%	0	0.0%	0	0.0%	0	0.0%	0	0.0%	0	0.0%	0	0.0%
RANDOLPH FIELD ISD (015906)	1	100.0%	1	100.0%	0	0.0%	0	0.0%	0	0.0%	0	0.0%	0	0.0%	0	0.0%	0	0.0%
ROMA ISD (214903)	0	0.0%	0	0.0%	0	0.0%	0	0.0%	0	0.0%	0	0.0%	0	0.0%	0	0.0%	0	0.0%
SCHERTZ-CIBOLO-U CITY ISD																		
(094902)	0	0.0%	0	0.0%	0	0.0%	0	0.0%	0	0.0%	0	0.0%	0	0.0%	0	0.0%	0	0.0%
SINTON ISD (205906)	1	100.0%	1	100.0%	0	0.0%	0	0.0%	0	0.0%	0	0.0%	0	0.0%	0	0.0%	0	0.0%
STOCKDALE ISD (247906)	0	0.0%	0	0.0%	0	0.0%	0	0.0%	0	0.0%	0	0.0%	0	0.0%	0	0.0%	0	0.0%
UNITED ISD (240903)	8	100.0%	7	87.5%	1	12.5%	1	100.0%	0	0.0%	1	100.0%	0	0.0%	1	100.0%	0	0.0%
UVALDE CISD (232903)	0	0.0%	0	0.0%	0	0.0%	0	0.0%	0	0.0%	0	0.0%	0	0.0%	0	0.0%	0	0.0%
Senatorial District Totals	28	100.0%	20	71.4%	8	28.6%	8	100.0%	6	75.0%	2	25.0%	0	0.0%	8	100.0%	0	0.0%
State Totals	450	100.0%	260	57.8%	190	42.2%	168	88.4%	112	66.7%	56	33.3%	22	11.6%	163	97.0%	5	3.0%

		(2)(a)		(2)(b)				(3)(a)		(3)(b)		(3)(c)				(3)(e)		(3)(f)
	Requests fro	m Parents	Mediation	Sessions		(2)(c)	Tota	al Hearing	Resolve	d Without	Heari	ngs Fully		(3)(d)	Hearing	js Held in	Hearin	gs Held in
	c	or Districts		Held	Agreeme	nts Signed		Requests		Hearing	Ad	udicated	Adverse [	Decisions		Timeline	Extende	d Timeline
CARRIZO SPRINGS CISD (064903)	0	0.0%	0	0.0%	0	0.0%	0	0.0%	0	0.0%	0	0.0%	0	0.0%	0	0.0%	0	0.0%
CRYSTAL CITY ISD (254901)	0	0.0%	0	0.0%	0	0.0%	0	0.0%	0	0.0%	0	0.0%	0	0.0%	0	0.0%	0	0.0%
DEVINE ISD (163901)	0	0.0%	0	0.0%	0	0.0%	2	100.0%	2	100.0%	0	0.0%	0	0.0%	0	0.0%	0	0.0%
EAST CENTRAL ISD (015911)	0	0.0%	0	0.0%	0	0.0%	1	100.0%	1	100.0%	0	0.0%	0	0.0%	0	0.0%	0	0.0%
INGLESIDE ISD (205903)	0	0.0%	0	0.0%	0	0.0%	0	0.0%	0	0.0%	0	0.0%	0	0.0%	0	0.0%	0	0.0%
JUDSON ISD (015916)	5	100.0%	5	100.0%	5	100.0%	9	100.0%	9	100.0%	0	0.0%	0	0.0%	0	0.0%	0	0.0%
LA PRYOR ISD (254902)	1	100.0%	1	100.0%	1	100.0%	0	0.0%	0	0.0%	0	0.0%	0	0.0%	0	0.0%	0	0.0%
LYTLE ISD (007904)	0	0.0%	0	0.0%	0	0.0%	0	0.0%	0	0.0%	0	0.0%	0	0.0%	0	0.0%	0	0.0%
MCMULLEN COUNTY ISD (162904)	0	0.0%	0	0.0%	0	0.0%	3	100.0%	1	33.3%	2	66.7%	1	50.0%	0	0.0%	2	100.0%
NORTH EAST ISD (015910)	2	100.0%	1	50.0%	1	100.0%	6	100.0%	5	83.3%	1	16.7%	0	0.0%	0	0.0%	1	100.0%
PLEASANTON ISD (007905)	0	0.0%	0	0.0%	0	0.0%	0	0.0%	0	0.0%	0	0.0%	0	0.0%	0	0.0%	0	0.0%
POTEET ISD (007906)	1	100.0%	0	0.0%	0	0.0%	0	0.0%	0	0.0%	0	0.0%	0	0.0%	0	0.0%	0	0.0%
PREMONT ISD (125905)	0	0.0%	0	0.0%	0	0.0%	1	100.0%	1	100.0%	0	0.0%	0	0.0%	0	0.0%	0	0.0%
RANDOLPH FIELD ISD (015906)	0	0.0%	0	0.0%	0	0.0%	0	0.0%	0	0.0%	0	0.0%	0	0.0%	0	0.0%	0	0.0%
ROMA ISD (214903)	0	0.0%	0	0.0%	0	0.0%	1	100.0%	1	100.0%	0	0.0%	0	0.0%	0	0.0%	0	0.0%
SCHERTZ-CIBOLO-U CITY ISD																		
(094902)	0	0.0%	0	0.0%	0	0.0%	2	100.0%	2	100.0%	0	0.0%	0	0.0%	0	0.0%	0	0.0%
SINTON ISD (205906)	2	100.0%	1	50.0%	1	100.0%	4	100.0%	4	100.0%	0	0.0%	0	0.0%	0	0.0%	0	0.0%
STOCKDALE ISD (247906)	3	100.0%	3	100.0%	2	66.7%	9	100.0%	9	100.0%	0	0.0%	0	0.0%	0	0.0%	0	0.0%
UNITED ISD (240903)	1	100.0%	1	100.0%	1	100.0%	2	100.0%	2	100.0%	0	0.0%	0	0.0%	0	0.0%	0	0.0%
UVALDE CISD (232903)	0	0.0%	0	0.0%	0	0.0%	1	100.0%	0	0.0%	1	100.0%	0	0.0%	0	0.0%	1	100.0%
Senatorial District Totals	15	100.0%	12	80.0%	11	91.7%	41	100.0%	37	90.2%	4	9.8%	1	25.0%	0	0.0%	4	100.0%
State Totals	238	100.0%	145	60.9%	107	73.8%	329	100.0%	267	81.2%	62	18.8%	16	25.8%	5	8.1%	56	90.3%
Number of LEAs emitted due to no state						-	、 _											

Number of LEAs omitted due to no state-

#### Senate District: 22

		(1)(a)	C	(1)(b) omplaints		(1)(c)	C	(1)(d) omplaints	Co	(1)(e) omplaints		(1)(f)		(1)(g)	Inve	(1)(h) stigations	Inves	(1)(i) tigations
	Number of C		Dis	missed or	Compla	ints Eligible R	esolved	l Through S	ubstanti	ated (inc.	Compl	aints Not	Investig	gations in	Con	pleted in	Com	pleted in
LEA		Filed	v	Vithdrawn	to	Investigate	Inv	estigation		Partial)	Subs	stantiated	A	Abeyance		Timeline	Extended	Timeline
BRUCEVILLE-EDDY ISD (161919)	0	0.0%	0	0.0%	0	0.0%	0	0.0%	0	0.0%	0	0.0%	0	0.0%	0	0.0%	0	0.0%
BURLESON ISD (126902)	1	100.0%	1	100.0%	0	0.0%	0	0.0%	0	0.0%	0	0.0%	0	0.0%	0	0.0%	0	0.0%
CHINA SPRING ISD (161920)	0	0.0%	0	0.0%	0	0.0%	0	0.0%	0	0.0%	0	0.0%	0	0.0%	0	0.0%	0	0.0%
CONNALLY ISD (161921)	0	0.0%	0	0.0%	0	0.0%	0	0.0%	0	0.0%	0	0.0%	0	0.0%	0	0.0%	0	0.0%
COPPERAS COVE ISD (050910)	1	100.0%	0	0.0%	1	100.0%	1	100.0%	1	100.0%	0	0.0%	0	0.0%	1	100.0%	0	0.0%
CORSICANA ISD (175903)	3	100.0%	1	33.3%	2	66.7%	2	100.0%	1	50.0%	1	50.0%	0	0.0%	2	100.0%	0	0.0%
CRANFILLS GAP ISD (018908)	2	100.0%	1	50.0%	1	50.0%	1	100.0%	0	0.0%	1	100.0%	0	0.0%	1	100.0%	0	0.0%
ENNIS ISD (070903)	0	0.0%	0	0.0%	0	0.0%	0	0.0%	0	0.0%	0	0.0%	0	0.0%	0	0.0%	0	0.0%
GATESVILLE ISD (050902)	2	100.0%	1	50.0%	1	50.0%	1	100.0%	0	0.0%	1	100.0%	0	0.0%	1	100.0%	0	0.0%
GRANBURY ISD (111901)	1	100.0%	0	0.0%	1	100.0%	1	100.0%	1	100.0%	0	0.0%	0	0.0%	1	100.0%	0	0.0%
HALLSBURG ISD (161924)	0	0.0%	0	0.0%	0	0.0%	0	0.0%	0	0.0%	0	0.0%	0	0.0%	0	0.0%	0	0.0%
JOSHUA ISD (126905)	2	100.0%	1	50.0%	1	50.0%	1	100.0%	1	100.0%	0	0.0%	0	0.0%	1	100.0%	0	0.0%
KILLEEN ISD (014906)	7	100.0%	5	71.4%	2	28.6%	2	100.0%	1	50.0%	1	50.0%	0	0.0%	2	100.0%	0	0.0%
LA VEGA ISD (161906)	1	100.0%	1	100.0%	0	0.0%	0	0.0%	0	0.0%	0	0.0%	0	0.0%	0	0.0%	0	0.0%
MANSFIELD ISD (220908)	3	100.0%	2	66.7%	1	33.3%	1	100.0%	0	0.0%	1	100.0%	0	0.0%	1	100.0%	0	0.0%
MIDWAY ISD (161903)	0	0.0%	0	0.0%	0	0.0%	0	0.0%	0	0.0%	0	0.0%	0	0.0%	0	0.0%	0	0.0%
RED OAK ISD (070911)	1	100.0%	1	100.0%	0	0.0%	0	0.0%	0	0.0%	0	0.0%	0	0.0%	0	0.0%	0	0.0%
ROSEBUD-LOTT ISD (073905)	0	0.0%	0	0.0%	0	0.0%	0	0.0%	0	0.0%	0	0.0%	0	0.0%	0	0.0%	0	0.0%
TROY ISD (014910)	0	0.0%	0	0.0%	0	0.0%	0	0.0%	0	0.0%	0	0.0%	0	0.0%	0	0.0%	0	0.0%
WACO ISD (161914)	3	100.0%	1	33.3%	2	66.7%	2	100.0%	1	50.0%	1	50.0%	0	0.0%	2	100.0%	0	0.0%
WAXAHACHIE ISD (070912)	2	100.0%	1	50.0%	1	50.0%	1	100.0%	1	100.0%	0	0.0%	0	0.0%	1	100.0%	0	0.0%
WEST ISD (161916)	1	100.0%	0	0.0%	1	100.0%	1	100.0%	1	100.0%	0	0.0%	0	0.0%	1	100.0%	0	0.0%
Senatorial District Totals	30	100.0%	16	53.3%	14	46.7%	14	100.0%	8	57.1%	6	42.9%	0	0.0%	14	100.0%	0	0.0%
State Totals	450	100.0%	260	57.8%	190	42.2%	168	88.4%	112	66.7%	56	33.3%	22	11.6%	163	97.0%	5	3.0%

Number of LEAs omitted due to no state-

level dispute activity: 73 Data Source: CDRMS 8.7.08

		(=)())		(-) (1 )				(=)())		(-) (1 )						(=)())		(2) (2)
	_	(2)(a)		(2)(b)		(2) ( )		(3)(a)		(3)(b)		(3)(c)		(=) ( P		(3)(e)		(3)(f)
	Requests fro		Mediation			(2)(c)		al Hearing	Resolve			ngs Fully		(3)(d)	-	s Held in		gs Held in
	c	or Districts		Held	Agreeme	ents Signed		Requests		Hearing	Adj	udicated				Timeline		d Timeline
BRUCEVILLE-EDDY ISD (161919)	1	100.0%	1	100.0%	1	100.0%	0	0.0%	0	0.0%	0	0.0%	0	0.0%	0	0.0%	0	0.0%
BURLESON ISD (126902)	1	100.0%	0	0.0%	0	0.0%	1	100.0%	1	100.0%	0	0.0%	0	0.0%	0	0.0%	0	0.0%
CHINA SPRING ISD (161920)	2	100.0%	1	50.0%	1	100.0%	5	100.0%	3	60.0%	2	40.0%	0	0.0%	0	0.0%	2	100.0%
CONNALLY ISD (161921)	1	100.0%	0	0.0%	0	0.0%	1	100.0%	1	100.0%	0	0.0%	0	0.0%	0	0.0%	0	0.0%
COPPERAS COVE ISD (050910)	0	0.0%	0	0.0%	0	0.0%	0	0.0%	0	0.0%	0	0.0%	0	0.0%	0	0.0%	0	0.0%
CORSICANA ISD (175903)	0	0.0%	0	0.0%	0	0.0%	0	0.0%	0	0.0%	0	0.0%	0	0.0%	0	0.0%	0	0.0%
CRANFILLS GAP ISD (018908)	0	0.0%	0	0.0%	0	0.0%	0	0.0%	0	0.0%	0	0.0%	0	0.0%	0	0.0%	0	0.0%
ENNIS ISD (070903)	1	100.0%	0	0.0%	0	0.0%	0	0.0%	0	0.0%	0	0.0%	0	0.0%	0	0.0%	0	0.0%
GATESVILLE ISD (050902)	0	0.0%	0	0.0%	0	0.0%	2	100.0%	2	100.0%	0	0.0%	0	0.0%	0	0.0%	0	0.0%
GRANBURY ISD (111901)	0	0.0%	0	0.0%	0	0.0%	0	0.0%	0	0.0%	0	0.0%	0	0.0%	0	0.0%	0	0.0%
HALLSBURG ISD (161924)	0	0.0%	0	0.0%	0	0.0%	0	0.0%	0	0.0%	0	0.0%	0	0.0%	0	0.0%	0	0.0%
JOSHUA ISD (126905)	0	0.0%	0	0.0%	0	0.0%	0	0.0%	0	0.0%	0	0.0%	0	0.0%	0	0.0%	0	0.0%
KILLEEN ISD (014906)	2	100.0%	0	0.0%	0	0.0%	2	100.0%	2	100.0%	0	0.0%	0	0.0%	0	0.0%	0	0.0%
LA VEGA ISD (161906)	0	0.0%	0	0.0%	0	0.0%	0	0.0%	0	0.0%	0	0.0%	0	0.0%	0	0.0%	0	0.0%
MANSFIELD ISD (220908)	0	0.0%	0	0.0%	0	0.0%	2	100.0%	1	50.0%	1	50.0%	0	0.0%	0	0.0%	1	100.0%
MIDWAY ISD (161903)	0	0.0%	0	0.0%	0	0.0%	1	100.0%	1	100.0%	0	0.0%	0	0.0%	0	0.0%	0	0.0%
RED OAK ISD (070911)	0	0.0%	0	0.0%	0	0.0%	0	0.0%	0	0.0%	0	0.0%	0	0.0%	0	0.0%	0	0.0%
ROSEBUD-LOTT ISD (073905)	0	0.0%	0	0.0%	0	0.0%	1	100.0%	1	100.0%	0	0.0%	0	0.0%	0	0.0%	0	0.0%
TROY ISD (014910)	1	100.0%	0	0.0%	0	0.0%	0	0.0%	0	0.0%	0	0.0%	0	0.0%	0	0.0%	0	0.0%
WACO ISD (161914)	1	100.0%	1	100.0%	0	0.0%	0	0.0%	0	0.0%	0	0.0%	0	0.0%	0	0.0%	0	0.0%
WAXAHACHIE ISD (070912)	0	0.0%	0	0.0%	0	0.0%	0	0.0%	0	0.0%	0	0.0%	0	0.0%	0	0.0%	0	0.0%
WEST ISD (161916)	0	0.0%	0	0.0%	0	0.0%	0	0.0%	0	0.0%	0	0.0%	0	0.0%	0	0.0%	0	0.0%
Senatorial District Totals	10	100.0%	3	30.0%	2	66.7%	15	100.0%	12	80.0%	3	20.0%	0	0.0%	0	0.0%	3	100.0%
State Totals	238	100.0%	145	60.9%	107	73.8%	329	100.0%	267	81.2%	62	18.8%	16	25.8%	5	8.1%	56	90.3%

Number of LEAs omitted due to no statelevel dispute activity: 73 Data Source: CDRMS 8.7.08

#### Senate District: 23

	Number of C	(1)(a) complaints		(1)(b) omplaints missed or	Complair	(1)(c) nts Eligible Re		(1)(d) omplaints d Through S		(1)(e) omplaints ated (inc.	Compla	(1)(f) aints Not	Investig	(1)(g) pations in		(1)(h) stigations npleted in		(1)(i) stigations pleted in
LEA		Filed	V	Vithdrawn	to	Investigate	Inv	estigation		Partial)	Subst	antiated	4	Abeyance		Timeline	Extended	Timeline
CEDAR HILL ISD (057904)	1	100.0%	1	100.0%	0	0.0%	0	0.0%	0	0.0%	0	0.0%	0	0.0%	0	0.0%	0	0.0%
DALLAS ISD (057905)	10	100.0%	6	60.0%	4	40.0%	4	100.0%	4	100.0%	0	0.0%	0	0.0%	4	100.0%	0	0.0%
DESOTO ISD (057906)	2	100.0%	1	50.0%	1	50.0%	1	100.0%	1	100.0%	0	0.0%	0	0.0%	1	100.0%	0	0.0%
DUNCANVILLE ISD (057907)	3	100.0%	3	100.0%	0	0.0%	0	0.0%	0	0.0%	0	0.0%	0	0.0%	0	0.0%	0	0.0%
GRAND PRAIRIE ISD (057910)	0	0.0%	0	0.0%	0	0.0%	0	0.0%	0	0.0%	0	0.0%	0	0.0%	0	0.0%	0	0.0%
LANCASTER ISD (057913)	1	100.0%	0	0.0%	1	100.0%	1	100.0%	1	100.0%	0	0.0%	0	0.0%	1	100.0%	0	0.0%
WAXAHACHIE FAITH FAMILY																		
ACADEMY (070801)	1	100.0%	0	0.0%	1	100.0%	1	100.0%	1	100.0%	0	0.0%	0	0.0%	1	100.0%	0	0.0%
Senatorial District Totals	18	100.0%	11	61.1%	7	38.9%	7	100.0%	7	100.0%	0	0.0%	0	0.0%	7	100.0%	0	0.0%
State Totals	450	100.0%	260	57.8%	190	42.2%	168	88.4%	112	66.7%	56	33.3%	22	11.6%	163	97.0%	5	3.0%

	(2)(a)		(2)(b)				(3)(a)		(3)(b)		(3)(c)		(3)			3)(e) (3)		
	Requests from Parents Me		Mediation Sessions		(2)(c)		Total Hearing		Resolved Without		Hearings Fully		(3)(d)		Hearings Held in		in Hearings Held i	
	or Districts		icts		Agreements Signed			Requests		Hearing		udicated A	Adverse Decisions		Timeline		Extended Timelin	
CEDAR HILL ISD (057904)	0	0.0%	0	0.0%	0	0.0%	0	0.0%	0	0.0%	0	0.0%	0	0.0%	0	0.0%	0	0.0%
DALLAS ISD (057905)	5	100.0%	3	60.0%	3	100.0%	5	100.0%	3	60.0%	2	40.0%	1	50.0%	0	0.0%	2	100.0%
DESOTO ISD (057906)	0	0.0%	0	0.0%	0	0.0%	1	100.0%	1	100.0%	0	0.0%	0	0.0%	0	0.0%	0	0.0%
DUNCANVILLE ISD (057907)	0	0.0%	0	0.0%	0	0.0%	0	0.0%	0	0.0%	0	0.0%	0	0.0%	0	0.0%	0	0.0%
GRAND PRAIRIE ISD (057910)	0	0.0%	0	0.0%	0	0.0%	1	100.0%	1	100.0%	0	0.0%	0	0.0%	0	0.0%	0	0.0%
LANCASTER ISD (057913)	1	100.0%	0	0.0%	0	0.0%	2	100.0%	2	100.0%	0	0.0%	0	0.0%	0	0.0%	0	0.0%
WAXAHACHIE FAITH FAMILY																		
ACADEMY (070801)	0	0.0%	0	0.0%	0	0.0%	0	0.0%	0	0.0%	0	0.0%	0	0.0%	0	0.0%	0	0.0%
Senatorial District Totals	6	100.0%	3	50.0%	3	100.0%	9	100.0%	7	77.8%	2	22.2%	1	50.0%	0	0.0%	2	100.0%
State Totals	238	100.0%	145	60.9%	107	73.8%	329	100.0%	267	81.2%	62	18.8%	16	25.8%	5	8.1%	56	90.3%

Number of LEAs omitted due to no statelevel dispute activity: 23 Data Source: CDRMS 8.7.08

### Senate District: 26

	(1)(b) (1)(a) Complaints Number of Complaints Dismissed or			(1)(d) (1)(e) (1)(c) Complaints Complaints Complaints Eligible Resolved Through Substantiated (inc.						Compl	(1)(f) aints Not	Investig	(1)(g) ations in	(1)(h) Investigations Completed in			(1)(i) tigations pleted in	
LEA		Filed	V	Withdrawn		to Investigate		Investigation		Partial)		tantiated	Abeyance		Timeline		Extended Timeline	
BEXAR COUNTY ACADEMY (015809)	4	100.0%	1	25.0%	3	75.0%	3	100.0%	3	100.0%	0	0.0%	0	0.0%	3	100.0%	0	0.0%
NORTH EAST ISD (015910)	6	100.0%	4	66.7%	2	33.3%	2	100.0%	2	100.0%	0	0.0%	0	0.0%	2	100.0%	0	0.0%
NORTHSIDE ISD (015915)	11	100.0%	7	63.6%	4	36.4%	4	100.0%	3	75.0%	1	25.0%	0	0.0%	4	100.0%	0	0.0%
SAN ANTONIO ISD (015907)	4	100.0%	3	75.0%	1	25.0%	1	100.0%	0	0.0%	1	100.0%	0	0.0%	1	100.0%	0	0.0%
SOUTHWEST ISD (015912)	1	100.0%	1	100.0%	0	0.0%	0	0.0%	0	0.0%	0	0.0%	0	0.0%	0	0.0%	0	0.0%
Senatorial District Totals	26	100.0%	16	61.5%	10	38.5%	10	100.0%	8	80.0%	2	20.0%	0	0.0%	10	100.0%	0	0.0%
State Totals	450	100.0%	260	57.8%	190	42.2%	168	88.4%	112	66.7%	56	33.3%	22	11.6%	163	97.0%	5	3.0%

	Requests fro	(2)(a) (2)(b) juests from Parents Mediation Sessions				(3)(a) Total Hearing		(3)(b) Resolved Without		(3)(c) Hearings Fully		(3)(d)		(3)(e) Hearings Held in				
		or Districts		Held	Agreements Signed		Requests		Hearing		Adjudicated Adverse Decisions		Decisions	Timeline		Extended Timeline		
BEXAR COUNTY ACADEMY (015809)	0	0.0%	0	0.0%	0	0.0%	0	0.0%	0	0.0%	0	0.0%	0	0.0%	0	0.0%	0	0.0%
NORTH EAST ISD (015910)	2	100.0%	1	50.0%	1	100.0%	6	100.0%	5	83.3%	1	16.7%	0	0.0%	0	0.0%	1	100.0%
NORTHSIDE ISD (015915)	5	100.0%	4	80.0%	3	75.0%	6	100.0%	5	83.3%	1	16.7%	0	0.0%	0	0.0%	1	100.0%
SAN ANTONIO ISD (015907)	0	0.0%	0	0.0%	0	0.0%	2	100.0%	2	100.0%	0	0.0%	0	0.0%	0	0.0%	0	0.0%
SOUTHWEST ISD (015912)	0	0.0%	0	0.0%	0	0.0%	0	0.0%	0	0.0%	0	0.0%	0	0.0%	0	0.0%	0	0.0%
Senatorial District Totals	7	100.0%	5	71.4%	4	80.0%	14	100.0%	12	85.7%	2	14.3%	0	0.0%	0	0.0%	2	100.0%
State Totals	238	100.0%	145	60.9%	107	73.8%	329	100.0%	267	81.2%	62	18.8%	16	25.8%	5	8.1%	56	90.3%

Number of LEAs omitted due to no state-

level dispute activity: 16 Data Source: CDRMS 8.7.08